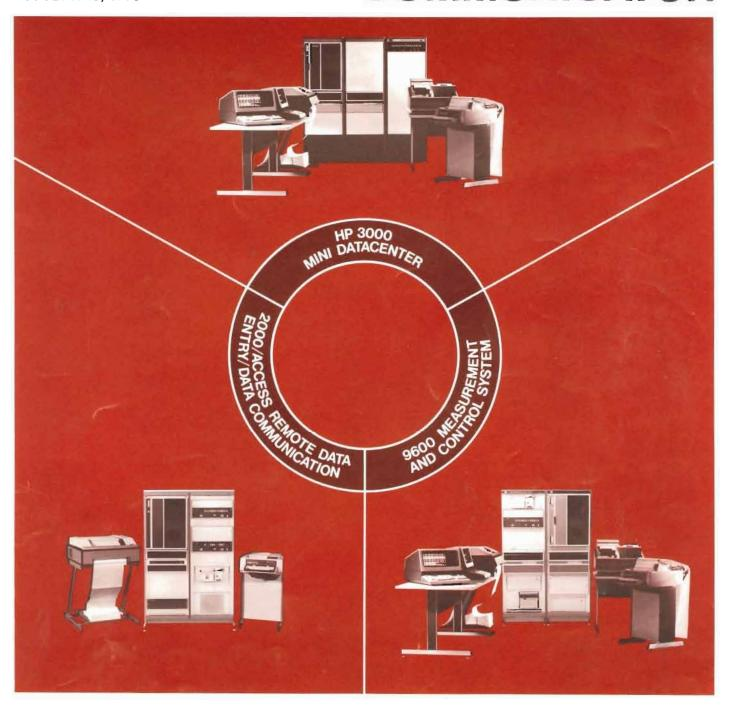


ISSUE 3 OCTOBER 15, 1975

computer systems COMMUNICATOR



editor's note

Effective August 1, 1975 Hewlett-Packard Company's Computer Systems Group established two new divisions as the result of recent growth and successful expansion of its product line.

The newly established divisions are the General Systems Division, responsible for HP 3000 systems and HP 2000 Access systems with emphasis on business and educational applications, and the Terminal Products Division, responsible for HP 2640 microprocessor-equipped CRT terminals and subsequent terminal products. The Data Systems Division continues as the largest of HP's computer operations with responsibility for HP 21MX minicomputers, 9600 systems, discs and related products for the industrial and OEM markets.

Paul C. Ely, Jr., general manager, said "The success of the HP 3000 mini data center system and the new HP 2640 CRT terminal has greatly increased our opportunities. The new organization will enable us to concentrate more management attention to these products as well as to our more traditional industrial, scientific and OEM areas."

The Computer Systems Communicator continues as a "group" publication, devoted to keeping all of our computer products customers up-to-date on currently available software and documentation, programming tips, training schedules and ordering information for their particular application.

The **Communicator** is again divided into three separate sections for easy reference. The first section contains information relative to HP 2000 Computer series, the second section is devoted to HP 9600/9700 systems, and the final section relates to HP 3000 Computer products.

This is the last of the three Preview Issues of the **Communicator**. Subsequent issues will be delivered only to customers who have purchased a subscription or who have ordered a free subscription under the provisions of their Software Service Contract. See Subscription Information on page 143 for details.

We hope you have found this information useful and will elect to continue receiving the **Communicator**. Let us know the kinds of articles you would like to see in upcoming issues . . your comments and suggestions are welcome. Address correspondence to:

Editor Computer Systems Communicator HP General Systems Division Product Support 11000 Wolfe Road Cupertino, California 95014



contents

ABOUT THE HP 2000

Software Tips

Software Tips	
Using Image/2000	104
2000 Access Utility Routines	104
RJE on HP 2000 Access	105
TCS Caution	106
Bulletins	
Learning Timeshare Basic	106
Enhanced Image/2000 Reference Manual	106
Software Updates	107
TCS/B Update	107
Documentation	107
Training Schedule	109
ABOUT THE HP 9600/9700 Software Tips	
"3 Programs from the Contributed Library"	110
Converting a System Disc to a Peripheral Disc	110
Bulletins	110
Power Fail/Auto Restart for RTE-B	112
New RTE Pocket Guide	112
Software Updates	113
	121
Documentation	
Training Schedule	123
FEATURE ARTICLE	
The HP Contributed Software Center	125
ABOUT THE HP 3000	
Software Tips	
Tip on Using the HP 3000 Text Editor	128
Retrieving Editor Work Files after a	100
System Crash	128
Logical Variables in BASIC/3000	129 129
Spooling and Job Management Notes Bulletins	129
HP 3000 Software Pocket Guide	132
Software Updates	102
MPE 32000C.00.08	132
HP 32213 COBOL-A, HP 32213 COBOL-B	
HP 32215A IMAGE/3000	139
HP 32211C Compiler Library	139
HP 32104A RPG/3000	139
HP 32102A FORTRAN/3000	139
HP 32216A QUERY/3000	140
HP 32226A Cross Loader	140
Documentation	141
Training Schedule	142
Subscription Information	143

HP Computer Museum www.hpmuseum.net

For research and education purposes only.

HEWLETT-PACKARD COMPUTER SYSTEMS COMMUNICATOR ORDER FORM

Please Print:			
Name	Computer	Title	
Company			
Street			
City	State	Zip Code	
Country			
,	_		
MAIL ORDER SUBSCRIPTIONS	_	SOFTWARE SERVICE CONTRACT SUBSCRI	PTIONS
BASE SUBSCRIPTION	\$ 48	BASE SUBSCRIPTION (NO ADDITIONAL CH	IARGE) <u>NAC</u>
ADDITIONAL SUBSCRIPTION(S)		ADDITIONAL SUBSCRIPTION(S)	\$
TOTAL AMOUNT ENCLOSED	s 4-8 No.	TOTAL AMOUNT YOU WILL BE BILLED	\$
TOTAL AMOUNT ENGLOSED		TOTAL AMOUNT TOO WILL BE BILLED	<u> </u>
	FOR HP U	SE ONLY	
SUPPORT OFFICE NUMBER		ORDER DATE	
APPROVED BY			
SERVICE CONTRACT NUMBER			
CUSTOMER'S HP OPERATING SYSTEM _			
			Printed 10 /75

TABLE OF PRORATED \$ AMOUNT DUE PER ADDITIONAL SUBSCRIPTION

(Use only for ordering ADDITIONAL SUBSCRIPTION(S) against an existing Software Service Contract)

Months Remaining in Service Contract												
	1	2	3	4	5	6	7	8	9	10	11	12
Cost of Each ADDITIONAL SUBSCRIPTION	1.00	2.00	3.00	4.00	5.00	6.00	7.00	8.00	9.00	10.00	11.00	12.00

INSTRUCTIONS FOR ORDERING COMMUNICATOR

All Hewlett-Packard customers with Software Service Contracts are entitled to one BASE SUBSCRIPTION (1 copy per issue) at no additional charge. These customers may also buy ADDITIONAL SUBSCRIPTIONS whose purchase price is to be prorated against the remaining life of their Software Service Contract.

Customers who do not have Software Service Contracts may purchase Mail-Order Subscriptions through HP's Direct Mail Order System.

A. MAIL-ORDER SUBSCRIPTION(S)

- Complete name and address portion of ORDER FORM.
- 2. Compute amount due:
 - a) Annual Base Subscription (8 issues) \$_48.00
 - b) ____ Additional Subscriptions* @ \$12.00 ea.

\$ ____

c) Total Order Amount (a + b)

S____

- d) Transfer number of ADDITIONAL SUBSCRIP-TIONS and all dollar amounts to ORDER FORM.
- 3. Mail check or bank draft with ORDER FORM to:

HEWLETT-PACKARD CO.
MAIL ORDER DEPARTMENT
P.O. DRAWER #20
MOUNTAIN VIEW, CA. 94043
U.S.A.

B. SOFTWARE SERVICE CONTRACT SUBSCRIPTION(S)

- Complete name and address portion of ORDER FORM.
- 2. Compute amount due: (BASE SUBSCRIPTION is at no additional charge.)
 - a) Annual Base Subscription (8 issues) \$ 0.00

٦١	Additional	Cubcori	ntiona*
၁)	 Additional	Subscri	hrions -

\$ ____

Prorate the dollar amount to make the ADDITION-AL SUBSCRIPTIONS EXPIRE WITH YOUR Software Service Contract. (SEE TABLE)

c) Total Order Amount (a + b)

\$ ____

- d) Transfer number of ADDITIONAL SUBSCRIP-TIONS and all dollar amounts to ORDER FORM.
- Forward ORDER FORM to your local HP Customer Engineering Representative. Your order will be approved and forwarded to the appropriate department. You will be billed for any ADDI-TIONAL SUBSCRIPTIONS by your local HP office.

C. SPECIAL INSTRUCTIONS FOR INTERNATIONAL CUSTOMERS

- International customers who do not have Software Service Contracts are encouraged to use HP's Direct Mail Order System by remitting a bank draft in U.S. dollars according to the ordering procedures outlined in Instruction A above. Optionally, international customers may purchase the **Communicator** through their local HP Sales and Service Office. The customer should contact his HP Office for the subscription prices in the currency of his country, then complete the Order Form and forward it together with payment to his local HP Customer Engineering Department.
- International customers with Software Service Contracts should follow the ordering procedure outlined in Instruction B above. If the customer wishes to purchase ADDITIONAL SUBSCRIPTIONS, he should contact the local HP Office for the subscription price in the currency of his country, then submit the ORDER FORM. The customer will be billed for ADDITIONAL SUBSCRIPTIONS by his local HP Office.

^{*}All ADDITIONAL SUBSCRIPTIONS will be sent to the same address as the BASE SUBSCRIPTION.

software tips

USING IMAGE/2000

QUERY

When using the UPDATE A command to add entries to a data set, be alert to the following special characters:

!, (,), :, <, >, [, / ,] , ↑, ←

If a data item value contains one of these characters, the value must be enclosed in quotes when entered. If it is not, QUERY enters only the special character into the data item space.

DATA BASE MANAGEMENT SYSTEM (DBMS)

The following information should be added under paragraph 8-4 of the IMAGE/2000 Reference Manual (24376-90001):

To load a user-written FORTRAN or Assembly program which makes calls to DBMS, enter the following through the terminal:

Name, DBMSL, DBHL, DBLIB, SAMPL,/E

Where:

Name = User Program

DBMSL = Data Base Management Routine

DBHL = Data Base Management Hashing Routines
DBLIB = Data Base Management Library Routine
SAMPL = Decimal String Arithmetic Routines

Marilyn Branthwaite HP Cupertino To use DATTIM, simply perform a GOSUB 9100 whenever you want the current date and time printed out. The date and time will be returned in the string Z0\$. The calling program can then print and/or save Z0\$ as it chooses.

Anna Holland

DATTIM

```
9188 REM SUBROUTINE 9100, PRINTS DATE AND TIME
9181 REM VERS J, 10 JULY 75--RETURNS DATE IN Z05
9182 DIM ZSC15),ZC12),Z08C35)
9183 Z0+TIM(8)
9184 Z1+TIM(1)
9185 Z2+TIM(2)
9186 Z2+TIM(2)
9187 IZ Z0+TIM(8)
9187 IZ Z0+TIM(8)
9188 RESTORE 9126
9189 MAT READ ZC12]
9119 Z4+(Z1) = 12
9110 Z1+Z1-12*(Z1)=0
9111 Z1+Z1-12*(Z1)=0
9112 Z0+Z1+Z1*(Z0)=0
9113 COMVERT Z1 TO Z05
9114 Z05(LEN(205)+1]=""
9115 IF Z0 >= 10 TMEN 917
9116 Z05(LEN(205)+1]=""
9117 COMVERT Z0 TO Z05(LEN(Z05)+1)
9118 GOSUB 9153
9119 RESTORE 9127
9120 FOR Z0=1 TO Z4+1
9121 READ Z5
9122 NEXT Z0
9123 Z05(LEN(Z05)+1)=Z5
9124 GOSUB 9153
9125 Z5=(Z3-73)+365+Z2+INT((Z3-73)/A)
9126 DATA "A.H.","P.H."
9127 DATA "A.H.","P.H."
9128 DATA "A.H.","P.H."
9129 DATA "JULY","ABGUST", "SEPTEMBER","OCTOBER", "MOVEMBER", "DECEMBER"
9130 DATA "STIDAR", "SATURDAY", "WEINESDAY", "THURSDAY", "THURSDAY", "131 DATA "FRIDAY", "SATURDAY", "WEINESDAY", "THURSDAY", "B131 DATA "FRIDAY", "SATURDAY", "WEINESDAY", "THURSDAY", "THURSDAY", "131 DATA "FRIDAY", "SATURDAY", "WEINESDAY", "THURSDAY", "DIA "RIDAY", "SATURDAY", "WEINESDAY", "THURSDAY", "THURSDAY", "DIA "RIDAY", "SATURDAY", "DIA "RIDAY", "DIA "RIDAY", "SATURDAY", "WEINESDAY", "THURSDAY", "THURSDAY", "DIA "RIDAY", "SATURDAY", "DIA "RIDAY", "DIA "RIDAY", "SATURDAY", "DIA "RIDAY", "DIA "RIDAY"
```

2000 ACCESS UTILITY ROUTINES

Two utility routines named DTTIM and SCAN have been put to good use in the development of HP 2000 Access programs. Although these are not HP supported programs, descriptions and listings are included for your interest and possible use.

The DATTIM Program (A Subroutine to Print Date and Time)

DATTIM is a subroutine, occupying lines 9100 through 9154. To incorporate DATTIM into your program, simply Append it to your program. You will need an END statement somewhere past 9154 before your program will be runnable.

The SCAN Program (A keyword search)

This simple program performs a keyword search for any number of keywords in a program, and prints out all lines found that contain any of the indicated keywords.

Suppose you want to determine whether a particular variable Q\$ is used in a program. Simply provide the keyword "Q\$" to SCAN, and it will find all lines (if any) in your program that contain that keyword.

To use SCAN, first create an ASCII disc file, GET the program that you wish to scan and LIST it to that file. Then run or execute SCAN, give the name of the ASCII file, and reply to the KEYWORD? prompts. A null reply to KEYWORD? indicates that you have no more keywords to specify, and the actual scan follows. All lines containing the

keyword(s) you indicated will be printed out and at the end, the message

END OF SCAN: nnn LINES FOUND.

is printed and the program halts.

Example:

GET-IDSF LIST*OUT=NEW* EXE-SCAN SCAN

FILENAME? NEW

KEYWORD? Q\$ KEYWORD? Z\$ KEYWORD?

PROGRAM NAME IS IDSF Z\$=A\$[A,A] 3015 3025 IF Z\$=Q\$[Z5,Z5] THEN 3045 3303 Z\$ = A\$[J2,J2]3304 IF ZS="%" THEN 3500 IF Z\$#"'THEN 3320 3305 IF Z\$="\$" THEN 3345 3325 3330 PRINT ZS; 3510 Z\$=A\$[J2,J2] IF Z\$=0\$[Z5,Z5] THEN 3555 352Ø Z\$=R\$[J-C1,J-C1]6725 6750 Z\$=R\$[J+G4,J+G4] 681Ø IF Z\$=D\$[K,K] THEN 6825 9115 ENTER CL. B3. Z\$ END OF SCAN; 13 LINE(S) FOUND.

DONE

```
IB DIM AS(255), BS(255), CS(255)
28 REM SCAN, VERSION 3, 25 APR 75
28 REM MODIFIED FORUSE IN E008
39 REM *
48 FILES *, *
5 ASSIGN "SCR", 2, BB, RR
60 IF NOT BE THEN 90
9 PRINT "CRANDT PROCEED WITHOUT EXCLUSIVE CONTROL OF SCR--SORRY"
80 STOP
9 PRINT "FILENAME? ";
100 LINPUT CS
110 IF LEW(CS)=0 THEN 480
120 ASSIGN CS, I, B8
130 IF B0<3 THEN 160
140 PRINT "CAND T FIND FILE."
150 GOTO 90
170 IF END #2 THEN 270
180 REM #2, I
190 PRINT "CAND T FIND FILE."
190 PRINT
200 PRINT "CAND T FIND 270
210 LINPUT BS
220 IF LEN(BS)=0 THEN 290
230 BS-UPS(BS)
240 PRINT 2/BS, END
250 PP+1
260 GOTO 280
270 PRINT "HE 'SCR' FILE IS FULL--CAN'T TAKE ANY MORE KEYWORDS."
280 IF P THEN 320
280 PRINT "MO KEYWORDS, HENCE NOTHING TO DO..."
310 STOP
320 PRINT CTL(I)
330 GOB
340 IF BND #1 THEN 460
350 LINPUT #1JAS
```

```
368 PRINT "PROGRAM NAME IS "AS"."
378 LIMPUT 9/15A3
368 READ #2,1
398 IF TYP(2)$2 THEM 378
408 READ #2)$2
418 IF FOS(A$, B$) THEM 438
428 GOTO 398
428 GOTO 378
448 GPQ-1
458 GOTO 376
468 PRINT "EMD OF SCAN; "Q"LINE(S) FOUND."
478 PRINT CTL(1)
```

RJE (Remote Job Entry) is a facility available on many computer systems, allowing them to be connected (usually over telephone lines) to other computers. The typical mode of operation is for several small systems ("satellites" or "workstations") to be connected to a large system (the "Host"). The workstations accept jobs from users, (usually in the form of card decks), and transmit the card images over the telephone line to the host system, where they are run. The resulting output, in the form of printout and/or punched cards, is transmitted by the Host back to the workstation to which it belongs, where it is actually printed and/or punched.

The HP 2000 Access system can act as a workstation to two types of Host systems, IBM or CDC. To IBM, the 2000 Access emulates a HASP multileaving workstation, and to CDC, it emulates a UT200 workstation.

As a HASP workstation, the 2000 Access can support up to 7 card readers, 7 line printers, and 7 punches (the maximum for a HASP workstation). As a UT200, the 2000 Access supports the standard configuration of one card reader and one printer.

Operating in the batch mode of RJE (card decks in, printout back), the 2000 Access can perform RJE duties simultaneously with its operations of timeshare BASIC. The RJE operations have a minimal effect on timeshare response time and throughput, since the RJE operations are given lower priority. (Obviously, though, if an RJE operation is using a card reader(s) and line printer(s), these devices will be unavailable to timeshare users).

The HP 2000 Access system offers another mode of operation that combines the formerly separate RJE and timeshare operations. Instead of going to real devices, the job streams to and from the Host system can be directed by the 2000 Access to BASIC programs. For example, a BASIC user may enter his IBM or CDC job from a timeshare terminal, store it on a 2000 Access disc file, edit it if necessary, and then submit it to the Host system using the 2000 Access RJE supervisor utility, TSP or a simple file copy routine (a 7 line BASIC program will do). From the Host system's point of view, the job stream appears as normal card reader input.

The print and punch output back from the Host system may be directed in a similar manner. Rather than going to a real printer, the job output may be directed to a BASIC program, where it may be listed to the terminal, stored on the 2000 Access disc, or on mag tape, or even serve as input data for the timeshare program!

The last feature of this integration of RJE and BASIC is the ability of a BASIC program to use the RJE console lines. Both HASP and UT200 workstations have an operator's console, where the operator can request the status of his jobs, control their execution, look at the overall activity of the Host system (to get an idea of how busy it is), and contact the Host system operator. On the 2000 Access, the operator's console serves this purpose along with its use as the timeshare system console. In addition, the console lines (one for inquiries and one for the resulting messages) are accessible to BASIC programs. Not only can a user submit jobs from his terminal and receive his output back, but he can also monitor how his job is doing when it is at the Host site.

Admittedly, these functions should not be available to all users, especially the console lines. Just as access to real peripherals can be controlled on an individual account basis by the 2000 Access operator, access to the RJE lines can be allocated as necessary.

In the next issue of the **Communicator**, look for more on RJE, and its Telecommunications Supervisory Package (TSP), what it does, and how it buffers the user from the RJE system.

Gary Koerzendorfer HP Cupertino

TOST DITIES

Special care should be taken when using TCS (Terminal Control System) buffer allocation and the priority scheme at the same time. Consider the following situation:

- A TCS program has 4 active control blocks and a buffer pool consisting of 3 buffers.
- 2. All 3 buffers are being used by control blocks doing disc I/O at priority 2.
- A 4th control block, running at priority 5, requests a buffer. Because all buffers are in use, TCS does a pause for this control block.
- 4. This pause, with a higher priority than the disc I/O, will be transferred back and forth between the pending queue and the current queue. The disc I/O, even after completion, will never have a chance to release a buffer; thus, this 4th control block will pause indefinitely.

To avoid similar situations, the simplest alternatives are:

- 1. Initialize additional buffers in the buffer pool.
- Do all operations involving buffers at the same priority level.

Marilyn Branthwaite HP Cupertino "Learning Timeshare BASIC" is a 60-page manual designed to teach the BASIC computer language to beginning data processing students. More than just a dictionary of BASIC vocabulary, the book is a first course in computer programming — instantly incorporating each new word of BASIC into a useful sample application. Enough information is provided for you to become well-versed in HP BASIC, operate a terminal and write simple BASIC programs.

After reading the manual you will know how to sit down at a computer terminal and establish contact with a computer. You will also understand and be able to use subroutines, functions, strings, arrays and files. Flow charting and documenting programs are described and there is a simple explanation of scientific notation.

The text is simple and easy to read so that as a beginner you will not be overawed by computer terminology — and as an experienced programmer you can effortlessly gain an understanding of BASIC.

If your office or school has purchased an HP 2000 Access computer system, you will find this manual a good starting point. Once you have mastered the fundamentals of BASIC presented in this lighthearted text, you can turn to the 2000 Access Reference Manual to learn about the really powerful features that the 2000 Access system provides.

The HP part number is 22687-90009 and the price is \$3.00.

Ilene Birkwood HP Cupertino

ENANCE SERVINGE

An extensively revised version of the IMAGE/2000 Data Base Management System Reference Manual is now available.

A description of the TCS (Terminal Control System) and IMAGE interface as well as a quick reference guide have been added as appendices. The quick reference appendix includes syntax and boundary information, and summaries of:

- All Data Base Definition Language statements
- Data Base Utility System commands

• Data Base Management System subroutine calls

The HP part number is 24376-90001 and the price is \$11.00.

Query System prompts and responses

Sandy Martensen HP Cupertino

soft polates

TCS/B has been re-released with a date code of 1529. Modifications allow it to work in a 24 subchannel environment, thus making it compatible with DOS III B, date code 1523. Changes were also made to accommodate the card reader driver ACR01.

In addition, known bugs in TCS/B have been corrected:

- 1. Erroneous priority level sometimes set when one segment called another.
- Work area writes sometimes writing into system/user area of disc.

Customers who have a TCS Maintenance Agreement or the Subscription Service will automatically receive this update. Others can order a new tape by specifying one of the following part numbers:

24342-10001	TCS/B	800 BPI,	9Track Mag Tape
24342-11001	TCS/B	1600 BPI,	9Track Mag Tape
24342-18001	TCS/B	Paper Tape	
through 18013			

Marilyn Branthwaite HP Cupertino

doce tellos

The following tables list all currently available software manuals, divided into the categories — DOS, Timeshare Systems, Languages, and other manuals. This list supersedes the previous list in the **Communicator**. Copies of manuals and update packages can be obtained from your local Sales and Service Office. The address and telephone number of the office nearest to you are listed in the back of all reference manuals.

Customers in the U.S. may also order directly by mail. Simply list the name and part number of the manuals you need on the Corporate Parts Center form supplied at the back of the **Communicator**. If you require an update package only send your request to:

Software/Publications Distribution • 11000 Wolfe Road • Cupertino, Ca 95014

DISC OPERATING SYSTEM MANUALS

PART NUMBER	MANUAL TITLE	PRICE	DATE	UPDATE
02100-90074	HP 2605A Console Printer Driver	\$ 1.00	3/72	
02116-91779	Moving-Head Disc Operating System	15.00	3/71	7/72
02762-90004	HP 2762A Terminal Printer Driver	1.00	5/73	
02767-90007	DOS/RTE 2767 Line Printer Driver	1.00	12/70	
02892-90005	HP 2892A Card Reader Driver	1.50	6/72	
12560-90023	DOS and RTE CALCOMP Plotter Driver	1.50	2/70	
12587-90011	HP 12587B Asynchronous Data Set Interface Driver Reference Manual	5.00	5/74	
12602-90023	DOS/RTE Mark Sense Drivers Kit 12602B	1.00	8/70	
12908-90004	HP 12908 Writable Control Store Driver	1.00	2/75	
12920-90004	HP 12920B Asynchronous Multiplexer Interface Driver Reference Manual	5.00	5/74	
13024-90010	DOS/DOS-M Magnetic Tape Unit Driver	1.00	4/72	5/73
24307-90006	DOS-III Reference Manual	20.00	2/75	
24307-90012	DOS-III Data Communications Drivers	7.50	11/74	1/75
24307-90018	DOS-III Pocket Guide	3.50	4/75	
24307-90002	DOS-III Terminal Printer Driver	1.00	1/75	
24307-90073	DOS-III Standard Drivers	6.00	1/75	

24376-90001	IMAGE/2000 Data Base Management System Reference Manual	11.00 11/74	
5951-1366	Cross Reference Table Generator	1.00 8/74	
5951-1375	Generating DOS-M	2.50 7/72	5/73
5951-1381	DOS-M/2000C Timeshared BASIC File Handler	1.00 5/71	
5951-1393	Generating DOS	2.00 9/71	
5951-1394	2000C File Interface for DOS-M	1.00 6/71	

TIMESHARED SYSTEM MANUALS

PART NUMBER	MANUAL TITLE	PRICE	DATE	UPDATE
02000-90048 02000-90049 02000-90073 02000-90074 19665-90001 5952-4491	20856A Timeshared BASIC/2000, Level E, Reference Manual 20856A Timeshared BASIC/2000, Level E, System Operator's Manual 20854A Timeshared BASIC/2000, Level F, Reference Manual 20854A Timeshared BASIC/2000, Level F, System Operator's Manual 2000/F to 2000/ACCESS System Upgrade Kit and Conversion Program Manual 20854A Timeshared BASIC/2000, Level F, Pocket Guide	7.50 10.00 2.00	9/74 9/74 10/74 6/75 7/75 10/74	2/75

LANGUAGE MANUALS

PART NUMBER	MANUAL TITLE	PRICE	DATE	UPDATE
02116-9014	HP Assembler Manual	\$ 6.50	11/74	
02116-9015	HP FORTRAN Manual	5.00	3/74	
02116-9016	Symbolic Editor	4.50	2/74	
02116-9072	ALGOL Reference Manual	10.00	10/74	
02116-9077	20392A HP BASIC Reference Manual	15.00	9/74	
12907-90010	Implementing the HP 2100 Fast FORTRAN Processor	5.00	11/74	
22687-90009	Learning Timeshare BASIC	3.00	5/75	
24307-90014	DOS III Assembler Reference Manual	8.00	7/74	
5951-1321	HP FORTRAN IV Reference Manual	6.00	11/74	
5951-1377	Assembler, FORTRAN, and ALGOL Error Messages	1.00	4/71	

ADDITIONAL MANUALS

PART NUMBER	MANUAL TITLE	PRICE	DATE	UPDATE
02000-90055	2000C/2000F IDF Author's Manual	\$ 8.50	1/73	8/74
02000-90080	HP 2000E to HP 2000F Conversion Guide	1.00	12/73	
02022-90014	Magnetic Tape Reformatting System Support Utilities	1.50	1/74	
02100-90129	HP 2100 Microassembler Coding Form	5.00		
02100-90140	Decimal String Arithmetic Routines		10/73	
02108-90008	Microprogramming 21MX Computers Reference Manual	5.00	8/74	2/75
02116-91751	Prepare Tape System	2.50	8/74	
02116-91752	Magnetic Tape System	6.00	6/71	
02116-91780	2100 Series Relocatable Subroutines	11.00	10/73	
19655-90005	HP 19655B Management/260 Data System Preliminary Reference Manual	10.00	11/74	
19662-90001	Management/230 Data System Preliminary Reference Manual	5.00	6/74	
20308-90001	Instructional Management Facility Proctor's Manual	7.00	9/74	
20308-90003	Instructional Management Facility System Manager's Reference Manual	5.00	10/74	
20309-90001	Instructional Dialogue Facility Proctor's Manual	10.00	9/74	
20309-90003	Instructional Dialogue Facility Course Developer's Manual	6.00	8/74	
20309-90005	Instructional Dialogue Facility Author's Pocket Guide	3.50	10/74	
20310-90001	HP MATH Teacher's Handbook	5.00	9/74	
20310-90005	HP MATH Proctor's Manual	5.00	9/74	
20310-90007	HP MATH Curriculum Guide	20.00	7/74	
20311-90001	Timeshared Graphics for Tektronix Terminals	7.00	8/74	
20311-90003	Timeshared Graphics Plotting Package	25.00	6/74	
20352-90001	Educational Budget and Accounting System — System Overview	5.00	6/74	
20352-90002	Educational Budget and Accounting System Reference Manual	15.00	3/75	
20352-90003	Educational Budget and Accounting System — Technical Manual	75.00	3/75	
20353-90001	Educational Payroll System — System Overview	3.50	10/74	
22690-90001	Instructional Management Facility for HP 2000 Access Proctor's Manual	6.50	9/75	
22690-90002	Instructional Management Facility for HP 2000 Access System Manager's Reference Manual	4.50	9/75	
22691-90001	Instructional Dialogue Facility for HP 2000 Access-Proctor's Manual	6.00	9/75	
22691-90002	Instructional Dialogue Facility for HP 2000 Access Course Developers' Manual		9/75	

22691-90003	Instructional Dialogue Facility for HP 2000 Access Author's Manual	13.00	9/75	
22691-90004	Instructional Dialogue Facility for HP 2000 Access Author's Pocket Guide	3.00	9/75	
22693-90001	HP MATH for HP 2000 Access Teacher's Handbook	5.50	9/75	
22693-90002	HP MATH for HP 2000 Access Proctor's Manual	6.50	9/75	
22693-90003	HP MATH for HP 2000 Access Curriculum Guide	17.50	9/75	
24380-90001	HP 2100 Remote Job Entry Processor	3.00	10/73	
24383-90001	Course Writing Facility	15.00	5/74	
24384-90001	College Information System — System Overview	5.00	6/74	
24384-90003	College Information System Reference Manual	*		
24384-90005	College Information System Technical Manual	95.00	5/75	
24387-90001	Basic Analysis and Mapping Program Manual	12.00	6/74	5/75
24387-90002	Basic Analysis and Mapping Program Pocket Guide	10.00	6/74	
5951-1352	The Librarian	1.00	1/71	
5951-1353	Special Purpose Magnetic Tape Loader/CAT English	1.00	1/71	
5951-1371	HP 2100 Front Panel Procedures	1.00	8/73	
5951-1376	Basic Binary Loader/Disc Loader, Basic Moving-Head Disc Loader	1.00	4/74	
5951-1392	Magnetic Tape System	1.00	7/71	
5951-1397	Commercial Subroutines	15.00	8/71	

^{*}Price to be determined.



The schedule for training courses related to HP 2000 systems is presented below. Included are courses scheduled for the next three months (October through December).

Each issue of the **Communicator** will provide timely information on training to assist you in registering for classes applicable to your system.

HARDWARE COURSES

COURSE NUMBER	PRODUCT	COURSE LENGTH	DATES	LOCATION
22940A	2100A Operations & Maintenance	10 Days	Oct 6-17 Nov 3-14 Dec 1-12	Cupertino Rockville Cupertino
22941A	21MX Operations & Maintenance	5 Days	Nov 17-21 Dec 15-19	Cupertino Rockville
22942A	7900A Operations & Maintenance	5 Days	Oct 20-24 Dec 8-12	Cupertino Cupertino
22944A	7970E Operations & Maintenance	5 Days	Nov 3-7	Cupertino
SOFTWARE COL	JRSES			
22952B	DOS IIIB	5 Days	Nov 3-7	Cupertino
22953A	2100 TCS/IMAGE	5 Days	Nov 10-14	Cupertino
22973A	2000/ACCESS DATA ENTRY, File Management & RJE	5 Days	Nov 3-7 Dec 1-5	Cupertino Cupertino
22950A	2100 Minicomputer Assembler	5 Days	Nov 17-21 Dec 1-5	Cupertino Rockville
22959A	21MX Minicomputer Assembler	5 Days	Oct 20-24 Oct 20-24 Nov 17-21 Dec 8-12	Cupertino Rockville Rockville Rockville
22960A	21MX Microprogramming	5 Days	Oct 27-31 Dec 1-5	Cupertino Cupertino
22974A	Minicomputers in Manufacturing	2 Days	Oct 16-17	Cupertino
			Nov 24-25	Cupertino

HP Training Centers

Training is conducted in the U.S.A. at facilities in Cupertino, California and Rockville, Maryland.

Each Training Center is staffed with professional instructors. Courses are designed such that the student will receive both classroom instruction and practical, hands-on experience. By attending the courses in the recommended sequence for your particular HP system, the student will

gain the most beneficial training available to meet the needs of your specific application.

Western Training Center

Hewlett-Packard 11000 Wolfe Road Cupertino, California 95014 (408) 257-7000

Eastern Training Center

Hewlett-Packard 4 Choke Cherry Röad Rockville, Maryland 20850 (301) 948-6370

software tips

"3 PROGRAMS FROM THE CONTRIBUTED LIBRARY"

There are 3 programs currently available from the HP Contributed Library that may prove useful to 9600/9700 users.

They are:

RTE TABLE LISTER (22575A)

This program lists the device reference table (LU#), the equipment table (EQT#) and the program ID table of the system. It prints the same information as the operator commands LU, EQ, and ST. If a program is disc resident, main core limits, base page limits and a program disc address are printed.

RTE TRACK ASSIGNMENT TABLE (22445A)

This program lists the track assignment table for LU2 and LU3. It determines if tracks are "SYSTEM", "GLOBAL", or "AVAIL".

DISC-MT AND MT-DISC DUMP (22557A) (8K)

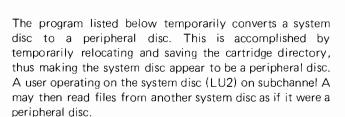
This absolute assembly program loads an HP 7900A Moving Head Disc from a magnetic tape and also dumps an optional number of tracks from disc to tape. The program also includes a verify option.

SIO drivers are expected for M.T. and TTY.

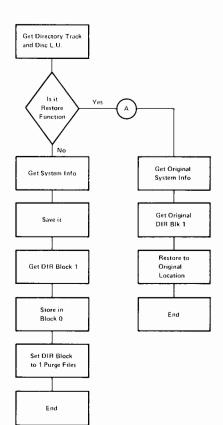
Contact your local sales office for additional information about ordering a catalog or program, or submitting a program for the library.

Paul McGillicuddy HP Cupertino

CONVERTING A SYSTEM DISC TO A PERIPHERAL DISC



Norm Wolf HP Fullerton





```
FTNA,L
0001
0002
            PROGRAM REFRM(3,99)
            DIMFNSION IP(5), IDCB(144), IBUF(128), JBUF(128), NAME(3), ISIZE(2)
0003
            EQUIVALENCE (IP(1), IDSCK), (IP(2), LTRK), (IP(3), IFLG)
0904
            DATA NAME/2H) (,2H%5,2H#1/
0005
            DATA ISTZE, TTYP/2,0,12/
8888
0907
            THERE HAS BEEN FOR MANY YEARS THE DESTRE TO BE ABLE
BODB
            TO ACCESS A FILE MANAGER DOMAIN OF A SYSTEM PLATTER
9999
0010
            BY ANOTHER SYSTEM. THIS PROGRAM WAS WRITTEM TO ALLOW
      C
            SUCH A CAPABILITY.
0011
      C
0012
      C
            THE EXECUTION OF THIS PROGRAM IS AS FOLLOWS:
Ø# 13
      С
0014
Ø#15
            RUN, RFFRM, IDSCK, LTRK, TFLG
      ¢
0015
      C
            WHERE
                    IDSCK = L.U. OF THE PERTPHERAL SURCHANEL
0717
      C
                            (T.F. THE PLATTER THAT YOU WISH TO ACCESS)
9918
      C
0010
      C
                    LTRK = THE TRACK NUMBER OF THE DIRECTORY TRACK
0929
      С
0021
                            (SAME NUMBER AS RETURNED IN THE IDC! COMMAND)
      С
ØØ22
     C
                    IFLG = A FLAG THAT SAYS WHETHER YOU ARE PATCHING THE
0923 C
                            DISC FOR ACCESS OR RETURNING IT TO ITS ORIGINAL STA
0724 C
0025 C
                            @ = PATCH FOR ACCESS
                            1 = RETURN TO ORIGINAL STATE
0026 C
0#27
      C
0028
     C
0 4 5 0
      С
0030 C
9931
      C
                      ****** WARNING -- WARNING
0032 C
                  THIS PROGRAM WILL SAVE THE ORIGINAL INFORMATION IN
0033 C
0034 C
                  THE DIRECTORY IN A FILE NAMED (XS#1 AND RESTORE
0935 C
                   THE DIRECTORY FROM THAT SAME FILE. THE FILE IS CREATED
0936 C
                  ON L.U. 2 AND PURGED AFTER A RESTORE OPERATION.
0037
      C
0038
                   IF YOU DO NOT RESTORE THE PATCHED DISC TO ITS ORIGINAL
      С
                   STATE -- THEN -- THAT DISC WILL NO LONGER HAVE A SYSTEM
0039
      C
0040
      C
                   FILE MANAGER DOMAIN THAT CAN BE USED BY THAT SYSTEM.
0741
      C
                           671 TERMINATION OF THIS PROGRAM MEANS THAT
0042
      С
                   THE SAVE FILE CAN NOT BE CREATED AND THEREFOR IT IS
0043
      C
0044
      C
                   DISASTPOUS TO CONINUE.
0045
      C
0045
      С
0947
      C
            ************
004R
            CALL PMPAR (TP)
0949 C
0959
            IF (LTRK .EQ. P) LTRK = 202
0751
            IF (IDSCK .EQ. Ø) IDSCK # 18
0952
            IF (TFLG .NE. 0) GO TO 500
0953 C
0754
0055
            CALL EXEC(1, IDSCK, JBUF, 128, LTRK, 0)
005R
            CALL CREAT (IDCB, IERR, NAME, ISITE, ITYP, 0, -2)
0057
            IF (TERR .LT. 0) STOP 67
            CALL TATCH (I TRK, 77777P, TVAR)
0058
            CALL EXFC(1, IDSCK, IBUF, 128, LTRK, 14)
0059
            CALL FXFC(2, IDSCK, IRUF, 128, LTRK, 0)
9960
0751
            DO 100 TNDX = 1,128,16
0062
            IPUF(INDX) = -1
0063 100
            CONTINUE
```

```
CALL EXFC (2, TDSCK, TBUF, 128, LTRK, 14)
0064
              CALL TATCH (LTRK, IVAR, IDUM)
9065
              CALL WRITE (IDCB, IFRP, JBUF, 128)
0966
              CALL WRITE (IDCB, IERR, JBUF, -1)
0967
              CALL CLOSE (IDCR, JERR)
0068
0069
              STOP 77
0P70
      C
0971
       C
Ø 1972
       590
              CONTINUE
              CALL OPEN (IDCP, TERR, NAME, P, -21
0073
UM74
              CALL PEADF (JOCB, IFRR, JBUF, 128, LFN)
              CALL TATCH (LTRK, 777778, JVAR)
0075
              CALL FXFC(1, IPSCK, IRUF, 128, LTRK, @)
0078
              CALL FXFC(2, IDSCK, IBUF, 128, LTRK, 14)
9977
              CALL FXEC(2, IDSCK, JRUF, 128, LTRK, 0)
0078
0079
              CALL TATCH (LTRK, IVAR, TOUM)
              CALL CLOSE (TDCB, IERR)
0080
              CALL PURGE (IDCB, IERR, NAME, P, -2)
0981
9989
       ¢
0983
       C
       9999
              CONTINUE
Ø084
0085
              END
    NO FRRUPS**
                      PROGRAM = PU624
```



```
CUMMON = adaga
             SUBROUTINE TATCH (TTRCK, IVAR1, IVAR2)
008K
0087
             DIMENSION IGET (1)
0088
             IGET(M) = 1
pago
             TATAD = IGET(1656P)
0090
             TATAD = TATAD + LTRK
2791
             IVAR2 = IGET (TATAD)
0092
             CALL TPUT (TATAD, IVAR1)
0093
             RETURN
0094
             END
```

PROGRAM = 00051

bulletins

NO FRROPS**

POWER FAIL/AUTO RESTART FOR RTE-B

In the August 15th issue of the **Communicator**, the part number given for RTSGN is incorrect. The proper number is 29101-60011, Rev. B.

NEW RTE POCKET GUIDE

COMMON = GORGO

Now available for RTE users is a new pocket guide, or mini-manual, that contains condensed data on RTE-II/III (including EDITR), Batch Spool Monitor, system errors and tables, plus Assembler, ALGOL, FORTRAN, and Library errors. Reduced to 3-1/2 by 7 inches (shirt pocket size), the *RTE Pocket Guide*, HP Part No. 92060-90010, will prove invaluable to the RTE system user as a quick reference guide. Contact your HP sales representative for copies.

software updates

9600 SECTION SOFTWARE UPDATES

The following table describes currently available software for the Real-Time Executive Disc-Based System (RTE-II).

	(1500) T-710	
TAPE NUMBER	DESCRIPTION	MANUALS
0802-60001-C	SYSTEM DUMP F.H. DISC DELY	
0805-60001-C	RTE EDITOR	
0875-60001-E	SEP CANTONIA	
THROUGH	RTE FORTRAN II	
1875-60005-E	OBENIES TADA AVAREA	
4016-60001-A	PREPARE TAPE SYSTEM	
4129-60001-C	RTE-DOS ALGOL	
4129-60902-C	NTE-ODS ALGOL	
4151-60001-D	RTEZDOS RELOCATABLE LIBRARY (EAU) RTEZDOS FORTRAN IV LIBRARY	
4152=60001=C 4153=60001=C	RTE/DOS FORTRAN FORMATTER	
THROUGH	RTEZOOS FIN4 COMPILER (5K BG AREA)	
4170-60003-C	KIEFOOG FIRM COMPILER (OR GO FALK)	
4177-60001-1442	RTE/DOS FTN4 COMPILER (12K BG AREA	
4177-60202-1442		
4248-60001-8	RTE/DOS RELOC. LIB FLT. POINT	
9013-60021-C	7902 MOVING HEAD DISC DRIVER DVR31	
2001-12001-8	RTE-II ASSEMBLER	
2001-16002-C	RELUCATING LOADER	
2001-16003-B	MULTI-TERMINAL MONITOR	
2001-16004-C	POWER FAIL (DVP43)	
2001-16005-B	RTE-II SYSTEM LIBRARY	
2001-16012-C	RTE-II CORE RESIDENT SYSTEM	
2701-16013-C	M.H. GENERATOR	
2001-16014-8	AUTO RESTART	
2002-16010-C	INTERACTIVE EDITOR FOTTR	
2002-12001-C	BATCH-SPOOL MONITOR, D.RTR AND FMG	
2002-12002-C	BATCH-SPOOL MONITOR, SPOOL	
2002-16005-8	HATCH-SPUOL MONITUR LIBRARY	
1100-60301-8	SYMBOLIC EDITOR	
5117-60574-A	TOUS ASSEMPLER, EAU	
5117-60289-8 5121-60014-A	HP FURTRAN COMPILER PASS 1	
5121-60014-A 9029-60001-C	HP FORTRAN COMPILER PASS 2 (EAU)	
9101-60201-6	MULTIPLE DEVICE ORIVER DVRAM RTE-C EXECUTIVE (FXEC)	
9101-60002-B	RTE-C SCHEDULER (SCHED)	
9101-60003-8	RTE-C I/O CONTROL (RTIOC)	
9101-60004-8	RTE-C ABS. PROGRAM LOADR (APLOR)	
9101-60010-A	RTE-C RELOCATING LOADER	
9101-60011-B	RTE-C SYSTEM GENERATOR (RTSGN)	
4248-60721-B	PTE-DOS FLOATING POINT LIBRARY	
5117-60069-C	RTE-B BASIC INTERPRETER	
9102-60001-0	RTE-R LIBRARY	
9102-60009-8	RTE-B BRANCH AND MNEMONIC TABLE	
9102-60012-A	TRLIB TRAP LIBRARY	
9102-60013-A	TTY EVENT SENSE (TIYEV)	
9102-60014-A	6940 ALARM (ALARM)	
9132-60015-C	RTE-8 TABLE GENERATOR (RIBIG)	
9102-60016-A	2313 SUBSYSTEM (A2313)	
9102-90017-A	6940 SUBSYSTEM (A6940)	

```
2000-60001-A
                            RTE-B OPERATING SUYSTEM (RTBOS)
1703-16001-B
                  PLOS
                            PROGRAM LOAD AND SAVE MONITOR
1700-16002-B
                  REMAT
                            OPERATOR INTERFACE
1700-16003-B
                  NPRGL
                            PROG. LOAD MONITOR (SCE/1 & 2)
1700-15004-B
                  PROGL
                            PROGRAM LOAD MONITOR
700-16005-B
                  UPERM
                            OPERATOR COMMAND MODULE
1700-16006-8
                  DLIST
                            DIRECTORY LIST
                             UP-LINE COMMUNICATION MONITOR
1700-16007-B
                  UPLIN
1700-16009-C
                  LSTEN
                             CCE INITIALIZATION MODULE
1700-16024-
                  PTOPM
                             PROGRAM-TO-PROGRAM MONITOR
                             REMOTE FILE ACCESS EXECUTION MODUL
1700-16025-8
                  RFAFX
                  RFAM
                             REMOTE FILE ACCESS MONITOR
1700-16026-B
1700-16027-8
                  EXECM
                            EXECUTIVE CALL MONITOR
₹700-16029-B
                  KE 55
                             SYSTEM RESIDENT COMMON
700-16039-C
                  MUEDE
                             SYSTEM QUEUE MODULE
1700-16037-B
                  SCEGN
                            SATELLITE GENERATION PROGRAM
1700-16044-C
                  CCE LIBS
                            CENTRAL COMMUNICATION LIBRARY #1
1700-16045-B
                  CCE LIBS
                            CENTRAL COMMUNICATION LIBRARY #2
1700-16049-C
                  PLOSS
                            PROGRAM LOAD AND SAVE MODILE
                             RTE COMMUNICATION DRIVER
9001-60003-C
                  UVR65
9037-60301-8
                             BOUTSTRAP LOADER
1703-16006-8
                             SCE/2 (4K)
1703-16007-8
                             SEC/2 (8K)
1703-16008-8
                             SEC/2 (12K)
1703-16009-B
                             SCE/2 (16K)
1703-16010-8
                             SCE /2 (24K)
                             50E/2 (32K)
1703-16011-B
9002-60003-C
                             COMPUTER SERIAL INTERFACE URIVER
                  0.55
                             FIN./ALGUL INTERF. SUBR. FOR 0.65
9020-60001-A
                  L65
1703-16002-0
                  TEXEC
                             TERMINAL EXECUTIVE
1703-15004-0
                  #TAM(BCS) TERMIANL ACCESS MONITOR
1703-16003-C
                  RFAIN
                             REMOTE FILE ACCESS INITIATOR
9037-600006-A
                             INPUT/OUTPUT CONTROL SUBROUTINE
                  . IUC.
9037-60007-8
                  ONE.G
                             SCE/3 TELETYPE DEERERIVER
1704-16003-6
                  ZINTR
                             INTERRUPT MODULE
1704-16010-B
                  *BUFR
                             SYSTEM BUFFFFRS AND FLASS MODULE
1704-16011-8
                             BRANCH MNEMUNIC TALBE
                  BNTBL
1704-16013-B
                  4RFA4
                             SCE/4 REMOTE FILE ACCESS
1704-16013-B
                  40PMD
                             OPERATOR COMMAND MODULE
1704-16013-B
                  %ASGN
                             HI LEVEL REMOTE FILE ACCESS MODULE
1704-16013-B
                  4PTP
                             PROG. - TO - PROG. COMMONICATION MODUL
1704-16013-8
                  4B3PV
                             SCE/4 SUPERVISOR
1704-16313-B
                  4TAN
                             SEC/4 TERMINAL ACCESS MONITOR
1705-16001-H
                  40UE
                             REQUEST QUEING
1705-16002-8
                  ODISP
                             REGUEST DISPATCHER
1705-16004-C
                  @PTPQ
                             SLAVE PROGRAM-TO-PROGRAM MAJEROX
1705-16003-8
                  @DEN
                             REQUEST COMPLETER
1705-16006-B
                  4INTR
                             INTERPUPT SERVICE
1705-16007-B
                  SRIJPR
                             REQUEST PROCESSOR
1705-16009-B
                  KEMAC
                             OPERATOR INTERFACE
1705-16411-B
                  PTP
                             SLAVE PROGRAM-TO-PROGRAM INTERFACE
                             REMOTE FILE ACCESS, REMOTE EXEC.
1705-16010-B
                  PREFA
1705-16010-B
                             MASTER PROG-TO-PROG INTERFACE
                  PREFA
1705-16013-A
                  @ CLCK
                             TIME-BUT MUNITOR
1705-16012-8
                             CENTRAL OPERATOR MESSAGE THTERFACE
                  UMESG
1705-16005-8
                  ENABLE
                             ENABLE SATELLITE
1705-16008-8
                  APLDR
                             ABS. PROG. LOADR (SATELLITE)
0808-60001
                  DVK 10
                             RTE PLOTTER DVR 10
9030-60001-8
                             HP2892A CARU READER
                  DVR 11
                                                                    09600-93010
                  DVR 12
9028-60001-8
                             HP2610A/2614A LINE PRINTER
9028-600002-A
                  DVR 12
                             HP27574 LINE PRINTER
```

4169-60001-A	DVR 12		
2200-16001-A	DVR 12	HP2607A LINE PRINTER	92200-03001
7601-16021-A	UVR 15	HP7261A MARK SENSE CARD READER	U96V1-93014
, 821- 60001-8	UVR 15	MARK SENSE READER W/125028 KIT	
2202-16001-A	DV4 23	HP7970 9-TRACK MAG TAPE	92212-93781
3025-60001-A	OVR		
5117-60499-D	DVR 24	HP7970 7-TRACK MAG TAPE	25117-930N3
0747-60701-C	DVR 30	RTE DISCIDRUM	60771, - 30000
9100-60041-4	DVR 40	HP126048 DATA SOURCE INTERFACE	29100-93001
7295-62701-A	DVR 40	HP12604B DATA SOUPCE INTERFACE	12604-93002
,117-60477-1523	DVR 47	THE PROPERTY OF THE SHOP GE THICK FOR	12064-90006
5117-60551-A	DVR 54	HP12556B 4M-BIT OUTPUT REG.	25117-93001
-	0VR 55	HP2312A	57111-40001
0398-60001-A		HP 231M/2311 SUBSYSTEM	M231M-999944/
0297-60001-D	UVR 56	46 S01W/S011 200913150	92311-90901
0297-60001-0	57	UDIOSEAA IGETT ALTOLIN EAGO	12554-94241
0396-60001-4	UVR 57	HP125644 19-51T A-TO-D CARD	
4907-50001-0	OVK 61	HP69404/6941A MULTIPROGRAMMER	291W0-93WW3
9009-60001-C	DAK 65	HP2313H A-TO-D INTERFACE SUBSYS.	14860-64kb2
9001-60701-0	UVR 65	HP12771A COMPUTER SERTAL INTERF.	12565-93641
9001-600d3-*	DVK 65	COMPUTER SERIAL INTERF. (0131. 545.)	91700-43001
9003-60001-A	QVK 66	HP 12770A COUPLER SERTAL TOTARE.	29MM3-93MM3
,003-60001-A	DV4 66	HP 12772A COUPLER MODEM INTERF.	29743-93001
4341-16002	UVR 67	12889A SERIAL INTERF.	
5117-60414-6	DVR 70	AP6129/6130/6131 016. VOLT. 50URCF	25117-93945
9000-60001-A	UVR 74	HP2321A LO-SPEED DATA ACQUISTT10N	M2321-93MA1
0236-60701-A	OVRZK	HF2320A LU-SPFED DATA ACQUISITION	15356-03845
0235-600N1-A	DVR77	HP23234 LO-SPEED DATA ACRUISITION	97323-939V1
9501-16001-A		HP125518/125544/125974/125568/	195v1=933v15
9501-16701-A		GENERAL FUMPOSE REGISTERS	
9601-16009-A		HP53264-H18 COUNTER	99601-03909
9601-16010-4		HP5327A/B-H48 COUNTER	93611-931117
9601-16011-4		RTE=6 HP126048 0.S.I. SUOR.	aced1-03413
9601-16012-A		HP2320A DVN/SCANNER SUBSYSTEM	1961-95911
9601-16014-4		HP3480H/3484A DIG. MULTIFUNCTION	295M1-95016
9601-16020-4		HP12555B D=TO=A COUNTER	a9581-93817
9501-16022-A		HP125568 40-BIT OUTPUT REGISTER	@QHM1-93@15
]601-16024-B		HE23234 DVM SCANNER SUBSYSTEM	49611-93218
0288-60001-A		CONVERT ROUTINE: 800-TO-FLI. POINT	
9011-60001-E		HP2313 INTERF. MAIN MODULE R2313	29749-93/411
9011-60002-A		HP2313 INTERF. PACER MODULE P2313	
9001-60003-A		HP2313 INTERF. TO HP2930 R2930	29049-93041
9011-60004-A		HP2313 INTERF. DUAL DAC 02313	
9021-60071-A	ULK65	FTH/ALGOL INTERF. FOR OVER55	12555-93001
9100-16001-4		HP6129/6130/6131 DIG. VOLT SOUCE	29100-93005
9100-16003-A		DEVICE BURROUTINE LIBRARY	291%N=93947
9103-60044-A		HP5326A/5327A TIMER/COUNTER/OVM	91964-93947
0007-60401-A	0.20	HP1406/1506 KENNEDY MAG TAPE	
0008-60001-B	U.49	HP12604B DIG. SOURCE INTERF. (8421)	
0011-60001-B	0.40	HP12604B D.S.T. (4221/8421)	
0009-60001-8	0.41	OVM PROGRAM CONTROL	

2224 60054 0		COMPANDA DAN OPPONIAL OPLACE	
0024-60001-8	0,41	HP24024 DVM PROGRAM CONTACL	
0010-60001-C	0.42	HP2911A/6 SCANR. NON-INTERRUPT (8421)	
0012-60001-C	0.42	HP 2911A/B SCANNER (4221/8421)	
0025-69001-A	0.42	HP2612A SCANR. NON-INTERHUPT	
0502-60001-8	0.43	HP12539A TIME BASE GENERATOR	
0098-60301-C	U.54	40-RIT CUTPUT REGISTER	
0976-60001-A	0.55	HP2312A SUBSYSTEM	
0073-60901-C	U.56	HP2311A A/D SUBSYS. NON-DMA	02311-90001
0093-60001-C	0.56	HP2311A A/U SUBSYS. DMA	32311-900u1
9007-60001-C	0.62	HP 2323B SUBSYSTEM, NON-DMA	12313-93MU2
	J.62		32313-93902
9908-600V1-E		HP 23138 SUBSYSTEM, DMA	12555-90001
9002-60001-8	0.65	HP12771A COMPUTER SERIAL INTERF.	
.002-60003-*	0.65	COMPUTER SERIAL INTERF. (DIST. SYS)	91703-93001
9004-60201-A	0.66	HP1277MA COUPLER SERIAL INTERF.	12813-90001
0094-60301-8	0.76	HP2310A/B/C MULTI=MINIVERTER	92319-98044
0028-60001-8	0.77	HP2323A SUBSYSTEM (SCN 0.77)	72323-900v1
Ø501-6₫901-E	0.77	SCANNER-DVM PROG. CHTL. (8421)	
0517-60001-C	J.77	SCANHER-OVN PROG. CHTL. (4221)	
0532-60401-A	U.77	HP2321A SCAN ROUTINE (SCH34)	42321-93401
0074-60:101-A		HP2311A A/U SUBSYS. FTM/ALGOL CALLS	M2311-060001
7078-60001-A		HP2312A SUBSYS. FTN INTERF. (L2313)	
1096-60001-A	HOON	HP2310A78/C SUBSYS. DATA CHNVERSION	A2318-969614
0210-60801-A	100M	DVM DATA CONVERSION BED/FP	
0533-60001-A	0003	HP2321 3088YS. BCD/FP	02321-93001
9010-60001-A	12313	HP23138 SUBSYS. FTN/ALGOL CALLS	32313-93032
9017-60001-A	L63	FINALGOL INTERFACE FOR 0.65	12565-96891
	F(1)	ASMB INTERFACE FOR 0.65(01865)	12505-90941
9018-60001-A	: O: 65		12555-94661
9019-60001-A	URL65	FTW/ALGOL INTERFACE FOR 0.65	
0920-60202-A	65	FTN/ALGOL INTERF. 0.65 ()TST. SYS)	91703-93001
9100-50016-A		HUFFERED TTY DRIVER (24k)	
9100-60317-4		TTY ORIVER LE-COMPATIBLE (24%)	
9109-60018-A		SYSTEM DUMP (24K)	
9100-60019-A		PHOTO READER DRIVER (24K)	
9100-60020-A		TAPE PUNCH DRIVER (24K)	
910u-60021-A		HP2778A LINE PRINTER DRIVER (24K)	
9100-60022-4		HP2767 LINE PRINTER ORIVER (24K)	
9100-60023-A		HP/970 MAGNETIC TAPE DRIVER (24K)	
9109-60024-A		MF2V2M MAGNETIC TAPE DRIVER (24K)	
9100-60025-A		HP3030 MAGNETIC TAPE DRIVER (24K)	
91И0-6И048-А		HP2610/2614 LINE PRINTER DVR. 124k	
9100-60049-4		HP7970 HAGNETIC TAPE DRIVER (24K)	
9100-60050-A		HP2762 TERMINAL PRINTER OVR. (24K)	
0209-60001-C		UAC LIBRARY	
9103-60001-A		SYSTEM CHOSS LOADER (SXL)	
9103-60119-6		BCS GENERATOR (SXL-BUSGN)	
2401-60001-A		THERBOCOUPLE LINEARTZATION PACKAGE	
'402-50001-A		MUMIDITY PACKAGE	
2403-60001-A		STATISTICS PACKAGE	
2404-60001-A		CODE CONVERSION PACKAGE	
2405-60001-A		CRUVE FITTING PACKAGE	
2496-60001-4		INTERPOLATION PACKAGE	
2407-60001-A		INTEGRATION PACKAGE	
2409-60001-6		HP721MA PLOTTER LIBRARY	
9610-60017-4		ISA FORTHAN	
9610-60018-A		TABLE GENERATOR	
9610-60019-8		EVENT SENSE INTERRUPT HANDLER	
9610-60024-8		EVENT SENSE	

RTE/DOS PLOTTER LIB 0810-64001 RTE/DOS RELOC. LIA. NON-FAU 4150-60001-0 0072-60001-C VERTEY: DAC AXEPT 0075-60001-0 VERTFY: 23114 SUBSYS. (5610 A-D) 2312A SUBSYSTEM VERIFICATION TEST 0077-60001-B 0337-60001-E DIAF.: 126048 DSI 0338-60001-D TEST: 2310C SUBSYSTEM TEST: 2310A/B SUBSYSTEM 0339-60001-B VERIFY: 2912 SCNR/DVM TEST 0341-60001-B 0344-60001-A DIAG.: 10-817 A-TO-D CARD 12564A 7348-60001-C DIAG.: 40-BIT POS. TRUE OUTPUT REG. VERIFY: 2911 SCNR/DVM TEST 7349-60001-0 0411-60001-B TEST: KENNEDY 1406/1505 MAG TAPE DIAG.: 2912A PROGRAMMER CARD 0429-60001-C DIAG.: 2402A PROG. DATA INTERFACE 0430-60001-8 DIAG.: DVS PROGRAM CARD 12661A 0436-60001-A 0530-60001-0 VERIFY: 2321A SUBSYSTEM (3450/2911 0583-60001-C CALIBRATION: 2311A (WITH TTY) 5154-60008-B 7970 9-THACK DUMP/VERIFY PROGRAM 9005-60001-0 DIAG.: 12665-60001 INTERFACE 9006-60001-A DIAG.: 12813-60001 INTERFACE DIAG.: 12772 COUPLER MODEM INTERF. ,023-60001-A 9024-60001-B DIAG.: 12773 COMPUTER MODEM INTERF 9025-60001-A VERIFY: HP 23138 DUAL DAG 9026-60001-A DIAG.: 40-bit GND. TRUE OUTPUT REG 2313-62001-A VERIFY: FOR 23138 SUBSYSTEM 20802-60001-C SYSTEM DUMP F.H. DISC ONLY 20805-60001-0 RTE ELITOR 20875-60001-E PIE FORTRAN II THROUGH 20875-60305-E 24016-60001-A PREPARE TAPE SYSTEM PIE-DOS ALGOL 24129-60001-0 24129-600002-C FIE-DUS ALGOL 24151-60001-0 RTE/DUS RELOCATABLE LIBRARY (EAU) 24152-60001-0 RTE/DOS FORTRAN IV LIBRARY 24153-64001-C RTE/DOS FORTRAN FORMATTER THROUGH RTE/DOS FINA COMPILER (5K BG AREA) 24170-60003-C 24177-60001-1442 RIE/DOS FIN4 COMPILER (12K BG AREA 24177-500002-1442 FTE/DOS FTN4 COMPILER (12k BG AREA 24248-60001-5 PTE/DOS RELOC. LIS. - FLT. POINT 29013-60001-C 7900 MOVING HEAD DISC DRIVER DVR31 92001-12001-B RTE-II ASSEMBLER 92001-16002-C RELOCATING LOADER 92001-16003-B MULTI-TERMINAL MONITOR 92001-16004-0 PUWER FAIL (DVP43) RTE-II SYSTEM LIBRARY 92001-15005-B RTE-II CORE RESIDENT SYSTEM 92001-16012-C 92001-16013-0 M.H. GENERATOR 92001-16014-6 AUTO RESTART 92442-16414-0 INTERACTIVE EDITOR EDITE BATCH-SPOOL MONITOR, D.RTR AND FMG 92002-12001-0 92002-12002-C BATCH-SPOOL MONITOR, SPUNL BATCH-SPOOL MONITOR LIBRARY 92002-16006-B 20100-50001-8 SYMBOLIC EDITOR 25117-60574-A TODS ASSEMBLER, FAIL HP FORTRAN COMPILER PASS 1 25117-60289-8 25121-60014-A PP FORTRAN COMPILER PASS 2 (EAU) 29029-60001-C MULTIPLE DEVICE DRIVER OVROM

```
ATE-C EXECUTIVE (EXEC)
29101-60001-B
                             RTE-C SCHEDULER (SCHED)
29101-60002-8
                             FTE-C I/O CONTROL (RT10C)
29101-60003-6
                             FTE-C ABS. PROGRAM LOADR (APLOR)
29101-60004-8
                             RTE-C RELOCATING LOADER
29101-60010-A
                             HTE-C SYSTEM GENERATOR (RTSGN)
29101-60011-B
                             RIE-DOS FLOATING POINT LIBRARY
24248-69001-B
                             RTE-B BASIC INTERPRETER
25117-60069-0
                             RTE-B LIBRARY
29102-60001-D
                             RTE-B BRANCH AND MNEMONIC TABLE
29102-60009-B
                             TRLIB TRAP LIBRARY
29102-60012-A
                             TTY EVENT SENSE (TTYEV)
29102-50013-A
                             6940 ALARM (ALARM)
29102-60014-A
                             RTE-B TABLE GENERATOR (RTBTG)
29102-63015-C
                             2313 SUBSYSTEM (42313)
29102-60016-A
29102-90017-A
                             6940 SUBSYSTEM (A6940)
                             RTE-B OPERATING SUYSTEM (RTHOS)
92000-60001-A
                             PROGRAM LOAD AND SAVE MONITOR
                   PLOS
91700-16001-B
                             OPERATOR INTERFACE
                   REMAT
91700-15002-8
                             PROG. LOAD MONITOR (SCE/1 & 2)
91700-16003-8
                   NPRGL
                             PROGRAM LOAD MONITOR
                   PROGL
91700-16004-8
                             CPERATOR COMMAND MODULE
91740-16005-8
                   OPERM
                             DIRECTORY LIST
91700-16006-B
                   DLIST
                             UP-LINE COMMUNICATION MUNITUR
                   DPLIN
91700-16007-B
91700-16009-C
                   LSTEN
                             CCE INITIALIZATION MODULE
91700-16024-B
                   PTOPM
                             PROGRAM-TO-PROGRAM MONITOR
                             REMOTE FILE ACCESS EXECUTION MODUL
91700-16025-B
                   REAEX
91700-16026-B
                   RFAM
                             REMOTE FILE ACCESS MONITOR
91700-16027-8
                   EXECM
                             EXECUTIVE CALL MONITOR
                             SYSTEM RESIDENT COMMON
91700-16029-B
                   RESS
91700-16030-0
                   DUEDE
                             SYSTEM QUEUE MODULE
91700-16037-8
                   SCEGN
                             SATELLITE GENERATION PROGRAM
91700-16044-C
                   CCE FIRT
                             CENTRAL COMMUNICATION LIBRARY #1
                             CENTRAL COMMUNICATION LIBRARY 42
91700-16045-8
                   CCE LIHS
91700-16049-0
                   PLOSB
                             PROGRAM LOAD AND SAVE MODULE
29001-60003-C
                   DVR65
                             RTE COMMUNICATION DRIVER
29037-60001-B
                             BODISTRAP LOADER
                             SCE/2 (4K)
91703-16006-B
91703-16007-8
                             SEC/2 (8K)
91703-16008-B
                             SEC/2 (12K)
91703-16009-B
                             SCE/2 (16K)
91703-16010-B
                             SCE/2 (24K)
91703-16011-B
                             SCF/2 (32K)
29002-60003-C
                   0.65
                             COMPUTER SERIAL INTERFACE DRIVER
                             FTN./ALGUL INTERF. SUBR. FOR 0.65
29020-60001-A
                   L65
91703-15002-C
                   TEXEC
                             TERMINAL EXECUTIVE
                   #TAM(BCS)
                             TERMIANL ACCESS MONITOR
91703-16004-C
                             REMOTE FILE ACCESS INTITATOR
91703-16003-C
                   REAIN
                              INPUT/OUTPUT CONTROL SUBPOUTINE
29037-60006-A
                   .100.
                             SCE/3 TELETYPE DEEEERIVER
29037-50007-B
                   D. PUD
                             INTERRUPT MODULE
91704-16003-6
                   %INTR
91704-16010-8
                   %BUFR
                             SYSTEM BUFFERS AND FLAGS MODULE
                              BRANCH MNEMONIC TALHE
91704-16011-8
                   BNTBL
91704-16013-B
                   XREAN
                              SCE/4 REMOTE FILE ACCESS
                   %OPMD
                              OPERATOR COMMAND MODULE
91704-15013-B
91704-16013-B
                   %ASGN
                              HI LEVEL REMOTE FILE ACCESS MODULE
91704-16013-B
                   %PTP
                              PROG.-TO-PROG. COMMUNICATION MODUL
                   XBSPV
                              SCE/4 SUPERVISOR
91704-16013-B
                              SEC/4 TERMINAL ACCESS MONITOR
91704-16013-B
                   MAT%
                              REQUEST QUEING
91705-16001-B
                   *QUE
                              REQUEST DISPATCHER
91705-16002-8
                   @DJSP
```

91705-16004-C	PPTPQ	SLAVE PROGRAM-TO-PROGRAM MAILBOX	
91705-16003-8	•DEQ	REQUEST COMPLETER	
91705-18006-B	XINTR	INTERRUPT SERVICE	
91705-16007-B	PHOPR	REQUEST PROCESSOR	
91705-16009-B	REMAC	OPERATOR INTERFACE	
91705-16011-8	PTP	SLAVE PROGRAM-TO-PROGRAM INTERFACE	
91705-16010-B	PREFA	REMOTE FILE ACCESS, REMOTE EXEC.	
91705-16010-B	PREFA	MASTER PROG-TO-PROG INTERFACE	
91705-16013-A	₽CLCK	TIME-OUT MONITOR	
91705-16012-B	DMESG	CENTRAL OPERATOR MESSAGE INTERFACE	
91705-16005-B	ENAPLE	ENABLE SATELLITE	
91705-16008-B	APLOR	ABS. PROG. LOADR (SATELLITE)	
	DVR 10	RTE PLOTTER DVR 10	
20808-60001			M9600-93010
29030-60001-B	DVR 11	HP2892A CARD READER	MADAN-ADATÚ
29028-60001-B	DVR 12	HP2610A/2614A LINE PRINTER	
29028-60002-A	DVR 12	HP2767A LINE PRINTER	
24169-60001-A	DVR 12	11000001 1 4110 m0 m0 m1 m5 m	
92200-16001-A	DVR 12	HP26074 LINE PRINTER	92290-93001
09601-16021-A	DVR 15	HP7261A MARK SENSE CARD READER	09691 - 93014
20821-60001-B	DVR 15	MARK SENSE READER W/126928 KTT	
92202-16001-A	DVR 23	HP7970 9-TRACK MAG TAPE	92202-93901
13025-60001-A	DVR		
25117=60499=D	DVR 24	HP7970 7-TRACK MAG TAPE	25117-93003
20747-60001-C	OVR 34	RTE DISC/DRUM	
29140-64041-A	DVR 49	HP126048 DATA SOURCE INTERFACE	29100-93001
20295-60001-4	DVR 40	HP12604B DATA SOURCE INTERFACE	12694-93992
25117-60477-1523	DVR 47		
25117-60551-A	DVP 54	HP125568 40-BIT OUTPUT HEG.	25117-93001
20398-60001-A	DVR 55	HP2312A	
20297-60001-0	DVR 56	HP 2319/2311 SUBSYSTEM	11231V-90004/
20297-60001-0			42311-44441
20396-60001-A	DVF 57	HP12564A 10-BIT A-TO-D CARD	12564-90041
14907-60001-0	DVR 61	HP6940A/6941A MULTIPROGRAMMÉR	29100-93003
29009-60001-C	UVR 62	HP2313B A-TO-D INTERFACE SUBSYS.	29349-93441
29001-60001-D	DVR 65	HP12771A COMPUTER SERIAL INTERF.	12665-93001
29001-60003-+	DVR 65	COMPUTER SERIAL INTERF. (DIST. SYS.)	91700-93001
29003-60001-4	DVR 66	HP 1277MA COUPLER SERIAL INTERF.	29043-33003
29003-60001-A	DVR 66	HP 12772A COUPLER MODEM INTERF.	29303-93001
24341-16002	UVR 67	12889A SERIAL INTERF.	
25117-60414-8	DYR 70	HP6129/6130/6131 DIG. VOLT. SOURCE	25117-93005
Ø9611-16ØØ5	DVA 72	RTE MPG DRIVER LOCAL/REMOTE	6940A/B
29000-60001-A	DV# 74	HP2321A LO-SPEED DATA ACQUISITION	02321-93001
20236-60001-A	DVR76	HP232MA LO-SPEED DATA ACQUISITION	02320-93402
20235-60001-A	DVR77	HP23234 LO-SPEED DATA ACQUISITION	02323-93001
09601-16001-A		HP125518/12554A/125974/1256bB/	M9601-93005
09601-16001-A		GENERAL PURPOSE REGISTERS	**************************************
09601-16009-A		HP5326A-H18 COUNTER	29601-93009
09601-16010-A		HP5327A/B=H48 COUNTER	M96M1-93MM7
09601-16011-A		RTE-B HP12604H U.S.I. SUBR.	69691-93013
09601-16012-A		HP2320A DVM/SCANNER SUBSYSTEM	49691-93911
09601-16012-A		HP348VB/3484A DIG. MULTIFUNCTION	N9671-96216
		HP125556 C-TO-A COUNTER	ия631 - 93и17
09601-16020-A		HP125568 40-BIT OUTPUT REGISTER	M9671-93W15
09601-16022-A			и96и1-93и18 и96и1-93и18
09601-16024-B		HP2323A DVM SCANNER SUBSYSTEM	42323-90001
20288-60001-A		CONVERT ROUTINE: 500-FU-FLT, POINT	
29011-60001-E		HP2313 INTERF, MAIN MODULE R2313	29799+93901 20090-93901
29011-60002-4		HP2313 INTERF, PACER HODULE P2313	29999-93991
29001-60003-A		HP2313 INTERF. TO HP2930 R2930	10086-68068
29011-64204-A	DIVES	HP2313 INTERF, DUAL DAG D2313	29029-93001
29021-00001-A	DLK65	FTN/ALGOL INTERF. FOR DVP65	12665-93401
29100-16001-4		HP6129/6130/6131 DIG. VOLT SOUCE	29100-93005

			00400 07447
29100-16003-A		DEVICE SUBROUTINE LIBRARY	29100-93007
29100-60044-A		HP5326A/5327A TIMER/COUNTER/DVM	91064-93007
20007-60001-A	U 5 M	HP1400/1506 KENNEDY MAG TAPE	
20008-60001-B	D.40	HP12604B DIG. SOURCE INTERF. (8421)	
20011-60001-8	D.40	HP126048 D.S.I. (4221/8421)	
20009-60001-8	D.41	DVM PROGRAM CONTROL	
20024-60001-B	0.41	HP2402A DVM PROGRAM CONTROL	
20010-60001-C	D.42	HP2911A/B SCANR. NON-INTERRUPT (8421)	
20012-60001-0	D.42	HP 2911A/B SCANNER (4221/8421)	
20025-60001-A	0.42	HP2612A SCANR. NON-INTERRUPT	
20502-60001-8	0.43	HP12539A TIME BASE GENERATOR	Computer
20098-60001-C	D.54	40-8IT OUTPUT REGISTER	Museum
20076-60001-A	0.55	HP2312A SUBSYSTEM	
20073-60001-C	D.56	HP2311A A/D SUBSYS. NON-DMA	u2311-90001
20093-60001-C	0.56	HP23114 A/D SUBSYS. DMA	02311-99001
29007-60001-C	D.62	HP 23236 SUBSYSTEM, NON-DMA	62313-93002
			02313-93002
29008-60001-E	D.62	HP 2313H SUBSYSTEM, DMA	
29002-60001-B	0.65	HP12771A COMPUTER SERIAL INTERF.	12565-90001
29002-60003-*	D.65	COMPUTER SERIAL INTERF. (DIST. SYS)	91703-93401
29004-60001-A	D.66	HP1277UA COUPLER SERIAL INTERF.	12813-90001
20094-60001-B	D.76	PP2310A/H/C MULTI-MINIVERTER	M231M-9MMM4
20028-60001-B	D.77	HP2323A SURSYSTEM (SCN D.77)	02323-90001
20501-60001-E	0.77	SCANNER-DVM PROG. CHTL. (8421)	
20517-60001-C	U.77	SCANNER-DVM PROG. CNTL. (4221)	
20532-60001-A	0.77	HP2321A SCAN ROUTINE (SCN34)	V2321-93201
20074-60001-A		HP2311A A/D SUBSYS. FTN/ALGUL CALLS	02311-9NNN1
20078-60001-A		HP2312A SUBSYS. FTN INTERF. (L2313)	
20096-60001-A	MCON	HP2310A/B/C SUBSYS. DATA CONVERSION	02310-90904
23210-60001-A	ICON	DVM DATA CONVERSION BOD/FP	
20533-60001-A	C0N3	MP2321 SUBSYS. BCO/FP	02321-93301
29010-60001-A	12313	HP23138 SUBSYS. FTN/ALGOL CALLS	W2313-93002
29017-69001-A	L65	FIN/ALGUL INTERFACE FOR D.65	12665-90401
29018-60001-4		ASMB INTERFACE FOR 0.65(01R65)	12655-99001
29019-60021-A	DRL65	FTN/ALGOL INTERFACE FUR 0.65	12665-90001
20920-60002-A	L65	FTN/ALGOL INTERF. D.65 (DIST. SYS)	91703-93001
29100-60016-A	1,00	BUFFERED TTY DRIVER (24K)	
29120-60017-A		TTY DRIVER LP-COMPATIBLE (24K)	
29100-60018-A		SYSTEM DUMP (24K)	
29100-60019-A		PHOTO READER DRIVER (24K)	
		TAPE PUNCH DRIVER (24%)	
29100-50020-A 29100-60021-A		HP2778A LINE PRINTER OFIVER (24K)	
		HP2767 LINE PRINTER DRIVER (24K)	
29100-60022-A		HP797W MAGNETIC TAPE DRIVER (24K)	
29100-60023-4			
29100-60024-4		HP2020 MAGNETIC TAPE DRIVER (24K) HP3030 MAGNETIC TAPE DRIVER (24K)	
29100-60025-A			
29100-60048-A		HP2614/2614 LINE PRINTER DVR. (24K	
29100-60049-A		HP7970 MAGNETIC TAPE DRIVER (24k)	
29100-60050-A		HP2762 TERMINAL PRINTER DVR. (24K)	
20209-60001-0		DAC LIBRARY	
29103-60001-A		SYSTEM CRUSS LOADER (SXL)	
29103-60119-B		BCS GENERATOR (SXL=BCSGN)	
92401-60001-A		THERMOCOUPLE LINEARIZATION PACKAGE	
92402-60201-A		HUMIDITY PACKAGE	
92403-60001-A		STATISTICS PACKAGE	
92404-60001-A		CUDE CONVERSION PACKAGE	
92405-60001-A		CRUVE FITTING PACKAGE	
92406-60001-4		THTERPOLATION PACKAGE	
92407-63001-A		INTEGRATION PACKAGE	
92409-60001-8		HP7210A PLOTTER LIBRARY	
09610-60017-A		ISA FORTRAN	
09610-60018-A		TABLE GENERATOR	
RACINCORNICAN		TADES GENERALON	

09610-60019-B 09610-60024-B 20810-60001 24150-60001-0 20072-60001-C 20075-60001-D 20077-60001-B 20337-60001-E 20338-60001-D 20339-60001-B 20341-60001-B 20344-60001-A 20348-60001-C 20349-60001-D 20411-60001-8 20429-60001-C 20430-60001-B 20436-60001-A 20530-60001-D 20583-60001-C 25154-60008-B 29005-60001-C 29706-60001-A 29023-60001-A 29024-60001-B 29025-60001-A 29026-60001-A

02313-62001-A

EVENT SENSE INTERRUPT HANDLER EVENT SENSE RTE/DOS PLOTTER LIB RTE/DOS PELOC. LIB. NON-EAU VERIFY: DAG AXEPT VERIFY: 2311A SUBSYS. (5510 A-D) 2312A SUBSYSTEM VERIFICATION TEST DIAG.: 126048 DST TEST: 2310C SUBSYSTEM TEST: 2310A/B SUBSYSTEM VERIFY: 2912 SCNR/DVM TEST DIAG.: 10-BIT A-TO-D CARD 125644 DIAG.: 40-BIT POS. TRUE OUTPUT REG. VERIFY: 2911 SCNR/DVM TEST TEST: KENNEDY 1406/1506 MAG TAPE DIAG.: 2912A PRUGRAMMER CARD DIAG.: 2402A PROG. DATA INTERFACE DIAG.: DVS PROGRAM CARD 12661A VERIFY: 2321A SUBSYSTEM (3450/2911 CALIBRATION: 2311A (WITH TTY) 7970 9-TRACK DUMP/VERIFY PROGRAM DIAG.: 12665-69001 INTERFACE DIAG.: 12813-80001 INTERFACE DIAG.: 12772 COUPLER MODEM INTERF. DIAG.: 12773 COMPUTER MODEM INTERF VERIFY: HP 23138 DUAL DAC DIAG.: 40-BIT GND. TRUE DUTPUT REG VERIFY: FOR 2313B SUBSYSTEM

documentation

The following tables list all currently available HP 9600/9700 software manuals. This list supersedes the previous list in the **Communicator**. Copies of manuals and update packages can be obtained from your local Sales and Service Office. The address and telephone number of the office nearest to you are listed in the back of all reference manuals.

Customers in the U.S. may also order directly by mail. Simply list the name and part number of the manuals you

need on the Corporate Parts Center form supplied at the back of the **Communicator**. If you require an update package only send your request to:

Software/Publications Distribution 11000 Wolfe Road Cupertino, Ca. 95014

9600/9700 SYSTEM MANUALS

PART NUMBER	MANUAL TITLE	PRICE	DATE	UPD	ATE
02005-90001 02320-93002	Real-Time Executive Software System RTE System Driver DVR76 for HP 2320A Low Speed Data Acquisition Subsystem Programming and Operating Manual		10/01/71 08/03/74		
02321-93001	RTE System Driver DVR74 for HP 2321A Low Speed Data Acquisition Subsystem Programming and Operating Manual	1.00	08/30/74		
02891-90014 09600-93010	RTE 2891A Card Reader Driver (DVR11) RTE System DVR11 for HP 2892A Card Reader Programming and Operating Manual	1.00	04/ /71 08/03/74		
09601-93007 09601-93009 09601-93014	RTE Device Subroutine for HP 5327A/B-H48 Counter RTE Device Subroutine for HP 5326A-H18 Counter RTE System Driver DVR15 Mark Sense Card Reader Programming and Operating Manual	2.50	12/ /74 12/ /74 08/30/74		
09611-90009 12665-93001	9611A Operating 406 Industrial Measurement and Control System RTE System Driver DVR65 for HP 12771A Computer Serial Interface Kit	1.00	04/17/75 08/30/74		
12989-99001 25117-93003	RTE System Driver DVA 15 for Card Reader Punch Subsystem 2894 RTE System Driver DVR24 for HP 7970 Series Digital Magnetic Tape Unit		01/25/75 08/30/74		
29003-93001	RTE System Driver DVR66 for HP 12772A Coupler Modem Interface Kit Programming and Operating Manual	1.00	08/30/74		
29003-93003	RTE System Driver DVR66 for HP 12770A Coupler Serial Interface Kit Programming and Operating Manual	1.00	08/30/74		
29009-93001 29013-90001 29014-90001 29015-90001	RTE System Driver DVR62 for HP 23138 Subsystem DVR31 RTE Moving Head Driver Moving Head Real-Time System Generator Fixed Head Real-Time System Generator		08/30/74 02/01/73 04/01/72		
29016-90002 29016-90003	RTE Scheduler Real-Time Input/Output Control		09/01/72 09/01/72		
29022-90001 29028-95001 29029-91001	Real-Time Relocating Loader RTE HP 2610A/2614A Line Printer Driver Real-Time Executive Multiple-Device System Control Device (DVR00) Program Listing	1.50	06/01/73 10/31/72 09/ /72		
29029-95001	Real-Time Executive System Driver DVR00 for Multiple Device System Control Small Programs Manual	1.00	10/10/72	03/	/75
29033-98000 29100-93001	Real-Time Executive File Manager System RTE System Driver DVR40 (29100-60041) for HP 12604B Data Source Interface Programming and Operating Manual		03/01/73 08/30/74		
29100-93003	RTE System Driver DVR61 for HP 6940A, 6941A Bidirectional Multiprogrammer Programming and Operating Manual	3.00	08/30/74		
29101-93001 91060-93005	RTE Core-Based Software System Users Manual RTE Driver for X-Y Display Storage Subsystem (HP Model 1331C-016) Programming and Operating Manual		08/0 1 /73 08/15/74		
91062-93003 92001-93001 92002-93001	Real-Time Executive System Driver for DVM/Scanner Subsystem Real-Time Executive II Software System RTE Batch-Spool Monitor Programming and Operating Manual	10.00	08/01/74 01/ /75 02/ /75	05/	/75
92200-93001 92200-93005	RTE System Driver DVR12 for HP 2607A Line Printer Programming and Operating Manual Real-Time Executive Operating System Drivers and Device Subroutine		08/30/74 11/15/74		
92202-93001	Manual RTE System Driver DVR23 for HP 7970 Series Digital Mag Tape Units		08/30/74		
93005-93005 93513-90002	Programming and Operating Manual Thermal Line Printer Subsystem for Driver DVR00 (RTE) RTE System Driver DVA 76-DVR40 for 2801 Quartz Thermometer Subsystem		12/20/74 04/30/75		
	Ottoayatom				

SOFTWARE INPUT/OUTPUT SYSTEM MANUALS

PART NUMBER	MANUAL TITLE	PRICE	DATE UPDATE
32.00 000.2	HP 2605A Console Printer Driver	\$ 1.00	3/72
	Teleprinter Driver (LP Compatible) Manual	1.00	8/73

PART NUMBER	MANUAL TITLE	PRICE DATE UPDATE
02762-90002 02892-90003 12602-90022 12653-90004 12845-90005 12987-90006 13022-90010 13029-90010 5950-9276 5951-1374 5951-1390	HP 2762A Terminal Printer Driver HP 2892A Card Reader Driver Mark Sense Card Reader Drivers HP 2767 Line Printer Driver HP 2610A/2614A Line Printer Driver HP 2607 Line Printer Driver HP 7970 Magnetic Tape Unit Driver Magnetic Tape Driver (7-Track) SIO Drum-Disc Software Input/Output System Configuration Subsystem Operation	1.00 5/73 1.50 6/72 1.00 6/70 1.00 9/70 1/73 1.00 2/74 5.00 11/73 1.00 2/72 1.00 2/72 1.00 2/70 1.00 7/74 2.00 10/74

BASIC CONTROL SYSTEM MANUALS

PART NUMBER	MANUAL TITLE	PRICE	DATE	UPDATE
02100-90073	HP 2605A Console Printer Driver	\$ 1.00	3/72	6/72
02116-9017	Basic Control System Manual	8.50	12/71	
02762-90003	HP 2762A Terminal Printer Driver	1.00	5/73	
02892-90004	HP 2892A Card Reader Driver	1.50	6/72	
12602-90021	Mark Sense Drivers	1.00	6/70	
12653-90005	HP 2767 Line Printer Driver	1.00	10/70	
12845-90004	HP 2610A/2614A Line Printer Driver	1.00	6/72	
12987-90008	HP 2607 Line Printer Driver	5.00	12/73	
13023-90010	HP 7970 Magnetic Tape Unit Driver	1.00	5/74	
13026-90010	Magnetic Tape Driver (7-Track without DMA)	1.00	5/71	6/72
13027-90010	Magnetic Tape Driver (7-Track with DMA)	1.00	5/71	6/72
5951-1388	Generating HP Basic	1.00	5/71	
5951-1391	Basic Control System	1.50	10/74	

training schedule

The schedule for training courses related to HP 9600/9700 systems is presented below. Included are courses scheduled for the next three months (October through December).

COURSE NUMBER	COURSE TITLE	COURSE LENGTH	DATES	LOCATION
SOFTWARE COUF	RSES			
22965A	Real Time Measurement & Control	10 Days	Oct 6-17 Oct 6-17 Nov 3-14 Nov 3-14 Dec 1-12 Dec 8-19	Cupertino Rockville Cupertino Rockville Cupertino Rockville
22966A	RTE Operating System	5 Days		
	This course is separately available as a c 22965A Real Time Measurement & Cor			the two week
22967A	Batch Spool Monitor	3 Days		
	This course is separately available as a 3 of the 22965A Real Time Measurement			ne second week
22968A	Measurement & Control Subsystem	2 Days		
	This course is separately available as a 2 of the 22965A Real Time Meausrement			e second week
22969A	Distributed Systems	5 Days	Nov 17-21 Dec 15-19	Rockville Cupertino
22950A	2100 Minicomputer Assembler	5 Days	Nov 17-21 Dec 1-5	Cupertino Rockville
22959A	21MX Minicomputer Assembler	5 Days	Oct 20-24 Oct 20-24 Nov 17-21 Dec 8-12	Cupertino Rockville Rockville Rockville
22974A	Minicomputers in Manufacturing	2 Days	Oct 16-17	Cupertino
			Nov 24-25	Cupertino
HARDWARE COU	RSES			
22940A	2100A Operations & Maintenance	10 Days	Oct 6-17 Nov 3-14 Dec 1-12	Cupertino Rockville Cupertino
22941A	21MX Operations & Maintenance	5 Days	Nov 17-21 Dec 15-19	Cupertino Rockville
22942A	7900A Operations & Maintenance	5 Days	Oct 20-24 Dec 8-12	Cupertino Cupertino
22944A	7970E Operations & Maintenance	5 Days	Nov 3-7	Cupertino

featuring -

the HP contributed software center

The Contributed Software Center is composed of Hewlett-Packard's three contributed libraries; the 3000, the 2000 BASIC and the 2100-21MX. The Center serves as the administrator for the libraries, making a variety of computer programs available to all system users. Software is submitted to the Center which then prepares it for distribution. The preparation includes indexing programs according to their use or function, and pricing programs to cover costs. The Center also publishes library catalogs or handbooks which contain abstracts and/or documentation for all currently available programs.

Contributed software is written by users of HP systems and submitted to the Contributed Software Center for inclusion in the appropriate library. These programs range from complex data communications packages to educational games and apply to a wide range of HP systems. Before writing a program for your particular application, scan the catalogs or handbooks containing information on programs written for the system you are using. Some programs can be used without modification while other programs serve as a starting point for developing special purpose software.

New programs are welcome for consideration as entries to the 3000, 2000 BASIC, and the 2100-21MX Contributed Library. It is HP's opportunity to expand communication among HP computer system users. Minimum submittal requirements are: (1) machine readable source paper or magnetic tape (documentation should be contained in code when possible), (2) a typed and reproducible program documentation form (these forms are printed in contributed program catalogs and are also available on request from the Center), and (3) a contributed program library disclaimer.

All program packages submitted to the Center should be wrapped securely and sent to:

Hewlett-Packard Contributed Software Center 11000 Wolfe Road Cupertino, California 95014

Contributed software is checked by HP personnel; however it is impractical to test programs under all circumstances. Hewlett-Packard makes no warranty expressed or implied and assumes no responsibility in connection with the contributed program material. However, if you encounter an error, software report forms are supplied with library handbooks and catalogs. Fill them out and forward them to the Center.

Due to the rapid growth of library contributions it has been necessary to place an emphasis on including only programs of widespread usefulness. A Program Review Committee screens new submittals to determine this particular requirement.



HP 2000 BASIC CONTRIBUTED LIBRARY

This is the largest of the three libraries, cataloging over 800 programs. Library programs have been collected over a period of years and some of the earlier programs were written for a "single-terminal" BASIC system. In many cases slight modifications in coding are required to develop your own special-purpose software.

Programs written in BASIC are documented in 5 volumes, and an addendum, plus additional user manuals for certain individual programs. Each volume has a corresponding mag tape which contains the software. The volumes are organized according to subject classifications. You may wish to order several or all volumes. A direct mail order form included at the end of this publication may be used for domestic U.S.A. orders only, or contact your local HP sales office.

Volume I (100) Data Handling

(200) Testing, Debugging and Programming Aids

Order Numbers:

Volume I (documentation) - 36000-91001,

(Mag Tape) * - 36000-10001,

\$25

Volume II (300) Math and Numerical Analyses

(400) Probability and Statistics

(500) Scientific and Engineering Applications

Order Numbers:

Volume II (documentation) - 36000-91002, \$10

(Mag Tape) * - 36000-10002,

\$25

Volume III (600) Management Sciences and Operations Research

(700) Business and Manufacturing Applications

Order Numbers:

Volume III (documentation) - 36000-91003,

\$10

Mag tape, * - 36000-10003, \$50

Volume IV (800) Education

Order Numbers:

Volume IV documentation, 36000-91004, \$15 Mag tape* 36000-10004, \$50

Volume V (900) Games

Order Numbers:

"What to do After You Hit Return", 36000-91005, \$6.95 Mag tape* 36000-10005, \$25

Addendum to Volumes I-IV

Order Numbers:

Addendum documentation, 36000-92001, \$15 Mag tape* 36000-10006, \$50

Volume V, the games book, "What to do After You Hit Return" is a joint publication with the Peoples Computer Company located in Palo Alto, California.

*800 BPI (1600 BPI magnetic tapes are also available upon request).

HP 2100/21MX CONTRIBUTED LIBRARY

The 2100-21MX Contributed Library catalogs over 500 programs written in Assembly, Microprocessor Assembly, FORTRAN, and ALGOL. These contributed programs apply to a wide variety of systems based on the 2100-21MX series computers. The systems range from a CPU and teleprinter to a large disc-based configuration with a variety of computer peripherals and digital input/output instrumentation.

All currently available programs are listed in the 2100/21MX Contributed Library Program Catalog, order

number 22999-90040, priced at \$5.00. Unlike the HP 2000 BASIC volumes, complete documentation for each program is not in the catalog. Documentation software, and the catalog must be ordered through your local sales office or by using the Direct Mail Order form. Software abstracts of the programs which contain a brief description of the programs, any hardware requirements beyond the minimum system, and the source language are included in this catalog. Also included in the catalog is a price list which lists all available software options. A cross reference index in the catalog indexes programs by key words, and a classification code index lists all programs by major classification codes.

HP 3000 CONTRIBUTED LIBRARY

This is the newest of the three contributed libraries. It was started several years ago but is now being reorganized to more closely fit the needs of the 3000 system user. Currently there are approximately 60 programs which will be included in the new HP 3000 Contributed Program Catalog scheduled to be released in November. The number used to order this catalog will be printed in the **Communicator** when it's available.

The distribution of the 3000 Contributed Library will be on magnetic tape only. Distribution is *not* by individual program. The requestor will receive all contributed software accumulated to date. When the library reaches a size that exceeds one 1200 foot reel of tape, the library will be available on a volume basis.

A Contributor Guide containing instructions for contributing to the 3000 Library and a contribution form is now available as order number 5952-5564. This guide can be ordered from the Corporate Parts Center. There is no charge for the Contributor Guide.

The HP 3000 contest is in full swing. Don't forget, if you would like to have a chance to win an HP-65, and share your programs with other 3000 system users, . . . send in those entries. Contest rules and deadlines are explained in the August 15th issue of the **Communicator**.

Brenda Mapp HP Cupertino

software tips

TIP ON USING THE HP 3000 TEXT EDITOR

Question! How do I list the contents of Z?

Answer! Use Q #Z::#

:FILE L;DEV=LP :EDITOR *L

HP32201A.4.02 EDIT/3000 WED, SEP 10, 1975, 4:26 PM /Z::=
ENTER Z::=

Z CAN CONTAIN ANY "TEXT", CHARACTERS, OR COMMANDS

Z CAN CONTAIN ANY "TEXT", CHARACTERS, OR COMMANDS

Remember any special character except -+/ ().,; ' & can be used to delimit strings.

If Z contains the delimiter the display will only be up to the delimiter.

/Q"Z::" Z CAN CONTAIN ANY /E

END OF SUBSYSTEM

Dick Sleght HP Cupertino

RETRIEVING EDITOR WORK FILES AFTER A SYSTEM CRASH

As most 3000 users know by now, the EDIT/3000 subsystem saves the contents of the user's work area in a file generally named Kdddtttt where ddd is the day of the year and tttt is the time. When the system crashes or the user aborts the EDIT/3000 subsystem, this "k" file is saved in an attempt to preserve the user's work.

However, the various types of system crashes possible makes it difficult to predict the exact state of the work file. Forward and backward pointers are stored in the file and if a block was not yet updated when the crash occurred, the pointers may be invalid.

There are certain techniques that *may* help you recover all or most of your work files. Follow this sequence of steps after you have logged on to the system.

- a. Identify the workfile with a : LISTF ,2 command.
- b. Enter the EDITOR.

- Activate the file as a workfile using the TEXT command.
- d. Assure yourself that the workfile belongs to you and that its linkages are intact in both the forward and backward directions. LIST ALL can be used to check the forward pointers. To check the backward pointers, SET TIME equal to the number of records in the file then use WHILE FLAG; LIST *-2.
- e. If the forward and backward are intact, KEEP the file (do not use KEEPQ).
- f. TEXT your workfile into the EDITOR; it should be in good order.


Suppose, however, at the time of the crash, the last block (containing pointer information) was not written out. The LIST ALL fails near the end of the file. One solution might be to do a partial KEEP: that is, KEEP with a range that ends just before the line that couldn't be listed. Then TEXT the file in and fix up last lines. Another possibility (providing it's not essential to preserve your line numbers) would be to HOLD the lines that are OK, do a DELETE ALL (this is important), and then ADD from the HOLD file. This will set up a new work file and the lines will be renumbered.

In the case where backward pointers are correct but the forward pointers are not, do a FIND LAST (if possible), or whatever you can do to get to the end of the file. Then set TIME equal to the number of records in the file and use the following:

/W /FQ * /BEGIN /HQ*,APPEND /FQ*-1 /END

This will store the records in the HOLD file in reverse order. Then DELETEQ ALL and ADD from the HOLD file. The file will be in reverse order and repeating the process will restore it to its original form.

When there's a "hole" in the file, that is, a few lines in the middle of the work file are not accessible, a partial keep (i.e., KEEP using a range) of the beginning part and then



the end part can help save most of the file. (Similarly, multiple KEEP's using ranges can help get around multiple "holes." Do a TEXT of the first part kept and then JOIN the other part(s). A key point to keep in mind is that an ADD after a DELETE ALL will set up a new work file; a TEXT command always sets up a new work file.

Madeline A. Lombaerde HP Cupertino

LOGICAL VAR -- SLES IN BASIC/3000

It is sometimes convenient to READ files containing logical data with the 3000 BASIC Language, although it does not support this variable type.

Limited support is afforded by the following user-function which converts a logical number, READ into an integer variable, to floating point.

DEF REAL FNL (INTEGER X)
REAL Y
IF UND (X) THEN RETURN 32768
Y = X
IF Y < 0 THEN Y=Y + 65536
RETURN Y
FNEND

Cliff Jager HP Cupertino

SPOOLING AN 1308 MANAGEMENT NOTES

This is the second in a series of separate articles related to Spooling and Job Management. The first article titled "User Facilities" was published in Issue 2 of the **Communicator**.

The subject of the third article will be Installation Management. Covered in this article are Console Commands and Device Operation.

Installment 2: Console Commands and Device Operation

1. Console Commands

1.1 = ABORTIO - for Deallocation

See Note 2.5.3.

1.2 = ALTFILE - Changing Output Priority

When the output priority and/or device of an output spoofle is changed, the spoofle is placed as the last spoofle among all those of the new priority and/or device. For example, =ALTFILEing an output spoofle's OUTPRI to its current value will result in placing it at the end of its current priority group.

1.3 =ALTFILE - Changing Number of Copies

When an OPENED, output spoofle's NUMCOPIES is =ALTFILEd, the new value may be overridden by a higher value supplied by a subsequent re-allocation (FOPEN) by the job/session.

1.4 = DOWN - for Deallocation

See Note 2.5.2.

1.5 = JOBFENCE/=OUTFENCE - Following WARM-START

See Note 3.3 of Installment 3 in the next issue of the **Communicator.**

1.6 =LIMIT - Limiting Job/Session Concurrency

See Note 5 of installment 3 in the next issue of the **Communicator**.

1.7 = LOGOFF - Comparison to Version B

In MPE C the =LOGOFF command operates somewhat differently than in MPE B. The current =LOGOFF console command is equivalent to a =LIMIT 0,0 followed by an =ABORTJOB for all executing and suspended jobs/sessions. This does not guarantee that no one will be able to logon to MPE since system managers and system supervisors can specify HIPRI.

1.8 =SHOWIN/=SHOWJOB/=SHOWOUT - Status Displayed

These console commands display information reflecting the status at the time the command was accepted: not at the time the information is printed.

1.9 =SHOWIN/=SHOWOUT - New Options

A new qualifier option was added to the =SHOWIN and =SHOWOUT commands that is not in the manual:

SP – specifies to only display spoofles.

1.10 =SHOWOUT - Displaying Classes

When a device class is specified with the DEV= keyword of =SHOWOUT, spoofles destined for that particular class are displayed in addition to those destined for a specific device in the class. Spoofles destined for other classes will not be displayed even for classes which overlap or are a subset of the original class specification.

1.11 =SPOOL - Controlling the ACTIVE Spoofle

When applying an =SPOOL directive to the ACTIVE spoofle, care must be taken that it is still ACTIVE when the command is executed: a subsequent spoofle may have become ACTIVE by the time the carriage return is entered on the console. In the case of input, the problem is compounded because the spooler's reads are buffered, so that you may actually be affecting the previous spoofle. As a practical remedy, it is suggested that the spoolee be placed off line (and, for input, wait a short period of time) before issuing the command.

1.12 =SPOOL - New Option

A new ACTIVE spoofle option is in the output version of the =SPOOL command that is not in the manual:

RESET – specifies that outputting of the ACTIVE spoofle is to be discontinued by returning it to the READY state without deferring it. Unless there is another READY file of equal or higher priority, it will be restarted immediately. This option is useful when paper re-alignment is required (see Note 2.4), or when the output spoolee breaks down during output.

1.13 =SPOOL - OPENQ/SHUTQ Explanation

The MPE C manual does not include an explanation of the OPENQ and SHUTQ options of =SPOOL. The following paragraph should be inserted in section 6-17 of the MPE Console Operator's Guide following the description of the DEFER option:

Virtual Access Control — The above six directives control the spoolers and the spoofles on which they operate. The operator can enable/disable the users' ability to generate output spoofles for each spoolable output device independent of the spooler's ownership of the device. Thus, "output queuing" can be enabled for a device that is not presently owned by a spooler. Conversely, an

output spooler can be processing a queue of READY spoofles while generation of new spoofles for that device is barred.

1.14 =SPOOL - Deferring ACTIVE Spoofles

When an ACTIVE spoofle is explicitly deferred with the =SPOOL command, the *devicefileid* is not displayed. Since it must be known in order to "undefer" the spoofle, it should be obtained by using =SHOWOUT or (preferably) by actual examination of the header or trailer after the command is issued.

1.15 =SPOOL — Command Rejected for "Available" Input Device

See Note 2.5.

2. Device Operation

2.1 Operator Device Assignment

2.1.1 "Unanticipated" Allocation Requests

Unanticipated allocation requests can be understood by analyzing the requestor's allocation request. See Notes 3.1 and 3.2 of installment 1 in the previous **Communicator.**

2.1.2 Allocation to Partially-spooled Classes

When a class is configured such that some devices in it are spooled and some aren't, NEW allocations will prefer available real devices to spooled devices.

2.1.3 FORMS Allocations

When a spooler requests device assignment in a class for a spooled FORMS file, and another spoolee is chosen, the file is placed at the end of the priority group in the new spoolee's READY queue. This is similar to the action taken by =ALTFILE, see Note 1.2.

2.1.4 Spooler Selection on FORMS Device

The determination of where to print which spoofle is made without regard to whether FORMS are currently mounted on any device. Specifically, the operator may be asked to mount standard forms on a device currently carrying FORMS even though another acceptable spoolee is available. If the file is class-destined, then the operator can, of course, redirect the spoofle to another ("unFORMSed") printer.

2.2 Headers and Trailers

2.2.1 No Trailer

A trailer will not appear with an output line printer or card punch file if:

- a. The system crashes prior to printing the trailer.
- b. (If spooled) A spoolee (device) error is detected. (See also, Notes 2.3 and 2.4)

2.2.2 Card Punch Headers and Trailers

Card punch files are bounded by headers and trailers. These cards can be distinguished when thumbing through the punched output by their trailing "3 stripes" (12, 8, 3 punch; ASCII period). Further information is provided by preceding these stripes with the numeric part of the generating job/session's *jobnumber*; each digit appearing in seven contiguous columns for ease in identification without interpreting the card. This is preceded by the full *jobnumber*, the *devicefileid*, and filename, which can be read by interpreting the card.

2.3 "Program-generated Spoofle Errors"

Certain illegal FWRITE and FCONTROL controls are detected by the I/O driver rather than the file system. These are returned as I/O errors. When a device is not spooled, such I/O errors are returned immediately to the program. When the device is spooled, however, no error is returned. Rather, the I/O error is returned to the spooler when the file is output. Such "programgenerated" I/O errors appear as the following console message which should be added to the MPE Console Operator's Guide:

SP#dn/#0devicefileid DEFERRED, SPOOLEE IO ERROR. The output spooler on logical device number *Idn* has deferred the spoofle with device file identification #0devicefileid, because the spoofle contains a request for an operation which is rejected as invalid by the spoolee or its I/O driver.

2.4 Action on Spoolee I/O Errors

It should be noted that when a spooler detects an I/O error on the spoolee, its action is equivalent to:

=SPOOL Idn, STOP, RESET, OPENQ

That is, the queue is not SHUT, thereby allowing spooled access to the device.

2.5 "Hung" Devices

It may sometimes appear that a card reader, line printer, or other device becomes "hung-up"; either unavailable to console commands (e.g., =SPOOL, =DOWN) or nonresponding to an I/O request. =SHOWDEV is useful in determining the status of a device. If it displays "AVAIL", then device ownership is not the problem. These occurrences can often be minimized by adhering to some simple operational procedures:

2.5.1 Card Readers — Physical End-of-File

The card reader EOF button causes the requestor to receive a physical end-of-file indication following the last card. (The 2894 Printing Reader/Punch does not have an EOF button but a card containing :EOF: in

columns 1-5 will perform the same function.) For system requestors, such as spoolers and DEVREC, this indicates that the entire input stream is completed; it also serves as a delimiter for user requests. Using the card reader EOF to delimit input is strongly encouraged for the following reasons.

2.5.1.1 EOF for Nonspooled Card Readers

When a nonspooled, accepting card reader is not allocated to a user, MPE's device recognition facility (DEVREC) is responsible for scanning for a legitimate :JOB or :DATA command. DEVREC stops reading only when it detects a physical end-of-file (see above) or an I/O error. The device will not be available for operator allocation, =SPOOL, =DOWN, etc. until DEVREC receives this end-of-file (or an error). The indication that DEVREC owns the device is a =SHOWDEV display of:

Idev $\begin{cases} J \\ D \\ A \end{cases}$ UNAVAIL SYS

See Note 2.5.3 for a way of clearing this situation.

2.5.1.2 EOF for Delimiting JOB Decks

It is good to use card reader EOF when submitting JOB decks in order to provide a definite JOB end. A JOB's :EOJ command may be omitted or misapplied (if it is interpreted as a program's \$STDIN EOF due to omission of :EOD, for example). When this happens on a nonspooled device (without physical EOF), it will keep the device allocated to the last JOB. Even worse, when :EOJ is omitted for the last JOB on a spoolee, the JOB will not be scheduled. Physical EOF guarantees that the JOB is delimited.

2.5.2 Inoperational (Powered Off) Devices

Certain devices, when inoperational, will exhibit very anomalous behavior that can be difficult to analyze. For example, a powered off line printer can wait indefinitely for a print request to complete, or accept print requests seemingly successfully. Both these examples will occur without indication to the user or operator. For these reasons, it is important to ensure that every device is fully operational or =DOWN.

2.5.3 "Unhanging" Devices

There are several reasons that a device can become "hung". In addition to the situations described above, a device can break during the processing of a file. All those result in I/O pending on a device without it being able to be satisfied (i.e., "hung"). In order to overcome these situations, =ABORTIO should be used in order to reject all currently pending requests. This will normally cause the requestor to abort the operation. For example, DEVREC will release the device. Thus, =ABORTIO can be used to get the device deallocated by rejecting pending I/O. If the device is broken, it's best to =DOWN the device before issuing the

=ABORTIO. Although the "hung" requestor may release (e.g., FCLOSE) the device on the first detected error, succeeding I/Os may be issued by other deallocate functions ignorant that the operator is trying to release the device because it is non-responding. Therefore, =ABORTIO may have to be issued several times before the device is released; if it was =DOWNed, the down message will be printed when it is fully deallocated. As an example of "clean up" I/Os, consider a JOB's nonspooled \$STDLIST line printer failing. =ABORTIOs will have to be issued for the hung request, but also for all the JOB termination messages that are attempting to be printed.

2.6 Paper Realignment on Spooled Line Printers

When line printer re-alignment is required on a spooled line printer (e.g., bad placement following paper out), the following can be performed:

- Manually reset the printer. This is a good policy whenever you wish to stop a device quickly while you fumble with the correct command.
- b. =SPOOL Idev, WAIT, RESET

This WAITs the spooler so that paper can be realigned while "backspacing" the file.

- c. Correct the alignment. This may be a simple matter of adjusting top-of-form with a page eject.
- d. Ready the printer.
- e. =SPOOL Idev, RESUME

This restarts the spooler.

If the file contains ejects, it will soon fall into alignment by itself. If it doesn't, the correct alignment must be done visually/manually as the file is being printed. In this case, nothing may be done at step c except to allow the spooler to "backspace" the file.

Look for the article on Installation Management in the next issue of the **Communicator**.

bulletins

HP 3000 SOFTWARE POCKET GUIDE

A new *HP 3000 Software Pocket Guide* is now available. The manual is ideal for reminding users at the terminal of correct command syntax and special debugging features. This document replaces and expands the *HP 3000 Software Reference Card*, and includes the syntax for:

- All MPE Commands (User, System Manager and Supervisor, and Console Operator).
- All file system and most other intrinsics.
- MPE error numbers and their meanings.

- Commands for using the 2780/3780 Emulator, EDIT/3000, FCOPY/3000, and DPAN/3000 (Dump Analyzer).
- Compiler Subsystem Commands.
- HP 3000 Instruction Set
- Other useful information.

The manual is 130 pages long, fits in a pocket, and sells for \$3.50. The HP part number is 03000-90126.

Dix McGuire HP Cupertino

software updates



MPE 32000C.00.08

This note, along with the August MIT, Date Code 1537, comprises the official release of MPE 32000C.00.08.

1. Module Changes CO.0X

INITIAL	0	Х		X	х		Х	Х
SYSDUMP	1	Х	Х	Х		Х		Х
SEGPROC		Х	X			Х		

2 3

TIVITIAL						_		-	_
SYSDUMP	1	Х	Х	X			Х		Х
SEGPROC	2	X	Х				Х		
SEGDVR	3								
DISPATCH	4			X			X		
LOAD	5		Х		l	l		L	
MAPP	6					X			
UCOP	7	Х				_			
DEVREC	8							L	
PROGEN	9	Х							Х
ININ	10					X		Х	
EXIN	11	Х	X	X	_	X	X	Х	
LOG	12	Х		L		_			
IOPTRD0	13								
IOPTPN0	14						X		X
IOPLOT0	15								
IOMDISK0	16			X				X	X
IOFDISK0	17			X				X	Х
IOTAPE0_	18				X	_			X
IOLPRT0	19					L_			
IOCDRD0	20		Х				X		
IOCLTTY0	21					_		L_	
IOTERM0	22					_			
IOCDPN0	23					_			
10PRPN0	24					N	X		
IOREM0	25	L_							
IOBSC0	26								
IOMDISK1	27	X		N				X	X_
PFAIL	30			Х	X	Х			
FILESYS	50	Х	Х	X	X	Х	X	X	X
COMMINT	51	X		Х			X		
STORE/RESTORE	52			X		X			Х
DIRC	53				L				
ALLOCATE	54		X		X				Х
DISKSPC	55	Х							
MMCORER	5 6						X		X

1 2 3 4 5 6 7 8

MMDISKR	57								
ABORTRAP	58						X	X	
MESSAGE	59				I			X	
CROUTINE	60			Х	X				
IOUTILITY	61	Х		Х	X			Х	X
TTYINT	62		Х	X	X			X	
PCREATE	63	X							
MORGUE	64			X					
PROCMAIL	65	Γ							
PINT	66						X		Х
DATASEG	67	X							
IOPM	68		Х			X			
CHECKER	69		Ι					<u>l</u>	
UTILITY	70	X	X	X		X			
SEGUTIL	71	X	[X				X	
LOADER1	72		X	X					X
RINS	73						X		
JOBTABLE	74	X							
DEBUG	75	X		T					
NURSERY	76			X	Ī.,	I			
SYSDPLY	77	I					X		
FIRMWARESIM	78	X							
SPOOLING	79			X	X			X	X
SPOOLCOMS	80	X					X		X
MESSAGE CAT				X			X	X	X

- 2. Problems Solved in MPE C.00.08
 - a. A test is now made to prevent headers, trailers, and alignment records from being printed beyond the configured record width of the line printer. Formerly, 132 characters were printed regardless of record width.
 - When using the paper tape punch in binary mode, the driver will no longer append a carriage return and line feed to each record.
 - A multiprogramming error that gradually locked out terminals has been fixed.
 - d. A problem whereby an S10 device in DRT 4 prevented the system from running has been fixed.
 - e. :STORE and :RESTORE have been modified so that, if a stack overflow occurs when they are being executed via the COMMAND intrinsic, the user's program will be aborted instead of causing a SYSTEM FAILURE #030.
 - A multiprogramming error that caused a terminal to be locked out after an abort has been fixed.

- g. A problem that caused an "STT UNCALLABLE" abort when using a privileged, uncallable control Y procedure has been fixed.
- 3. Enhancements to MPE C.00.08
 - a. =BREAKJOB/=RESUMEJOB Commands

Two new console operator's commands have been added to allow suspending and resuming jobs:

=BREAKJOB #J*jnum* to suspend an *Executing* job

=RESUMEJOB #J*jnum* to resume a *Suspended* job

Where jnum is the MPE assigned job number.

An *INVALID* message will be returned for any of the following reasons:

- 1. Trying to break an introduced, suspended, waiting, or completed job.
- Trying to resume an introduced, executing, waiting or completed job.
- 3. A syntax error in either command.
- 4. A request to break or resume any session or a nonexistent job.

Any executing job may be suspended, including spooled and streamed jobs. A job that is holding a critical system resource, such as a SIR, will be allowed to continue running until it releases the resource, at which time it will be suspended.

All commands that normally function on, or pertain to executing jobs, such as =ABORTJOB, will be operative on suspended jobs.

If a request is made to suspend a job that owns a non-sharable device, such as a tape drive, a console message will be issued to inform the operator that the job owns the device. Up to ten non-sharable devices can be listed. The operator may then decide if the job should be allowed to run until it releases the devices, or if it should be aborted.

When a suspended job is resumed, it will continue execution as if it had never been suspended. No message is issued when a suspended job is resumed.

A fourth job state, SUSP, has been added to the SHOWJOB listing. This job state identifies jobs that have been suspended with the =BREAKJOB command. SUSP may also be used as a qualifier in the SHOWJOB command. For example, =SHOWJOB SUSP will display all suspended jobs present in the system.

b. Segmenter Error messages

The Segmenter subsystem has been revised to make its error messages more meaningful. The syntax adopted, as well as the actual error messages are described under section 5 of this article.

c. Magnetic Tape Read Error Recovery

A new algorithm has been implemented for retrying tape read errors. This technique has proved significantly more successful in recovering tape read errors on marginal tapes than the previous method. The new algorithm will retry ten times and then begin backspacing and forwardspacing up to ten records retrying the read ten times after each backspace and forwardspace operation

d. Protected Tracks on 7905 Discs

The driver for the 7905 disc has been modified to protect vital system information on the disc. An attempt to write on a protected track will cause a SYSTEM FAILURE #053. For system discs the protected tracks are 0 through 29 except tracks 1 and 18. For user discs, only track 0 is protected.

e. :STORE and :RESTORE Enhancements

A new optional parameter, FILES=maxfiles, has been added to the :STORE and :RESTORE commands. This parameter allows the user to specify the maximum number of files to be stored or restored. If omitted, the value 2000 is used by default. This parameter is used to determine the size of the command's internal work files, CANDIDAT, GOOD, and ERROR. For syntax details, see section 5 of this article.

4. Known Problems in MPE C.00.08

- Closing a tape file with NO REWIND is not implemented.
- FSPACE spaces tape files by blocks rather than by records.

- c. Chained SIOs on magnetic tape do not perform correctly, causing transfer of blocks larger than 4096 words to fail if the record format is variable or undefined.
- d. The character ":" is treated as an EOF on \$STDINX.
- e. The commands: LISTACCT, LISTGROUP, and LISTUSER can lock the directory indefinitely if the output is written to magnetic tape and the tape is not ready.
- f. Input arguments to the intrinsic BINARY of 65536, 65537, 65538, and 65539 fail to return overflow.
- g. If the FORMSG parameter of FOPEN begins on an odd byte boundary, the preceding byte is also printed.
- h. Lower case :eod is not recognized as an end-of-file on data accepting devices.
- Issuing a :DEALLOCATE command for a non-existent program file returns an ERR 217. The error should be ERR 217,52. The 52 is the file system error number returned from FCHECK.
- DEBUG break points cannot be set in dynamically loaded procedures except by specifying the physical CST numbers.
- k. When DPAN finds that the PCB table has been filled, it prints the erroneous messages "INVALID FIRST UNASSIGNED ENTRY" and "INVALID BACKWARD SUBQUEUE POINTER" even though there is no error in the PCB.
- . When the maximum number of open spoofles is not sufficient to handle all spooling requirements, spooled JOBs may cause endless numbers of null list files to be generated. This bug manifests itself as multiple \$STDLIST files for a single JOB, each producing only a header and trailer. If the line printer is spooled, this results in many null spoofles, each using four sectors of disc space. If the line printer is not spooled, these null spoofles will begin printing immediately unless the printer is not ready. In this case, the system will crash due to an IOQ overflow. If an open spoofle is closed during this resource allocation loop, the job may be launched normally. In this case, the last spoofle for \$STDLIST will be the true job listing.

This bug can be overcome by increasing the maximum number of open spoofles. The recommended value is 20, but a more exact figure can be found by examining the usage of your system. Each initial allocation (FOPEN) of a spooled device uses one open spoofle. When the file is closed (FCLOSE), the spoofle becomes unopened.

For example:

A SESSION's single access to a spooled line printer requires one opened spoofle; a spooled JOB requires at least two, one for \$STDIN and one for \$STDLIST. Each additional access to a file of device class LP requires an additional open spoofle.

One indication that the limit is being reached is allocation failures for spooled devices.

5. Documentation Changes

 a. MPE/3000 OPERATING SYSTEM REFERENCE MANUAL Part number 32000-90002

page 5-35

The syntax of the STORE command is:

:STORE [fileset]; tapefile[;SHOW] [;FILES=maxfiles]

page 5-36

After the description of the SHOW parameter, insert:

maxfiles

The maximum number of files that may be stored. If omitted, the number 2000 is used by default.

page 5-40

The syntax of the RESTORE command is:

:RESTORE tapefile[;[fileset] [;KEEP] [;DEV=device] [;SHOW] [;FILES=maxfiles]]

page 5-41

After the description of the SHOW parameter, insert:

maxfiles

The maximum number of files that is to be restored. If omitted, the number 2000 is used by default.

page 7-27

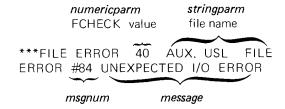
Segmenter error messages

Segmenter error messages are in the following format:



ERROR #msgnum message

The following is an example of a message containing all optional parameters:



Below is a list of the error numbers and messages for all Segmenter process errors.

	TOTAL II. STORTWING TOTAL TOTAL	
NUMBER	ERROR MESSAGE	COMMENTS
0	ILLEGAL ENTRY	Bad USL generated by compiler. <i>numericparm</i> is the decimal address of the entry in the USL.
1	ILLEGAL HEADER	Bad USL generated by compiler.
2	ATTEMPT TO EXCEED MAXIMUM DIRECTORY SPACE	USL file maximum directory size is %77777.
3	AVAILABLE DIRECTORY SPACE EXHAUSTED	USL file is too small or compiler error.
4	AVAILABLE INFO SPACE EXHAUSTED	USL file too small or compiler error.
5	USL FILE NOT DESIGNATED	Tried to -USE, -PREPARE, -NEWSEG, -LISTUSL, -COPY, -ADDRL, -ADDSL, -HIDE, -REVEAL or -PURGERBM without specifying -USL.
6	ILLEGAL USL FILE SPECIFICATION	USL file length is less than 5 records or greater than 32767 records.
7	UNABLE TO OPEN USL FILE	FOPEN failure in -AUXUSL, -BUILDUSL, or -USL. <i>numericparm</i> is FCHECK value.

NUMBER	ERROR MESSAGE	COMMENTS
8	INVALID USL FILE	File code is not USL or USL file is bad.
9	UNABLE TO CLOSE USL	FCLOSE failure during -EXIT. <i>numericparm</i> is FCHECK value.
10	UNABLE TO CLOSE SL FILE	FCLOSE failure during -EXIT or on previous SL during -SL. <i>numericparm</i> is FCHECK value.
11	AVAILABLE FILE SPACE EXHAUSTED	RL or SL file is full.
12	ENTRY POINT ALREADY DEFINED	stringparm is entry name.
13	SEGMENT CONTAINS PROGRAM UNITS OTHER THAN PROCEDURES	Outer block is present. For SPL, recompile subprogram.
14	SEGMENT REQUIRES GLOBAL STRING	FORTRAN DATA, or SPL GLOBAL or OWN variables were specified. <i>stringparm</i> is entry name.
15	SEGMENT ALREADY DEFINED	-ADDSL <i>segname</i> and <i>segname</i> already exists. <i>stringparm</i> is <i>segname</i> .
16	SL FILE NOT DESIGNATED	Tried to -PURGESL, -ADDSL, or -LISTSL with no SL file open.
17	ILLEGAL SL FILE SPECIFICATION	SL file length is less than 4 records or greater than %77777 records.
18	UNABLE TO OPEN SL FILE	FOPEN failure during -BUILDSL or -SL. <i>numericparm</i> is FCHECK value.
19	INVALID SL FILE	
20	ILLEGAL RL FILE SPECIFICATION	RL file length is less than 4 records or greater than %77777 records.
21	RL FILE NOT DESIGNATED	Tried to -ADDRL, -LISTRL, or -PURGERL without opening RL.
22	INVALID RL FILE	File code is not RL or RL file is bad.
23	UNABLE TO CLOSE RL FILE	FCLOSE failure on RL file. <i>numericparm</i> is FCHECK value.
28	PROCEDURE HAS NO USABLE ENTRY POINT	
30	UNABLE TO OPEN RL FILE	FOPEN failure. <i>numericparm</i> if FCHECK value.
32	INVALID PROGRAM FILE	File code is not PROG.
33	ILLEGAL CAPABILITY SPECIFICATION	Program capability specification is greater than the user's.
34	MORE THAN ONE EXTENT USED	Not all code is in one extent. Program will not run unless code is contiguous on disc. Build a new program file.
35	NO PROGRAM TO PREPARE	No program in USL.
36	UNABLE TO CLOSE PROGRAM FILE	FCLOSE failure. <i>numericparm</i> is FCHECK value.
37	UNABLE TO OPEN PROGRAM FILE	FOPEN failure. <i>numericparm</i> is FCHECK value.
38	DATA SEGMENT OVERFLOW	Data is greater than %37777 words.

NUMBER	ERROR MESSAGE	COMMENTS
39	TOO MANY CODE SEGMENTS	More than 255 segments.
40	CODE SEGMENT OVERFLOW	Code segment is greater than %37774.
41	STT OVERFLOW	Too many PCAL instructions. <i>stringparm</i> is entry name where overflow occurred.
42	SEGMENT HAS NO USABLE ENTRY POINT	
43	UNABLE TO ACCESS PROCEDURE	Illegal P-Label or params not matching.
44	REQUIRES PRIVILEGED MODE CAPABILITY	User needs privileged mode capability to add privileged segment.
45	ACTUAL PARAMETERS INCOM- PATIBLE WITH FORMAL PARAMETERS	(FORTRAN program) <i>stringparm</i> is procedure name.
46	PROGRAM UNIT CONTAINS FATAL ERROR	stringparm is unit name.
47	PROGRAM UNIT CONTAINS NON- FATAL ERROR	stringparm is unit name.
48	CODE SEGMENT MAY BE TOO LARGE	
60	NO OUTER BLOCK IS ACTIVE	
61	MORE THAN ONE OUTER BLOCK IS ACTIVE	
62	MORE THAN ONE OUTER BLOCK HAS ACTIVE ENTRY POINTS	
63	EXTERNAL VARIABLE NOT DECLARED GLOBAL	stringparm is variable name.
64	EXTERNAL VARIABLE INCOM- PATIBLE WITH GLOBAL VARIABLE	stringparm is variable name.
66	TOO MANY COMMON DATA LABELS	(BASICOMP or FORTRAN program) program must be re-coded.
67	COMMON DECLARED WITH DIFFERENT SIZE	stringparm is common name.
68	ATTEMPT TO USE BLOCK DATA ON NON-EXISTENT COMMON	(FORTRAN program)
69	ATTEMPT TO USE BLOCK DATA ON INCOMPATIBLE COMMON	(FORTRAN program)
70	ILLEGAL STACK SIZE	Stack size less than 0.
71	ILLEGAL DL SIZE	DL size less than 0.
72	ILLEGAL MAXDATA SIZE	MAXDATA less than 0.
80	INSUFFICIENT STORAGE	Could not obtain enough DL area (system problem). Program is too large for the segmenter. SEGPROC must be prepared with larger DL.
81	ILLEGAL PATCH	Bad FORTRAN compiler.

NUMB	ER ERROR MESSAGE	COMMENTS
82	UNABLE TO OPEN SCRATCH FILE	Scratch area used to prepare code from USL before moving to SL file. <i>numericparm</i> is FCHECK value.
83	UNABLE TO OPEN LIST FILE	FOPEN failure. <i>numericparm</i> is FCHECK value.
84	UNEXPECTED I/O ERROR	numericparm is FCHECK value and stringparm is file type. Files opened are: USL, AUX USL, SL, RL, RL LIBRARY, PROGRAM, LIST and SCRATCH files.
86	ITEM DIFFERENT FROM CLASS SPECIFICATION	 One of the following occurred: Tried to -COPY an item of a different class than specified. Tried to -PURGERBM an item that differs in class specified. Tried to -USE item with a class that differs from that specified.
87	ITEM NOT PRIMARY ENTRY POINT	Tried to -ADDRL an item that is not a primary entry point.
88	INCOMPATIBLE ITEM TYPE	One of the following occurred: 1. Tried to -HIDE an item that is not an entry point. 2. Tried to -NEWSEG an item that is not a procedure. 3. Tried to -PURGERBM an item that is not a UNIT.
89	INVALID CLASS SPECIFICATION	One of the following occurred: 1. Tried to -COPY an ENTRY: 2. Tried to -PURGERL a SEGMENT. 3. TRIED TO -PURGESL a UNIT.
93	UNABLE TO LOCATE ITEM	One of the following occurred: 1. Item not in AUXUSL for -COPY. 2. Item not in USL for -ADDSL. 3. Item not in USL for -ADDRL. 4. Item not in USL for -HIDE & -REVEAL. 5. Item not in USL for -PURSEG. 6. Item not in RL for -PURGERL., 7. Item not in USL for -USE.
110	SEGMENT CURRENTLY LOADED	Segment referenced is in use and has been loaded by the loader.
111	SEGMENT CONTAINS EXTERNAL VARIABLE	stringparm is entry name.
112	SEGMENT CONTAINS COMMON	stringparm is entry name.
113	SEGMENT CONTAINS LOGICAL UNITS	FORTRAN program contains reference to logical units.
120	AUX USL FILE NOT DESIGNATED	Tried to -COPY with no AUXUSL open.
b.	MPE/3000 CONSOLE OPERATOR'S GUIDE Part number 32000-90004	=RESUMEJOB as described in section 3.a of this note.
		page 5-3/5-4 The description of =SHOWJOB should be modified

and

to include the new qualifier SUSP as described in

section 3.a of this note.

page 5-2

Add description of =BREAKJOB

HP 32213 COB MAA, HP 32213 COBOL-B

This article, along with the MIT date coded 1537, will comprise the official release of HP 32213.02.02 (COBOL-A) and 01.02 (COBOL-B) COBOL/3000.

- 1.0 The following problems were corrected in COBOL-A.02.02.
 - 1.1 File-name appearing in a SELECT statement but not in a FD in the DATA DIVISION is now diagnosed at compile time.
 - 1.2 RENAMES (66-level) in the FILE SECTION of the DATA DIVISION resulted in an erroneous error diagnostic and ABORT.
 - 1.3 \$EDIT VOID was not executed correctly in case of sequence numbers larger than 300000.
 - 1.4 In case of runtime data stacks larger than %40000, numeric-edited operations could be erroneous and destroy data in core.
- 2.0 The following problems were corrected in COBOL-B.01.02.
 - 2.1 Division with operands with scaling position (P) was incorrect in some cases.
 - 2.2 Compilation speed has been improved considerably.
 - 2.3 File name appearing in a SELECT statement but not in a FD in the DATA DIVISION is now diagnosed at compile time.
 - 2.4 RENAMES (66-level) in the FILE SECTION of the DATA DIVISION resulted in an erroneous error diagnostic and ABORT.
 - 2.5 \$EDIT VOID was not executed correctly in case of sequence numbers larger than 300000.
 - 2.6 In case of runtime data-stacks larger than %40000, numeric-edited operations could be erroneous and destroy data in core.

HP 32215A IM. GE/3000

This article, along with MIT date coded 1537, will comprise the official release of HP 32215A.03.00 IMAGE/3000.

 There was a bug in DBGET, DBUPDATE, and DBPUT which caused an error to be returned for any numeric LIST parameter consisting of the integer 32 followed by thirty-two legitimate data items numbers. This has been corrected. IMAGE modules which formerly used the CHRONOS intrinsic now make use of the intrinsics CALENDAR and CLOCK to obtain date and time information.

HP 32211C COMPLETE LIBRARY

Version 03.04 of the Compiler Library is being released on the MIT, Date Code 1537.

The following change has been made:

1. An error in INEXT', the internal to ASCII conversion routine, could cause erroneous conversion of the last word of an extended precision floating point number.

HP 32104A RPG 3000

This article, along with the MIT date coded 1537, will comprise the official release of HP 32104A.01.09 RPG/3000.

Incorporated in this fix level are corrections of the following problems having occurred in the previous release of HP 32104A.01.07. (NO 01.08).

- Compiler generates wrong branch causing bounds violation at run times.
- 2. Pre-execution time table whose number of entries per file are not a multiple of number of entries per record will sometimes cause bounds violation at run-time (especially if level breaks or matching records used).
- DSPLY statement will only accept 24 characters of input – will now accept 31 from system console and record limit for interactive terminal.
- 4. XFOOT did not align result.
- 5. Use of sign forcing caused invalid numeric data.
- 6. On update ADD file RPG was not blanking out buffer before doing ADD field moves.
- 7. Subscripted variable with edit code on output was truncating integer digits.
- 8. PAGE fields conditioned by an indicator on output were being treated as a regular output field now the conditioning indicators determines whether or not to zero out the page field after printing.

HP 32102A FOR TRACE 3000

This article along with the MIT date coded 1537, will comprise the official release of HP 32102A.01.06 FORTRAN/3000.

The following error conditions have been corrected:

1. Use of both INIT option and NOLIST option could cause bad initialization code to be generated.

- The type checking for certain types of subroutines was set lower than it should have been.
- 3. When a constant went out of range at the same time a loop was terminated, the TBA linkage was bad.
- 4. Implied DO's resulted in bad code in certain circumstances.

KNOWN PROBLEMS IN VERSION A01.06 OF FORTRAN

- Very complex branch statements (LOGICAL IFS) can overflow an internal table, resulting in incorrect branches. A FIX requires a redesign of the whole mechanism. A rule of thumb for avoiding this problem is that if you have a hard time understanding the conditional expression, the compiler may be confused too.
- 2. On occasion the table of unallocated constants will become full in the middle of generating code to evaluate a conditional expression for a logical IF statement. If greater than %77 words of constants are emitted, the indirect cell for the previous branch is not fixed up. This problem is related to the first unresolved problem mentioned above. This problem could be experienced in any situation where very little code is generated relative to the number of constants generated. The problem can usually be worked around by doing anything which will move the conditional branches forward or backward in the code. For example, insertion of a dummy assignment or reshuffling the conditional expression might avoid the problem.

HP32216A QUERY 3000

The article, along with the MIT coded 1537, will comprise the official release of HP 32216A.01.02 QUERY/3000.

Incorporated in this fix level is the correction of the following problems having occurred in the previous release of HP 32216A.01.01.

- CALENDER and CLOCK are called in place of CHRONOS.
- 2. If the first REPORT statement was "OUT=LP", it caused the following statement to be ignored.
- Real numbers in a FIND command need not be enclosed in quote (") marks.
- A FIND CHAIN with a valid detail data set name smaller (in characters) than the master data item name caused an error.
- Message "BAD FORMAT ON PROCEDURE FILE" has been changed to "OLD FORMAT ON PROCEDURE FILE".
- 6. A REPORT body with missing Sort statements produced an incorrect error message.
- 7. The combination "S2, DATE and T2, DATE, 6" reported the DATE value from the wrong record.
- 8. A "null" Z data type was filled with "*" instead of "0".
- Newly created PROC-FILE's EOF incorrectly set, causing file to be initiatized when declared a subsequent time.
- 10. XEQ file remained opened if the file was not ASCII.
- Unsupported data item types (e.g. K2) in an UPDATE ADD command now generate an error message. If a search or sort item, the ADD will terminate.

HP 32226A CROSS LCC DER

This article, along with the MIT date coded 1537, will comprise the official release of HP 32226A.00.03 CROSS LOADER (XL2100).

An address in the loader symbol table was being negated in a seemingly random fashion. This has been fixed.

No manual changes.

docu entation

The following tables list all currently available HP 3000 software manuals. This list supersedes the previous list in the **Communicator.** Copies of manuals and update packages can be obtained from your local Sales and Service Office. The address and telephone number of the office nearest to you are listed in the back of all reference manuals.

Customers in the U.S. may also order directly by mail.

Simply list the name and part number of the manuals you need on the Corporate Parts Center form supplied at the back of the **Communicator**. If you require an update package (the items marked N/C in the tables) send your request to:

Software/Publications Distribution 11000 Wolfe Road Cupertino, Ca. 95014

MPE/3000 MANUALS

PART NUMBER	MANUAL TITLE	PRICE	DATE	UPDATE
03000-90096 32000-90002 32000-90004 32000-90006	Multiprogramming Executive General Information Manual 32000C MPE/3000 Reference Manual 32000C MPE/3000 Console Operator's Guide 32000C MPE/3000 System Manager/System Supervisor Manual	7.00	11/ 7 3 1/ 7 5 1/ 7 5 1/ 7 5	6/75

LANGUAGE MANUALS

PART NUMBER	MANUAL TITLE	PRICE	DATE	UPDATE
03000-90002	SPL/3000 Reference Manual	\$ 7.50	11/73	
03000-90003	SPL/3000 Textbook	25.00	11/73	3/75
	SPL/3000 Textbook Update Package #1	N/C		
03000-90008	BASIC/3000 Interpreter Reference Manual	10.00	7/7 3	10/74
03000-90014	COBOL/3000 (Version A) Reference Manual	13.00	9/73	11/ 7 3
03000-90025	BASIC for Beginners	5.50	11/72	
03000-90047	Cross Assembler for 2100 Computers Reference and Application Manual	17.00	3/75	
03000-90050	HP 32101A BASIC/3000 Interpreter Pocket Guide	2.50	9/74	
32102-90001	FORTRAN/3000 Reference Manual	13.50	6/75	
32103-90001	BASIC/3000 Compiler Reference Manual	3.50	11/74	
32104-90001	RPG/3000 Compiler Reference and Application Manual	22.00	2/75	
32104-90003	RPG Listing Analyzer	0.50	4/75	
32213-90001	COBOL/3000 (Version B) Reference Manual	12.50	10/74	

ADDITIONAL MANUALS

PART NUMBER	MANUAL TITLE	PRICE	DATE	UPDATE
03000-90009 03000-90010 03000-90011 03000-90012	HP 3000 Compiler Library Reference Manual HP 3000 Scientific Library Reference Manual STAR/3000 (Statistical Analysis Routines) Reference Manual EDIT/3000 Reference Manual		,	11/73
03000-90015 03000-90019 03000-90064	HP 3000 Symbol Trace Reference Manual HP 3000 Computer Systems Reference Manual FCOPY/3000 Reference Manual	4.00 14.00 6.00	2/74 9/73 3/75	6/75
03000-90107 03000-90121 30130-90001 30300-90002	HP 3000 Cross Loader for HP 2100 Computers A Guide for the Terminal User 2780/3780 Emulator Subsystem Reference and Application Manual HP 30300A Programmable Controller Reference and Application Manual	11.00 7.50 10.00	10/74 6/75 12/74	
32215-90001 32216-90001 32900-90001	IMAGE/3000 Reference Manual QUERY/3000 Reference Manual Student Information System Reference Manual	12.00 7.00 7.00 18.00	2/75 4/75 3/75 3/75	
32900-90002 32900-90005	Student Information System — System Overview Student Information System — Technical Manual	7.00 18.50	9/74 3/ 7 5	
32901-90001 32901-90005 36995-90013 32214-90001	Student Assignment System — Reference Manual Student Assignment System — Technical Manual IBM 1130/1800 to HP 3000 FORTRAN Conversion Guide 32214B Sort/3000 Reference Manual	10.00 13.00 6.00 6.50	2/75 4/75	5/ 7 5

training schedule

The schedule for software training courses related to the HP 3000 is provided below. Included are courses scheduled for the next three months (October through December).

Each issue of the **Communicator** will provide timely information on training to assist you in registering for classes applicable to the operation of your system.

SOFTWARE COURSES

COURSE NUMBER	PRODUCT	COURSE LENGTH	DATES	LOCATION
22962A	3000 Commercial/Business User	5 Days	Oct 20-24 Oct 20-24 Nov 3-7 Dec 1-5	Cupertino Rockville Cupertino Rockville
229 6 3A	3000 Scientific/Engineering User	5 Days	Oct 6-10 Nov 17-21 Dec 8-12	Cupertino Rockville Cupertino
22964A	3000 System Management	3 Days	Oct 13-15 Oct 27-29 Nov 10-12 Nov 24-26 Dec 8-10 Dec 15-17	Cupertino Rockville Cupertino Rockville Rockville Cupertino
22956A	3000 Image	5 Days	Oct 27-31 Nov 17-21 Dec 15-19	Cupertino Cupertino Rockville
22974A	Minicomputers in Manufacturing	2 Days	Oct 16-17 Nov 24-25	Cupertino Cupertino
22975A	System 3 Conversion Seminar	2 Days	Nov 13-14 Dec 11-12	Cupertino Rockville

HP Training Centers

Training is conducted in the U.S.A. at facilities in Cupertino, California and Rockville, Maryland.

Each Training Center is staffed with professional instructors. Courses are designed such that the student will receive both classroom instruction and practical, hands-on experience. By attending the courses in the recommended sequence for your particular HP system, the student will gain the most beneficial training available to meet the needs of your specific application.

Registration

Requests for enrollment in an HP Training Course should be made through your local HP representative. He will supply the Training Registrar at the appropriate location with the course number, dates, and requested motel reservations. Enrollments are acknowledged by a written confirmation indicating the Training Course, time of class, location and accommodations reserved.

Accommodations

Students provide their own transportation, meals, and lodging. The Training Registrar will be pleased to assist in securing motel reservations at the time of registration.

Cancellations

In the event you find you cannot attend a particular class we would appreciate your prompt notification.

Eastern Training Center Western Training Center Hewlett-Packard 4 Choke Cherry Road Rockville, Maryland 20850 (301) 948-6370 Western Training Center Hewlett-Packard 11000 Wolfe Road Cupertino, California 95014 (408) 257-7000

subscription information

The **Communicator** has been inaugurated with three widely distributed Preview Issues during the period June through October, 1975. Our intention has been to acquaint the large number of potential subscribers with the availability of this new customer support publication.

Subsequent issues of the **Communicator** will be distributed on a subscription basis. An annual subscription consisting of 8 issues, beginning November 1975, will be offered as outlined below.

I. CUSTOMERS WITH SOFTWARE MAINTENANCE AGREEMENTS OR SOFTWARE SUBSCRIPTION SERVICE AGREEMENTS (SOFTWARE SERVICE CONTRACT SUBSCRIPTIONS)

All Hewlett-Packard customers with Software Service Contracts are entitled to one BASE SUBSCRIPTION (1 copy per issue) at no additional charge. These customers may also buy ADDITIONAL SUBSCRIPTIONS whose purchase price is to be prorated against the remaining life of their Software Service Contract. A proration table appears on the ORDER FORM which is bound into this issue.

To receive a BASE SUBSCRIPTION at no charge as well as to purchase ADDITIONAL SUBSCRIPTIONS under the provisions of the Software Service Contract Program, complete the ORDER FORM and forward it to your local HP Sales and Service Office. Your local Customer Engineer will validate your order and mail it to the appropriate HP department.

Rates:

	U.S.A.	NON-U.S.A.
BASE SUBSCRIPTION	NAC*	NAC*
ADDITIONAL		
SUBSCRIPTIONS (ea.)	\$12/vr.	* *

- ADDITIONAL SUBSCRIPTIONS must go to the same address as the BASE SUBSCRIPTION to qualify for the reduced rates.
- ADDITIONAL SUBSCRIPTIONS ordered at a later date than the BASE SUBSCRIPTION must include, with the order form, a copy of the address label for proper identification.
- Charges for ADDITIONAL SUBSCRIPTIONS will be prorated to expire with your Software Service Contract.

- 4) Orders for ADDITIONAL SUBSCRIPTIONS from a customer with a Software Service Contract will be verified by the Customer Engineer who will complete the "FOR HP USE ONLY" portion of the subscription form and direct the order to the appropriate HP department. The customer will be billed by his local HP Customer Engineering Department.
- II. CUSTOMERS WITHOUT SOFTWARE MAINT-ENANCE AGREEMENTS OR SOFTWARE SUB-SCRIPTION SERVICE AGREEMENTS (MAIL ORDER SUBSCRIPTIONS)

Rates:

	U.S.A.	NON-U.S.A
BASE SUBSCRIPTION	\$48/yr.	* * *
ADDITIONAL		
SUBSCRIPTIONS (ea.)	\$12/yr.	* * *

- ADDITIONAL SUBSCRIPTIONS must be ordered at the same time as the BASE SUBSCRIPTION and go to the same address as the BASE SUB-SCRIPTION to qualify for the reduced rate.
- The customer is to include payment (check, bank draft, money order, etc.) with the order. This is a Direct Mail Order procedure; please do not send a purchase order to HP.
- 3) Complete the ORDER FORM as directed and mail together with your payment to:

Hewlett-Packard Co.
Mail Order Department
P.O. Drawer #20
Mountain View, California 94043
U.S.A.

SUBSCRIPTION CORRESPONDENCE

Address all correspondence relating to **COMMUNICATOR** subscriptions to:

Subscription Service Manager Hewlett-Packard Company Corporate Parts Center 333 Logue Avenue Mountain View, California 94043 U.S.A.

***The international customer is encouraged to also use HP's Direct Mail Order System by remitting a bank draft in U.S. dollars according to the order procedure outlined above. If the currency regulations in the customer's country disallow the purchase of bank drafts in American dollars, or if the customer does not have ready access to the required banking services, the customer may order subscriptions from the local HP Sales and Service Office through his Customer Engineer. The customer should contact his HP Office for the price of the subscription in the currency of his country, then complete the ORDER FORM and forward it together with payment to his local HP office.

^{*}No Additional Charge (NAC)

^{**}Contact your local HP Customer Engineer for the price in the currency of your country.