
computer systems





HP Computer Museum www.hpmuseum.net

For research and education purposes only.

TABLE OF CONTENTS



EDITOR'S NOTE
MPE III: SECOND RELEASE
IMAGE CONTINUES TO IMPROVE
INTRODUCING THE HP 3000 SERIES III
SOFTWARE UPDATE: HP 3000 COMPUTER SYSTEMS USING MPE-C 12
Contents of Installation Tape (IT) Date Code 1831 12 MPE 12 Compiler Library 12 Online Diagnostics 12 Offline Diagnostics 12
SOFTWARE UPDATE: HP 3000 COMPUTER SYSTEMS USING MPE III 2
Contents of Installation Tape (IT) Date Code 1831 2 MPE 2 SPL/3000 2 BASIC/3000 2 FORTRAN/3000 3 Basicomp 3 DS/3000 3 MTS/3000 3 Edit/3000 4 KSAM/3000 4 Compiler Library 4 Fcopy 4 Image/3000 4 Query 4 Diagnostics 4

DOCUMENTATION	52
Terms	54 54 55
HP 3000 Computer Systems	59
BAUD LINE	69
Moving Columns of Data With the EDITOR	

COMPUTER SERVICES DIVISION INFORMATION

EDITOR'S NOTE

If you haven't finished reading about the features of MPE III that were presented in the last issue of the COMMUNICATOR... hurry up, please. We have a few more to tell you about in this issue. One added feature which may be of particular interest to you is console logging, MPE III's ability to record communications which appear on the system console. See "MPE III: Second Release" for the details.

Two other articles in this issue deal with products which have also been significantly improved. The newest edition to the HP 3000 line of computer systems, the Series III, is unveiled in "Introducing the HP 3000 Series III" and several enhancements to the IMAGE/3000 data base management system are described in "IMAGE Continues to Improve."

Lastly, everyone who deals with PROM (programmable read-only memory), with the IT (Installation Tape), or with ANOCT (Any Number of Other Computer Terms) should enjoy "An HP Mnemonics Primer" under BAUD LINE.

Editor
COMPUTER SYSTEMS - COMMUNICATOR 3000
HP General Systems Division
5303 Stevens Creek Boulevard
Santa Clara, CA 95051

Address your subscription and distribution correspondence to:

SUBSCRIPTION SUPERVISOR
COMPUTER SYSTEMS - COMMUNICATOR 3000
HP Computer Services Division
P.O. Box 61809
Sunnyvale, CA 94088

CORRECTION

Issue 16, page 5. Error 271 should read:

Record size must be a non-zero integer.

MPE III: SECOND RELEASE

Bob Crum HP General Systems Division

In the last issue of the COMMUNICATOR we reported on several new features which had been added to the Multiprogramming Executive Operating System. The release of MPE III on the current Installation Tape (B.00.01) contains several additional new features.

- A. Summary of new MPE III features
 - The REPORT command has been changed to allow the reporting of non-system volume sets.
 - The ALTACCT and ALTGROUP commands have been changed to allow altering of account and group entries in non-system volume sets.
 - HP 7925 discs are now supported as private volumes.
 - The ability to log communications to and from the system console has been added via a new log record type.
- B. Descriptions of each of these new features, with examples where they are appropriate, follow.
 - A parameter has been added to the REPORT command. The VS=<VS name> parameter is used to allow reporting on groups and accounts whose files reside on a particular volume set.

The command:

:REPORT @.@; VS=GEORGE

will report filespace information for all groups in all accounts that reside on the volume set GEORGE. The master volume of the volume set must be mounted for this command to work.

2. The addition of a sub-parameter to the ALTGROUP and ALTACCT commands allows the altering of account or group information on a specified volume set. This is useful only if it is necessary to alter account and group file space limits for entries that have already been SPANned. The syntax changes are:

:ALTACCT acctname [;VS=Volset: {ALT } SPAN}]

and

:ALTGROUP groupname [;VS= [volset [: [ALT]]]]

Suppose there exists a group Gl in account Al. If you want to change filespace limits for Al, and your want those changes reflected on the private volume directory, you would enter:

:ALTACCT Al; FILES=10000; VS=GEORGE: ALT

Suppose that you then wanted to change the group filespace limit for Gl:

:ALTGROUP G1; FILES=1000; VS=GEORGE: ALT

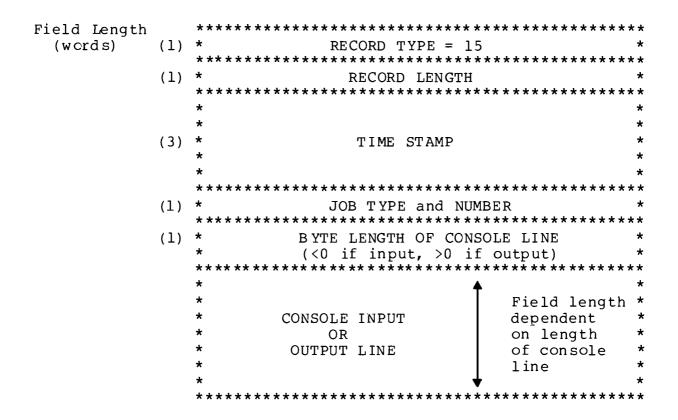
The information pertaining to the group filespace limits will then be reflected in the private volume directory. Note that the master volume of the volume set must be mounted in order for these commands to take effect. Note also that the account and group entries must already have been SPANned before the ALT parameter can be used.

3. MPE now allows users to access removable disc packs (private volumes) on the HP 7905, HP 7920 and HP 7925 disc drives. All of the features of private volumes on the HP 7905 and HP 7920 are available with the HP 7925, a new 120 megabyte disc subsystem. The VINIT subsystem, as well as MPE commands dealing with private volumes, now recognize "HP7925" as a valid parameter for volume type. Thus, you can now create a new volume set with two members that are 7925's with the command:

:NEWVSET GEORGE; MEMBERS = G1:HP7925,G2:HP7925

4. The ability to log communications with the system console has been added to MPE with the addition of a new log type to the system logging facility.

Log record type 15 is known as the "Console Log." The format of this record is shown below (the first four fields, Record Type through Job Type and Number, are standard on all log record headers):



Logging of console communications will be enabled via the SYSDUMP dialogue, just like the other logging types.

It is important to note that all communications that are not related to sessions at the console are logged. These include messages, I/O requests, REPLY's, and the *INVALID* messages. Messages to the console are denoted by a positive byte length in the log record; messages from the console are denoted by a negative byte length.

The uses of this feature are varied. For example, it is possible to keep track of illegal accesses to the computer and to keep a permanent record of operator interaction with the system.

It should be noted that console logging has been implemented as an archival message logging facility. That is, logged messages can be retrieved with the LISTLOG2 program (which has been modified to handle this log type) or with a user written program. An example of LISTLOG2 output for console logging is shown as follows:

			*
13:54:7 :1	CONL	SYS	OUT =
13:54:13:4	CONL	SYS	IN VMOUNT ON, AUTO; ALL
13:54:14:1	CONL	SYS	OUT =
13:54:19:4	CONL	SYS	IN SESSION
13:54:43:8	CONL	s ı	OUT 13:54/#S1/16/LOGON FOR: SHIRLEY.QACOMM,DS3000 ON LDEV #20
13:55:1 :9	CONL	SYS	OUT =
13:55:8 :2	CONL	SYS	IN STREAMS10
13:55:26:2	CONL	s ı	OUT 13:55/#S1/16/PVDISC1.PUB.SYS IN USE BY SHIRLEY.QACOMM
13:55:30:8	CONL	S 1	OUT 13:55/#S1/16/AVAILABLE DRIVE ON LDEV,# 2

C. STREAM Files

One new feature of MPE III which was not described in the last issue of the COMMUNICATOR involves STREAM files. As opposed to MPE II, STREAM files under MPE III need not be unnumbered. This means that a KEEP command in the EDITOR, without the UNN option, will create a usable STREAM file for MPE III.

IMAGE CONTINUES TO IMPROVE

Sam Boot General Systems Division

IMAGE/3000, one of Hewlett-Packard`s most successful software products, has been improved through the introduction of four new features:

- Global Control Blocks
- Global I/O Buffers
- Record Locking
- DBUTIL enhancements

Global Control Blocks

In past versions of IMAGE, each user who opened the data base maintained a copy of the data base root file in memory. Although this feature is totally transparent to an application programmer or to a Query user, it did affect the performance of the HP 3000 due to the space required in memory.

Now, with the advent of Global Control Blocks, each user who opens a particular data base shares a single Global Control Block with all of the other users who open that particular data base. For example, if the size of the control block is 5k bytes, 10 users opening a data base would have taken up 50k bytes of memory. Now, these same 10 users require only 5k bytes in total. (Each user also uses 1k bytes of memory for user-specific status information, but that remains the same for both the old and new IMAGE versions.) Not only does IMAGE now require a smaller memory overhead, but all of your current programs should execute on the new version without change.

Global I/O Buffers

Another enhancement which is transparent to application programs is global I/O Buffers. Previously, IMAGE maintained four buffers in memory for each user. The size of these buffers could be varied by the data base designer, but were typically lk bytes. When an IMAGE intrinsic call was made, the system checked only the requesting user's buffers for the desired record. If the record did not exist in the user's buffer space, IMAGE then requested a time-consuming disc access to bring the block containing the record into main memory. All of this occurred even though the desired record existed in another user's buffer. With

global buffering, all users of a data base share a pool of buffers. Whenever a user requests a specific record, IMAGE searches the buffer pool first. It does not matter which user request originally brought the record into memory, it is still available to all data base users (subject to locking considerations). Fewer disc accesses should result from this new approach, which does not affect current programs.

Record Locking

Until now, the only type of lock available was a lock of the entire data base. This slowed down throughput during multi-user access. Under the new locking method, users have the option of locking the data base, separate data sets, or one or more individual records. If you wish to continue locking the entire data base, your programs will run on the new IMAGE version without change. If you wish to lock a data set or a group of records, then some program changes are required.

To help facilitate set or record locking, DBLOCK now recognizes four new modes beyond modes 1 and 2 that are already used. l applies an unconditional lock to the entire data base and returns to the calling program after the lock has been successfully executed. (The calling process suspends and waits until the data base is unlocked if it is locked by some other process first.) Mode 2 applies a conditional lock to the entire data base and returns to the calling program immediately. The value of the condition code is zero if the data base was successfully locked. the value is other than zero, the data base was already locked and no lock is granted to the user. Mode 3 applies an unconditional lock to a data set. Mode 4 applies a conditional lock to the data set and returns a status code to indicate if the lock is successful. Mode 5 applies an unconditional lock to a group of data entries. Mode 6 applies a conditional lock to a group of data entries.

Access Mode	Locking Type	Entire Data Base or Subset
1	unconditional	entire
2	conditional	entire
3	unconditional	data set
4	conditional	data set
5	unconditional	data entries
6	conditional	data entries

In short, the program modifications needed to lock data sets or data entries are to select the appropriate value for the mode parameter, and apply the appropriate description for locking in the lock qualifier parameter. In addition, your program must take into account any new status codes which may result from a DBLOCK call.

DBUTIL Changes

If you have attempted to use DBUTIL lately, you may have noticed that it is much friendlier. Not only does DBUTIL have and expanded vocabulary of commands, but it now uses an interactive command language as well. This is a vast improvement over the use of entry points in previous versions. For example, to create empty data base files from the root file, you would have typed:

run dbutil.pub.sys, create

With the new DBUTIL, you type:

run dbutil.pub.sys
>>create basel

DATA-BASE BASEL IS CREATED

>>exit

In Conclusion

IMAGE has proven for many of you to be a useful product in the past. With the new enhancements featured here, IMAGE will continue as a more powerful and friendlier data management tool.

INTRODUCING THE HP 3000 SERIES III

Fred Gibbons General Systems Division

During the evolution of the HP 3000 product line, two major trends in computing have emerged: terminal-oriented transaction processing applications and decentralized data processing. Evidence of this is the increasing number of customers using HP 3000's for dedicated applications such as accounting, materials management, or order processing. Almost all of these customers have a goal of giving more of their users in different functional areas of the firm on-line access to computing power and local data bases.

Designed for On-Line Transaction Processing

With the introduction of HP 3000 Series III, Hewlett-Packard is increasing its capacity to service this trend toward on-line transaction processing applications. The Series III, with memory of up to 2048 Kb, dramatically increases the price/performance range of the 3000 family.

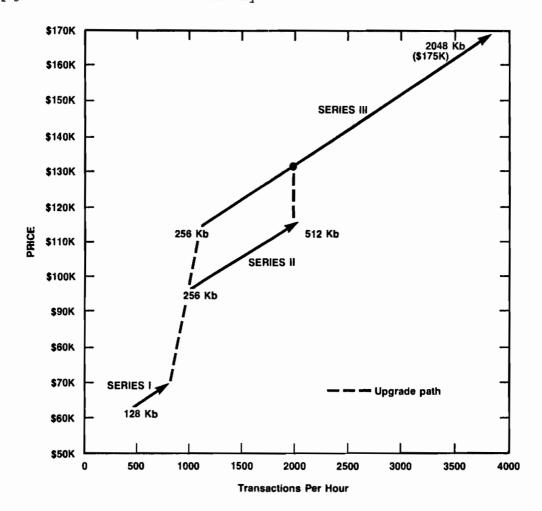
The 3rd Generation of 3000's

The name, HP 3000 Series III, was chosen to mark the beginning of a 3rd generation of 3000's. It is a name which builds upon the broad awareness established by the Series I and II, and signifies the extension of a family of upgradeable, MPE compatible systems.

Expandable to 2 Megabytes

The Series III System is racked, powered, and configured identically to the base 2-bay Series II Model 6. The Series III CPU, MUX, selector, backplane, 16K RAM memory arrays and fault correction are new. The Series III will have the ability to address up to 2048 Kb of memory versus 512 Kb for the Models 6 and 8.

Series III: A New High Performance Member of an Upgradeable MPE Based Family



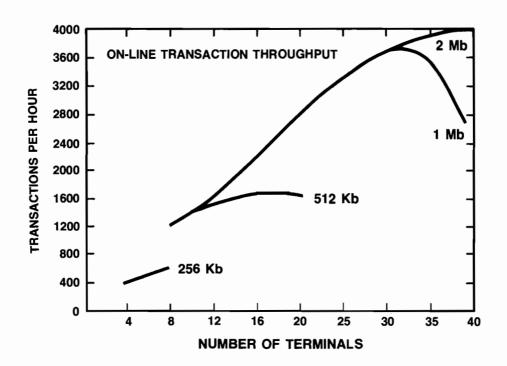
Price/Performance Range of the 3000 Product Line

I/O Growth Path

The base system configuration is 256 Kbytes with options to increase this to 512 Kb, 768 Kb, 1024 Kb, 1536 Kb and 2048 Kb. As with the Model 6, the Series III has 10 spare I/O slots and capacity to support 32 terminals. Option 200 of the Series III will add a third bay, 13 extra I/O slots and capacity for an additional 32 terminals (64 in all). This configuration is identical to today's Model 8.

Increased Performance

From a performance point of view, the large memory capacity of the Series III can be used to: increase the number of on-line terminals while keeping response time constant, increase system throughput, or decrease response time for a given number of terminals. The following graph illustrates these possibilities:



Industry Leader in Memory Price

From a price point of view, the Series III is the industry leader in large memory configurations. Series III memory is priced at \$8,000 per 256 Kb including error correction. That's \$32,000/megabyte.

A Product Family: Series I, Series II, Series III

The Series III does not obsolete the Series I or the Series II. At \$64,000 the Series I is still the lowest cost entry into the 3000 product line. Similarly, at \$99,000 the 256 Kb Series II is the lowest cost entry system that can run MPE III (that's right... the base memory of the Series II is now 256 Kb up from 128 Kb with no increase in list price). The Series III is priced at \$115,000 for a basic 256 Kb configuration, a higher price for greater expansion capability.

A Growth Path for Every 3000

Every HP 3000 customer, no matter which system he has, (PRE-CX, CX, Series I, or Series II) can upgrade to the Series III. Thus with the introduction of the Series III, Hewlett-Packard has significantly broadened the price/performance range and transaction processing capabilities of the 3000 product line to meet today's and tomorrow's data processing requirements.

MPE - C SOFTWARE UPDATE

MULTIPROGRAMMING EXECUTIVE OPERATING SYSTEM

CONTENTS OF INSTALLATION TAPE DATE CODE 1831

PRODUCT NAME	PRODUCT NUMBER	LEVEL	DATE CODE
*MPE	32000C	01.01	1831
SEGMENTER	32050A	00.00	1814
*SPT.	32100A	06.06	1831
*BASIC	32101B	00.09	1831
	32102B	00.10	1831
*BASIC COMPILER	32103B	00.09	1831
*RPG	32104A	03.08	1831
BUILDINT	32150A	03.01	
*EDITOR	32150A 32201A	07.03	1831
STAR	32204A	01.00	1603
SCIENTIFIC LIBRARY	32205A	02.04	1814
DEL/3000	32206A	01.07	1814
DEL/3000 INDEX SDM	32207A	01.02	
SDM	32210A	05.00	1508
*COMPILER LIBRARY	32211C	04.07	1831
*ECODV	222127	02 07	1831
COBOL	32212A 32213B 32213C 32214B 32215A 32216A	03.01	1814
COBOLC	32213C	02.01 01.07 04.05 03.05	1814
SORT/MERGE	32214B	01.07	1814
IMAGE	32215A	04.05	1814
*QUERY	32216A	03.05	1831
IMAGE *QUERY TRACE XA 2100 XL 2100	3222A	03.03	1014
XA 210 0	32223A	01.03	1814
XL2100	32226A	02.00	1636
CALCOMP PLOTTER	30126A	00.01	
2780/3780 EMULATOR		00.02	1814
PROG CTRLR/BCS	30300A/		
	30 36 lA	00.00	1621
PROG CTRLR/RTE-C	30301A/		
	30361A-1	00.02	
*ONLINE DIAGNOSTICS			1831
*OFFLINE DIAGNOSTICS			1831

^{*}Products with asterisks are updated/changed on this Installation Tape and reference note files containing information about the modifications. Files which pertain to both MPE-C and MPE III appear in the MPE III Software Update Section only.

Note files (NOONYYYZ) contain the change information where:

YYY = last three digits of the product number. (e.g., MPE is HP32002; therefore, YYY=002)

Z = currently released version of product.

These files may be listed using EDITOR or FCOPY.

MPE 32000C.01.01

DATE CODE 1831, NOONOOOC.HP32000.SUPPORT

I. MPE 32000C.01.01

A. MODULES MODIFIED

									-	
MODULE	1	CI	IAN	GE I	HIST	OR				
NAME	NO	C	.00	. XX				с.	01.XX	I
		11	12	13	14	15	16	001	01 02	Ī
INITIAL	i oi	Х	Х	Х		Х		X	į	j
SYSDUMP	1 1		X		Х	Х	X	X I	į	Ì
SEGPROC	2							X		
SEGDVR	3		Х					ĺ	- 1	
DISPATCH	4	X	X					ĺ	ĺ	
LOAD	5		X					X	X	
MAP P	6						X	- 1	1	
UCOP	7							- 1	1	
DEVREC	8							- 1	- 1	
P ROGEN	9		Х			Х	X	X	- 1	-
ININ	10	X		X				X	- 1	
EXIN	11	Х			Х	X		X	1	
LOG	12								1	
IOPTRD0	13							- 1	- 1	
IOPTPN0	14					X			1	
IOPLOT0	15							- 1		
IOMDISK0	16							X		
IOFDISK0	17					Х		Χİ		
IOTAP EO	18							-		
IOLPRT0	19		X	X						
IOCDRD0	20									
IOCLTTY0	21							X		
IOTERMO	22	Х					X	X		

MODULES MODIFIED (continued)

MODULE	 I	CH	 ANG	 Е Н	 IST	ORY			
NAME	NO	с.	00.	 XX 			 	с.	01.XX
IOPRPN0	23 24	х	х			х		 X	
IOBSC0	25 26								
PFAIL	27 30					Х		X I	
COMM'INT	50 51	X X	X X	Х	X X	X X	X X	X X	ļ
DIRC	52 53		Х	Х		Х			ļ
DISKSPC	54 55	Х	Х			Х	Х	 	
MMDISKR	56 57	X X			Х		X X	x	X
MESSAGE	58 59	X		Х		Х	X X	X	
IOUTILTY	60 61	Х			Х	Х	X	X X	
PCREATE	62 63					Х	X X	X 	
PROCMAIL	64 65	.,		v		v	X X	X I	X X
DATASEG	66 67	X	v	Х		Х	v	\	
CHECKER	68 69	Х	Х	v	v		X	X 	
SEGUTIL	70 71 72		Х	Х	X X X	Х	Х	X X X	x l
	72 73 74		Х		Λ		х		
DEBUG	74 75 76						X X	ļ	
SYSDPLY	70 77 78	х		X			X		
SPOOLING	70 79 80	X	х	X		X X	X X	 X	
	 		X 	X 				X 	<u> </u>

B. CORRECTIVE SOFTWARE CHANGES

1. PROCMAIL and MORGUE have been modified to correctly handle job termination when mail waits are present.

- System failures 216, 217, 220, and 221 have been added to MMCORER to trap bad CST and DST indices passed to procedures GETDST, PUTDST, GETCST, and PUTCST, respectively.
- The LOAD process previously left an extraneous word on the user's stack. It is now deleted.
- 4. LOADER1 now correctly handles the situation where a process is waiting for a program to be loaded, is awakened due to the completed load, and the program is unloaded before the process can reference it.
- 5. SIR handling has been corrected in LOAD.
- 6. Bit map initialization has been added in procedure SATISFY of LOAD.
- System failures 222 and 223 have been added to procedure ADJSEG in LOADER1 to trap bad loader segment table reference count fields.
- 8. System failure 225 has been added to MMDISKR to trap bad table indicies.

Compute: Museum

C. KNOWN PROBLEMS

- 1. Lower case : EOD is not recognized as an end-of-file on data accepting devices.
- 2. The line printers 2613A, 2617A, and 2618A may intermittently report a unit failure condition to the I/O driver that will abort the print operation. This condition has been observed when the unit is brought online after being placed offline while printing.
- 3. The directory may indicate a table overflow even though there is room available. This situation has been observed when doing a full RELOAD on a system with a full directory, and on systems where large numbers of files are created and purged daily.
- 4. The EOF on a disc file can exceed the file limit. This situation occurs as a result of files being allocated on sector boundaries.
- 5. When configuring I/O devices in INITIAL, if the I/O device is greater than the maximum DRT number, the system may wipe out lower memory.

- 6. System clock overflow counter overflows after 24 days of continuous running giving bad current dates and times.
- 7. Store bit in file label may remain set after STORE if accessed by another process during the STORE.

II. SUPPORTED UTILITIES

A. UTILITIES MODIFIED

UTILITY C.00.XX	00 0		
	00 0	1 02	
11 12 13 14 15 16 DISKEDIT DPAN	X		
SLPATCH	i	j	İ

B. KNOWN PROBLEMS

When DPAN finds that the PCB table has been filled, it prints the erroneous messages, "INVALID UNASSIGNED ENTRY" and "INVALID BACKWARD SUBQUEUE POINTER", even though there is no error in the PCB table.

COMPILER LIBRARY/3000 HP32211C.04.07

DATE CODE 1831, NOON211C.HP32211.SUPPORT

A. CORRECTIVE SOFTWARE CHANGES

Internal changes have been made to the compiler library due to changes in the MPE operating system.

RELEASE ISSUE OF THE SERIES I ONLINE DIAGNOSTICS. DATE CODE 1831, NDONLN.HPONLN.SUPPORT

I. MAGNETIC TAPES ASSOCIATED WITH HPONLN

SOURCE 30000-1x007 MAINTENANCE 30000-1x008

II. ON-LINE DIAGNOSTICS

1831

DIAGNOSTIC NAME	NAME	LEVEL	COMMENTS
CART DISC-7900A MAGNETIC TAPE TERMINAL DATA CARD READER LINE PRINTER LINE PRINTER TELEPRINTER TERMINAL CONTROL 2640 TERMINAL CARD PUNCH TERM-2600A PAPER TAPE READER PAPER TAPE PNCH TERM-2635A TERM-2762A/B CALCOMP PLOTTER	PD367A PD368A PD369A PD370A PD371A PD372A PD374A PD375A PD376A PD378A	00.00 03.00 02.00 05.00 03.00 01.01 02.00 01.00 00.00 00.00 01.00 01.00 00.00	FOR 2607/10/14 FOR 2607/13/17/18
CARD-READ/PUNCH	PD379A	01.01	

RELEASE ISSUE OF THE SERIES I STANDALONE DIAGNOSTICS. DATE CODE 1831, NDOFFLN.HPOFFLN.SUPPORT

I. MAGNETIC TAPES ASSOCIATED WITH HPOFFLN

SOURCE	30000-1X005
MAINTENANCE	30000-1X006
CPU COLD LOAD	30000-1X001
NON-CPU C/L	30000-1X002

II. OFFLINE DIAGNOSTICS 30000-1X002, DATE CODE 1831

A. DIAGNOSTICS CHANGED

DIAGNOSTIC	NAME	LEVEL	OCTAL
NAME			FILE #
*SLEUTH	PD211A	02.03	(01)
SDUP	D217A	04.01	
CART DISC-7905A	PD319A	02.02	(02)
MEMORY PATTERN	PD321B	00.00	(03)
MULTIPLEXOR CHAN	PD322A	00.00	(04)
DISC FILE-2888A	PD323A	01.00	(05)
CART DISC-7900A	PD324A	01.00	(06)
SYSTEM CLOCK	PD325A	00.00	(07)
TELEPRINTER	PD326A	00.00	(10)
FIXED HEAD DISC	PD328A	02.00	(11)
SELECTER CHAN	PD329A	00.00	(12)
TERM-2762A/B	PD330A	01.00	(13)
EXTEND FLT PT	PD331A	00.00	(14)
HSI (unused)	PD332A	00.00	
MAGNETIC TAPE	PD333A	01.01	(15)
SSLC INTERFACE	PD334A	01.00	(16)
UI DIAG	PD335A	00.01	(17)
CARD-READ/PUNCH	PD336A	00.01	(20)
DECIMAL FIRMWARE	PD337A	00.00	(21)

^{*} UPDATED/CHANGED in this IT

B. CORRECTIVE SOFTWARE CHANGES

STAND ALONE SLEUTH DIAGNOSTIC

1) The CONF command in SLEUTH will no longer halt the program.

III. SLEUTH CANNED PROGRAMS

A. PROGRAMS

VERI 7920 VERI 7925

IV. CPU DIAGNOSTICS 30000-1X001, DATE CODE CL 1403/MAINT 1531

SECTION	FILE NAME	REV
1	PD320A	03.00
2	PD320A1	03.00
3	PD320A2	03.00
4	PD320A3	03.00
5	PD320A4	03.00

MPE III SOFTWARE UPDATE

MULTIPROGRAMMING EXECUTIVE OPERATING SYSTEM

CONTENTS OF INSTALLATION TAPE DATE CODE 1831

PRODUCT NAME	PRODUCT NUMBER	LEVEL	DATE CODE
*MPE	32002B	00.01	1831
SEGMENTER	32050A	00.00	1814
*SPL	32100A	06.06	1831
*BASIC *FORTRAN *BASIC COMPILER	32101B	00.09	1831
*FORTRAN	32102B		1831
*BASIC COMPILER	32103B	00.09	1831
*RPG	32104A	03.08 00.05 03.01	1831
AP I./ 30 00	32105A	00.05	1814
BUILDINT	32105A 32150A	03.01	1623
*DS/3000	32.130A	02.02	1831
MRJ E	32192A	00.02	1814
*MTS	32193A	00.01	1831
*EDITOR	32201A	07.03	
SCIENTIFIC LIBRARY	32205B	00.03	1814
DEL/3000	32206A	01.07	1814
*KSAM/3000		02.01	1831
*KSAM/3000 *COMPILER LIBRARY *FCOPY	32211D	00.07 03.07	1831
*FCOPY	32211D 32212A 32213C	03.07	1831
COBOL	32213C 32214B	02.01	1814
SORT/MERGE	32214B	01.07	1814
*IMAGE	32215B	01.00	1831
*QUERY	3221.6A		
TRACE	3222A	03.03	1814
XA2100	32223A	01.03	1814
XL2100	32226A	02.00	1636
PROG CONTROLLER	30 36 1B	00.00	1621
30300B/30361B-BCS			
PROG CONTROLLER	30361B-1	00.02	1701
30 30 1B/30 36 1B-1-RTE			
RJE 2780/3780	30130E		
CALCOMP PLOTTER		00.01	
*DIAGNOSTICS	32230A		1831
DIAGNOSTIC INFORMATION NOON230A.	IS CONTAIN	ED IN TH	HE FILE

^{*}Products with asterisks are updated/changed on this Installation Tape and reference note files containing information about the modifications.

Note files (NOONYYYZ) contain the change information where:

YYY = last three digits of the product number. (e.g., MPE is HP32002; therefore, YYY=002)

Z = currently released version of product.

MPE HP32002B.00.01

DATE CODE 1831, NOONOC2B.HP32002.SUPPORT

I. MPE 32002B.00.00

A. MODULES MODIFIED B.00.01

	MODULE	 	. .				CHA	NGE	ΗI	STO	RY					
	NAME	NO	Α.	01.	. XX			В	.00	•xx						
	 INITIAL	 0	1 X	2	MR X	0 X	1 X	2	3	4	5	6	7	8	9	10
*	SYSDUMP SEGPROC	1 1	Χİ	ĺ	X	X	Χİ									į
*		3 4	į			i x	į									į
	LOAD UCOP	5 7	İ			X X	x x									į
	DEVREC PROGEN	8 9	X I	ı	 X	x į	x X									į į
	ININ MEMLOGP	10 11	X	Х		X X	.									İ
	LOG IOPTRD0	12 13		X		X X										
	IOPTPN0 IOPLOT0	14 15		X		X X										
	IOMDISCO IOFDISCO	16 17														
	IOTAPE0 IOLPRT0	18 19	X	X		X X										-
	IOCDRDO IOTERMO	20 22	X	Χļ		X X										
	IOREMO	24 25		X		X 										
	IOMDISC1 PFAIL	27 30		X		x 										1

MODULES MODIFIED B.00.01 (continued)

MODULE	 					CHA	ANGE HISTORY
NAME	NOI	Α.	01.	XX			B.00.XX
NAME	NO 31 32 40 50 55 55	X X X X X X X X X X		X X X X X X X X X X	X X X X X X X X X X	X X X X X X X X X X	
CICAT		i	i	i	Χİ		i

	SYSTEM	LAST CHANGE NUMBER
	B.00.00	0066
	B.00.01	0134

NOTE: Each change made to MPE is now identified by a unique change number in columns 64/72 (e.g. <<00120>>). This matrix provides the range of the change numbers used to build each version of MPE.

B. ENHANCEMENTS

- The REPORT command has been changed to allow the reporting of non-system volume set by the addition of VS=<vs name>. See Documentation Section.
- 2. ALTACCT and ALTGROUP commands have been changed to allow altering of account and group entries in non-system volume sets. See Documentation Section.
- 3. HP7925 disc can now be a private volume.
- 4. Added the ability to log communications with the system console. SYSDUMP initializes the capability via a new log type.
- 5. PROGEN. HELP may be accessed at system startup by setting bit zero of system switch register on.

C. CORRECTIVE SOFTWARE CHANGES

- 1. INITIAL. This fix does the following:
 - a. Corrected the method of returning space to alleviate the "DISC DRIVER DOES NOT EXIST" problem.
 - b. On coldloads from SDISC, keep Tzt core resident wherever possible for performance reasons.
 - Only allow removable subtypes in serial disc classes.

^{*}Segmenter modules have been moved to HP32050.

- d. Clean up the operator dialog for switching unit numbers during coldload from serial disc.
- e. Deleted "OKAY TO MOUNT NEXT VOLUME" from rewind and unload function for serial discs.
- f. Extend SYSDB size to %1000 words to allow room for softdump area.
- 2. SYSDUMP. The following changes have been made:
 - a. Expanded the facilities to detect and correct pseudo-cylinder overflows on the 7905 and 7906.
 - d. Removed all but the removable subtypes from the serial disc classes.
- 3. NURSERY. This change causes suppression of passwords (user/account/group) from the \$STDLIST device that issued the :STREAM command when an error is discovered on the :JOB line of a stream file. (SMR #4055).
- 4. JOBTABLE. Prior to this fix the following sequence of file equations would hang a session or job:

FILE A,B,C=D FILE F=*A,B,C FILE F=G

(SMR #4584).

- 5. MMCORER. An internal memory manager gueue is no longer destroyed if an IOFREEZE occurs while MAM is discarding processes.
- 6. MMCORER/MMDISKR. To resolve a data overrun problem, two uncallable procedures were changed to allow them to execute with interrupts enabled.
- 7. MMCORER. Memory Management Tables for extended memory sizes to "float" to allow for differing size of dump area beginning at 1400.
- 8. MMCORER/INITIAL. Changes allocation of SYSGLOB extension. %377 of SYSDB now contains SYSDB relative pointer to extension area.
- 9. SDISC. This change initializes XDS on open request when just allocated from label and fixes double sector address calculation in Declarehole.

- 10. COMM'INT. Use of UDC's will no longer cause System Failure 134.
- 11. COMM'INT. Prior to this fix, calls to Command Intrinsic resulted in clobbering of the user's stack (DB+%260).
- 12. DATASEG. More extensive bounds checking is performed in DMOVIN and DMOVOUT.
- 13. UCOP. Maxdata for CI processes has been increased from 4800 to 5312 to accomodate the needs of REMOTE IMAGE.
- 14. FILESYS. Error allowing file names to start with numeric character in FOPEN has been fixed. Also, fixed wrong position with rewind disposition on FCLOSE with labelled tapes. (SMR #4648).
- 15. FILESYS/COMM'INT. : RELEASE, :SECURE and :ALTSEC no longer yield a security violation if the creator does not have read access to the file.
- 16. FILESYS. Corrects previous change to give error on numeric formal designator.
- 17. FILESYS. The following changes have been made.
 - a. SETACB Internal documentation change.
 - b. FPREP/FGETINFO bounds check fixes.
 - c. FREAD/FCONVBLD/FNUBUF Length of multirecord short read at EOF or write past end of file space is no longer returned incorrectly.
 - d. FCREATE Extent size made type LOGICAL.
 - e. GETREC Code for illegally formatted V-record tape read.
 - f. FOPENDA Check for FCB open count overflow.
 - g. FCLOSE Disposition code six.

SMR #4846, #4838, #2048.

- 18. FILESYS/DIRC. The following problems have been fixed:
 - a. FOPEN didn't return 0 on errors.
 - b. Premature EOF on multi-extent files was reported when using execute-access (e.g. :SETCATALOG).

- c. FRENAME deleted file if user didn't have save access to groups (new and old).
- d. FRENAME failed to insure creator/user ID's matched.
- 19. LABSEG. Fixed file seg. number limitation from 255 to 9999 files for labelled tape. Fixed requirement for labelled tape so that less than six characters will be accepted.
- 20. LOADER1. A system failure would sometimes occur while aborting a program on Private Volume. This bug has been fixed.
- 21. ALLOCATE. This change corrects a problem in ALLO-CATE which fails to properly calculate LDTX offset in LDTDST and can cause suddendeath #9 in some cases. This problem has been observed on odd bank systems.
- 22. RINS. Bounds checking has been corrected in LOCK-GLORIN intrinsic. (SMR #5027).
- 23. MESSAGE. Prior to this change, some messages which exceeded CRT width would lose a character on continued lines.

24. SYSDUMP

- a. This change cleans up LDTX in initialization section to prevent serial discs mounted during sysdump from being trapped as "in use" after the load from tape. SMR# 5222.
- b. Allows 7925 in serial disc classes.
- c. Only allows R7905/7920/7925/R7906/7902 in serial disc classes. SMR# 5225.
- d. Call GENMSG to interpret the error number returned from STORE. SMR# 5269.
- 25. COMM'INT. Correction to REPORT command, where list file specifier could not be used together with UV parameter.
- 26. LOADER1. This change fixes a timing problem which could result in a SF126 when two processes were trying to load the same program file simultaneously.
- 27. LOAD. SIR handling corrected so that SIR is always held when referencing loader segment table. LOAD-PROC no longer leaves extraneous word on stack.

- 28. CATALOG. This change prevents "MISSING MSG" error in case of two DS errors.
- 29. NURSERY. Occasional System Failure 311 upon logon for user with higher MAXPRI than account will no longer occur. SMR #5435 and #5436.
- 30. FILESYS. Prior to this change, FOPEN of a new, fully-qualified file on a system domain group, then FRENAME (to logon PV group), then FCLOSE (permanent) when logged on to PV group resulted in SF 206 or 407, due to bad directory. This situation is now disallowed.

D. DOCUMENTATION CHANGES



1. COMMAND CHANGES

Nature of Changes

Addition of the ALT sub-parameter. Directs the altering of an account or group entry in the specified volume set. Useful only if it is necessary to alter account and group file space limits for entries that have already been spanned.

Addition of the VS parameter. Directs the reporting of accounting information from the specified volume set.

a. ALTACCT acctname

[; VS=volset: πALTSPAN→]

b. ALTGROUP groupname

[;VS=[volset[:πALTSPAN→]]]

c. REPORT

[; VS=volset]

E. KNOWN PROBLEMS

See HP 3000 Software Status Bulletin

II. SUPPORTED UTILITIES

A. UTILITIES MODIFIED

UTILITY	A.01.XX	B.00.XX							
DISKED2 DPAN2 FREE2 LISTDIR2 LISTEQ2 LISTLOG2 PATCH MEMLOGAN MEMTIMER SADUTIL SLPATCH SPOOK RECOVER2	1 2 MR X X X X X X X X	0							

B. ENHANCEMENTS

- 1. SPOOK. Addition of procedures to copy, append spoolfiles. These new features are not available across communication lines (DS/3000), and are incompatible with B.00.00.
- 2. LISTLOG2. Causes LISTLOG2 to list console logging as a log type.
- DPAN2. Expanded the formatted portion of a dump to facilitate ease of use.

C. CORRECTIVE SOFTWARE CHANGES

- LISTDIR2. Extent sizes exceeding 32767 were previously displayed as negative numbers. This is now fixed.
- 2. FREE2. This change allows system break after it has been disabled.
- 3. SPOOK. COPYALL will not correctly result in a spoolfile for \$STDLIST input. Previously it copied file to terminal.

SPL/3000 HP32100A.06.06

DATE CODE 1831, NOON100A.HP32100.SUPPORT

The SPL source will be resequenced and combined with the maintenance file using this maintenance file (from IT 1831). This will be done by using the control card \$EDIT SEQNUM=1000 when compiling the SPL compiler. The resulting new file will be the resequenced source, called A.07.00, and released on the next IT.

BASIC/3000 HP32101B.00.09

DATE CODE 1831, NOON101B.HP32101.SUPPORT

A. ENHANCEMENTS

PRINT USING and MAT PRINT USING to ASCII files is now permitted. The basic syntax is:

[MAT] PRINT# filenumber [,recordnumber]
[;]USING πlabel/stringexpr+ [;list]

[MAT] PRINT USING to ASCII files works in the save manner as [MAT] PRINT USING except that output is directed to the specified ASCII file. A record number may optionally be used for direct access. The list is a MAT PRINT USING list or a PRINT USING list as appropriate. END may be used at the end or instead of the list. The ";" before "USING" is optional. BASIC will accept ";" before "USING", but it will not be printed when the line is listed.

2. A MARGIN statement has been added to BASIC/3000. The syntax is:

MARGIN [#filenumber,] marginsize

MARGIN sets the effective line length for [MAT] PRINT and [MAT] PRINT# statements. If the file number is 0 or is not specified, then the margin for the PRINT statement is set. Otherwise, the margin is set for the appropriate ASCII file. The margin size may not be greater than the record size or less than 15. If a marginsize outside of these bounds is specified, a warning will be given and the margin will be set to 15 or to the record size as

appropriate. Both the file number and the margin size may be numeric constants, variables, or expressions.

Setting a margin has no affect on [MAT] PRINT USING or file [MAT] PRINT USING statements.

- 3. The line number limit has been increased to 15999. All commands which accept line numbers now accept line numbers up to 15999. In addition, program listings have been adjusted to print 5 digit line numbers.
- 4. The ITM function has been added to BASIC/3000. The syntax is:

ITM(filenumber)

The file number can be a numeric constant, variable or expression. Its value must be a valid local file number for a currently open BASIC formatted file. The result of the function is a real value showing the number of data items between the beginning of the currently accessed record and the position of the file pointer for the file (i.e. it does the same thing as ITM in 2000 BASIC).

5. The ASSIGN statement has been enhanced to allow for the new restriction codes RD and RL. RD and RL have the same effect as NR and NL respectively, except that the file is opened with read only access. All of the currently existing restriction codes have the same effect as before. This change allows other programs that ASSIGN with WR and WL to be started at a later time and still work.

B. CORRECTIVE SOFTWARE CHANGES

 The MOD operator produced inaccurate results whenever one of the operands had a very large value. This has been corrected. [SMR# 4811]

FORTRAN/3000 HP32102B.00.10

DATE CODE 1831, NOON102B.HP32102.SUPPORT

The FORTRAN source will be resequenced and combined with the Maintenance file using this Maintenance file (from IT 1831). This will be done by using the control card \$EDIT SEQNUM=1000 when compiling. The new file that results will be the resequenced source called B.01.00 and released on the next IT.

A. CORRECTIVE SOFTWARE CHANGES

SMR #3775 - The intrinsic INDEX was not working properly when called with two strings, such as INDEX('ABCD','-'). Incorrect code was produced. This has been fixed.

SMR #4741 - The compiler was incorrectly generating the USL file for entry points in subroutines when they fell on record boundries in the USL file. This has been fixed.

SMR #4607 - The code generated by the compiler to allocate memory and addresses for character arrays caused an INTEGER OVERFLOW error if the stack pointer was greater than or equal to 16384. The compiler was changed to generate a logical subtract in order to avoid the overflow error.

SMR #4957 - The use of an EQUIVALENCE statement to equivalence character variables resulted in an INTEGER OVERFLOW error at the time of program execution if the stack pointer was greater than 16384. The compiler was changed to emit a logical subtract instruction, thus avoiding the overflow.

SMR #4697 - The compiler generated incorrect code for statements of the form I=I+(-J) where J=1 or J=2, which resulted in the unary minus sign being ignored. This has been fixed.

SMR #4594 - The compiler generated incorrect code for comparisons which involved a type CHARACTER variable with dynamically specified length and a character constant. This has been fixed.

BASICOMP /3000 HP32101B.00.09

DATE CODE 1831, NOON103B.HP32103.SUPPORT

A. ENHANCEMENTS

1. PRINT USING and MAT PRINT USING to ASCII files is now permitted. The basic syntax is:

[MAT] PRINT# filenumber [,recordnumber]
[;]USING πlabel/stringexpr+ [;list]

[MAT] PRINT USING to ASCII files works in the save manner as [MAT] PRINT USING except that output is directed to the specified ASCII file. A record number may optionally be used for direct access. The list is a MAT PRINT USING list or a PRINT USING list as appropriate. END may be used at the end or instead of the list. The ";" before "USING" is optional. BASIC will accept ";" before "USING", but it will not be printed when the line is listed.

2. A MARGIN statement has been added to BASIC/3000. The syntax is:

MARGIN [#filenumber,] marginsize

MARGIN sets the effective line length for [MAT] PRINT and [MAT] PRINT# statements. If the file number is 0 or is not specified, then the margin for the PRINT statement is set. Otherwise, the margin is set for the appropriate ASCII file. The margin size may not be greater than the record size or less than 15. If a margin size outside of these bounds is specified, a warning will be given and the margin will be set to 15 or to the record size as appropriate. Both the file number and the margin size may be numeric constants, variables, or expressions.

Setting a margin has no affect on [MAT] PRINT USING or file [MAT] PRINT USING statements.

- 3. The line number limit has been increased to 15999. All commands which accept line numbers now accept line numbers up to 15999. In addition, program listings have been adjusted to print 5 digit line numbers.
- 4. The ITM function has been added to BASIC/3000. The syntax is:

ITM(filenumber)

The file number can be a numeric constant, variable, or expression. Its value must be a valid local file number for a currently open BASIC formatted file. The result of the function is a real value showing the number of data items between the beginning of the currently accessed record and the position of the file pointer for the file (i.e. it does the same thing as ITM in 2000 BASIC).

5. The ASSIGN statement has been enhanced to allow for the new restriction codes RD and RL. RD and RL have the same effect as NR and NL respectively, except that the file is opened with read only access. All of the currently existing restriction codes have the same effect as before. This change allows other programs that ASSIGN with WR and WL to be started at a later time and still work.

B. CORRECTIVE SOFTWARE CHANGES

- The BASIC compiler was previously able to list RUNONLY programs. It can no longer do so. [SMR# 4531]
- Exponentiation in a compiled BASIC program produced slightly inaccurate results when either the base or exponent was type LONG and the exponent was a whole number. This has been corrected.

RPG HP32104A.03.08

DATE CODE 1831, NO ON 104A. HP32104. SUPPORT

A. ENHANCEMENTS

1. The file system requires that if any of several processes desire to lock a file (in order to achieve data integrity), then each process must open the file with dynamic locking specified. If the LOCK continuation card is specified for a file, then RPG will open the file with dynamic locking specified and will call the FLOCK/FUNLOCK intrinsics before/after doing I/O on the file. This locking/unlocking is always done regardless of the file designation. In order to improve performance, RPG has been enhanced to allow a file to be opened with dynamic locking, but to NOT call FLOCK/FUNLOCK. This nolocking feature is specified by placing "NOLOCK" in columns 54-59 of the F spec continuation card. The RPG user is cautioned that if NOLOCK is used, there is no guarantee as

to the currency of that user's buffers. That is to say, the buffers may not reflect the current state of the file if there are concurrent processes updating the file with LOCK specified.

B. CORRECTIVE SOFTWARE CHANGES

- 1. SMR #4109 Error #760 referenced only IMAGE files; the message has been changed to reflect KSAM and RSAM.
- 2. SMR #4107 A 15 character name in the DSNAME continuation record could not be used because of an error; that is to say, the name had to be 14 characters or less.
- 3. SMR #3895 RPG did not detect a run-time file system error for an output file which had spacing and/or skipping specified and whose actual designator was a disc file.
- 4. SMR #4189 & SMR #4321 RPG was sorting the cross-reference for 'Field Names Used' on the first 2 characters only, instead of the full field name.
- 5. SMR #4467 RPG did not monitor the current line number correctly when total time output extended beyond the end of the form.
- 6. SMR #4149 RPG limited DSPLY output lines to a maximum of 48 characters and input lines to a maximum of 31 characters. RPG now sets DSPLY line length according to the configured line length of the device as stated on page 8-51 of the reference manual.

C. DOCUMENTATION CHANGES

- 1. The RPG reference manual references FIELD in compile time error #768, it should reference FIELD1.
- 2. The RPG reference manual indicates that error #760 references only IMAGE, it should reference KSAM and RSAM also.
- 3. The RPG reference manual indicates that position 62 on the Header record can contain 1,2,3,4,5; it should indicate that 0,2,3,4,5 are acceptable.
- 4. The following changes should be noted in the RPG manual, which will be updated on the next revision cycle, to reflect enhancement number one.

Page 4-29 (Table 4-2).

(Cols 54 thru 59 entry)

NOLOCK Opens this file so that other concurrent users of the file can specify LOCK; however, this option will not dynamically lock and unlock the file. (Does not apply to RSAM and IMAGE files).

(cols 60 thru 65 entry)

(Not Applicable)

WARNING

Use of the NOLOCK feature may invalidate the integrity of data read by the RPG program. See further discussion below.

Page 4-30 (replace last two paragraphs)

You may also use the Option Type Field to allow users either exclusive or shared access to a file during input/output operations.

Request exclusive access by entering LOCK in this field; this temporarily locks the file against other input/output requests each time you access it. You may wish to do this; for instance, when you are running a program concurrently with other programs that update the same file. This would prevent simultaneous update of the same records on that file; no other programs could access the file whenever your program was accessing a record on it.

Request shared access by entering NOLOCK in this field; this allows the file to be opened so that other concurrent users of the file can specify LOCK; however, this users access is performed without dynamically locking and unlocking the file. You may wish to do this; for instance, when you are running a program that will be performing READ-ONLY operations on the file concurrently with other programs that are performing UPDATE operations on the file. Use of this option will increase program performance by eliminating the software overhead associated with locking/unlocking.

NOTE

The NOLOCK feature is NOT restricted to input files. You should use it with the full knowledge that buffer currency for both input and update files, accessed by your

program, cannot be guaranteed. Thus, if you are concerned with buffer currency, you should NOT use this feature.

The LOCK/NOLOCK entry is not valid for RSAM and IMAGE files, but it can be used for KSAM and all other files. The continuation record on which LOCK/NOLOCK appears must immediately follow the file description specification for the file to be LOCKED/NOLOCKED.

When the LOCK option is specified for a file, input/output is conducted as follows:

- An input file is locked, read, and unlocked.
- An output file is locked, written to, and unlocked.
- An update file is locked, read, updated, and unlocked.

Note: If an update file has been locked and read but not updated (and thus not unlocked) by a program, RPG unlocks this file when the program again attempts to read it at the start of the next cycle. This allows other programs which are waiting for the file to be serviced.

D. MISCELLANEOUS

1. All holders of the RPG compiler and library source note, after installation of the next IT (IT 1844), the MOOM104A and MO1M104A files should be merged with the current source tapes. The source files should then be resequenced.

DS/3000 HP32190A.02.02

DATE CODE 1831, NO ON190A.HP32190.SUPPORT

A. ENHANCEMENTS.

- More performance improvements have been made. These changes will primarily improve RFA transmission of short records over HSI links. For instance, FCOPYing a standard 80-byte ASCII file from one system to another should be faster.
- 2. If the user requests a specific buffer size with the LINEBUF= parameter of the :DSLINE command, and the requested size cannot be allocated for any reason, a warning message is issued giving the actual buffer size allocated (also see corrective change #1).
- 3. A new entry point, "VERS", has been added to DSTEST. It prints the version number of each DS module. Since some DS modules are not automatically stored with a SYSDUMP, problems have arisen in the past because different versions of DS were being mixed or simply because the latest version was not being run. The version information should be checked when submitting bug reports. In order to run DSTEST.PUB.SYS, VERS, the user must have READ access to the DS program files in PUB.SYS.

B. CORRECTIVE SOFTWARE CHANGES

 READs and PRINTs of more than 255 characters are now possible, so DEL will now work properly in block/page mode over DS lines.

The rules determining the maximum READ or PRINT size are:

- Default is 256 characters.
- If the user specifies a LINEBUF = parameter in the :DSLINE command, the maximum is approximately that many words (actually exactly 2*buffer'size-10 characters).
- If the requested buffer size cannot be obtained because another user has the line open with a smaller buffer size, that size will determine the maximum READ or PRINT size.

A LINEBUF size of 2000 words is generally adequate for a full screen of data and non-printing characters. If a READ or PRINT is too large, an error (CCL) will be returned to the user program (previously, PRINTing or READing more than 255 characters simply wrote over the DS

- extra data segment and possibly into other users' memory, possibly causing miscellaneous errors or system failures).
- 2. EOF on \$STDIN is now handled correctly in all cases. The REMOTE command now correctly resets the proper EOF indicators before returning to a user program, so the program may continue to read from \$STDIN. The command :REMOTE :EOF: no longer locks out the DS pseudo terminal.
- 3. Various problems with break, ABORT and RESUME have been corrected.
- An attempt to do a POPEN to a slave session which is already in break mode will now return an error #225.
- 5. PTOP intrinsics now work correctly in split stack mode.
- 6. A System failure 913 no longer occurs when slave side PTOP programs are not terminated correctly.

C. KNOWN PROBLEMS

- After breaking a PTOP operation during slave access to \$STDIN or \$STDLIST, RESUME sometimes doesn't work.
- 2. A remote command issued from a batch job which results in an error in the remote session that would cause termination of a batch job does not terminate the local batch job.
- 3. A console =ABORTJOB of a DS master job or session which is in the process of transmitting continuation records may cause a system failure #10. Do a break and abort of the program from the user terminal instead. If that is not possible, abort the slave session first.
- 4. A REMOTE HELLO to a slave session which is in break mode, followed by a response of YES to the ABORT? question will result in strange behavior. The REMOTE HELLO command must be repeated.

MTS/3000 HP32193A.00.01

DATE CODE 1831, NOON193A.HP32193.SUPPORT

A. ENHANCEMENTS

MTS/3000 allows access to the HP 2645 Multipoint Terminals by way of device-independent File System.

B. CORRECTIVE SOFTWARE CHANGES

- 1. A check for mutual compatibility of MTS/3000 modules was added.
- 2. CCLOSE intrinsic is now called before the MPMON process terminates.
- 3. If CS error 207 or 223 occurs, the terminal is selected and two ASCII NULLs are sent to the terminal.
- 4. The line is not shut by MTS when POWERFAIL occurs and terminals operate in hardwired configuration. Active terminals will receive system message " I/O ERROR ON INPUT ".
- 5. IDLIST parameter is set to 0 when COPEN is called.
- 6. No message is output when CS error 206 is detected (RVI received).
- 7. Extra data segments serving as terminal read buffers are now reserved only when line is open.

C. DOCUMENTATION CHANGES

1. The message identifying MTS/3000 version was changed as follows:

-MULTIPOINT VERSION A.00.01

- 2. The following messages were added:
 - -LINE CAN'T BE OPEN (INCOMPATIBLE MTS VERSIONS)
 - -LINE CAN'T BE OPEN (UNABLE TO GET DATA SEG.)
 - -LINE WAS BEING SHUT BUT IS NOW REOPENED

D. KNOWN PROBLEMS

- The terminal user should always wait for a prompt (or a prompting message) before entering data. Otherwise some data may be unexpectedly lost.
- 2. The MPLINE...TRACE command parameters are not always passed to the CS intrinsics. This problem may occur as a result of the MPMON stack growing larger than it was when the pointer to the TRACE vector was computed. As a result, the MASK and WRAP parameters may not be executed as expected.

EDIT/3000 HP32201A.7.03

DATE CODE 1831, NO ON 201A. HP32201. SUPPORT

A. ENHANCEMENTS

1. A new feature has been added to the EDITOR that allows you to type MPE commands without having to BREAK. The form of the command is as follows:

```
/:SHOWJOB
/:BUILD ....
/:FILE ....
/:PURGE ....
```

The colon is required to indicate that it should pass the rest of the record to MPE without regard to semicolons. These commands may be in USE files. They cannot be in WHILE blocks. They can contain Z:: for substitution of parameters. Typing a BREAK during the execution of the command will cause a break in the EDITOR and when RESUME is typed, the command will resume. Any errors or warnings will be reported as follows:

```
***COMMAND ERROR m,n
```

The first number, (m), indicates the message number, and the second, (n), the parameter in error. (These are the same as returned by the COMMAND intrinsic.) UDC's are not currently recognized and will cause error #0, as will any invalid commands. The RUN command is also invalid and will cause error #12. See the MPE INTRINSICS manual, page 4-9 for a list of valid commands.

2. The restrictions on the short forms of TEXT and KEEP in regards to not being able to have additional commands on the same line are removed. Also the same restriction in the following command is removed:

T XYZ; L ALL

where XYZ is unnumbered.

- 3. The PROCEDURE command with no options, will call the last loaded user procedure, with the current line.
- 4. BEGIN-END pairs can be used outside of WHILE blocks, but will not iterate.
- 5. Echoing of commands during the processing of a WHILE command will no longer print the commands twice in a batch job. The form in a session will be the same as a job, with the nesting indicated and the "-" indicating FLAG is false.
- 6. The INSERT command saves the remainder of the line where the insert is being made. Prior to this release of EDIT/3000, if more lines were added than space allowed, the remainder was lost without any indication. Now, a warning message is printed, as well as the remainder.
- 7. If the TEXT file contains variable length records, (type "V"), "VARIABLE" will be set.
- 8. An entry point to the EDITOR is available that will automatically TEXT in a file when the first command is typed, and will KEEP it when EXIT is typed. To use:

:FILE EDTTEXT=FILENAME
:RUN EDITOR.PUB.SYS,BASICENTRY
/L ALL
/A
/EXIT

The FILE equation must be used even if FILENAME is EDTTEXT itself. When this special entry is used, the commands TEXT and KEEP are disallowed since they are done automatically to that specific file name.

B. CORRECTIVE SOFTWARE CHANGES

1. SMR's #1223, #1422, #2804, #4242, #4560, #4561 - all problems with the INSERT command have been fixed except for the position of the pointer after the insert. Also a warning message is issued if part of a line is lost when there is no more room to insert lines. The lost line is also printed out.

- 2. SMR #3264 EXPLAIN command updated. References to "text file" are replaced by "work file".
- SMR #3265 & (continuation) will no longer insert a blank.
- 4. SMR's #2274,#3274 the bounds violation in the MODIFY command has been fixed.
- 5. SMR #3357 ADD will no longer add past 999.998 with FORMAT=COBOL.
- 6. SMR #3421 if an error is made in opening the KEEP file to purge it, error *41* is reported instead of KEEPing the file and then getting file system error 100.
- 7. SMR #3814 control Y in BEGIN/END block with empty work file will now ignore the block.
- 8. SMR #4243 the HOLD file will no longer have its previous last line when INSERTing from the HOLD file.
- 9. SMR #4559 the short form of the TEXT command will no longer ask to CLEAR twice if the file is unnumbered.
- 10. SMR #4572 a FIND of a string of blanks positions pointer correctly.

C. DOCUMENTATION CHANGES

1. Add to paragraph 3-101:

If the TEXT file has variable length records, (type "V"), then VARIABLE will be set.

- Change paragraph 3-102 and 3-66 to remove limitations on multiple commands per line if the short forms of the TEXT and KEEP commands are used.
- 3. Add to paragraph 1-5 and 1-6 the formal file designators EDITIN and EDITOUT.
- 4. Add to table 1-1 the command ":".
- 5. Add new command ":". This will describe using system commands from within EDIT/3000.
- 6. Add to paragraph 4-33 the option of defaulting the pname.
- 7. Remove limitation in paragraph 4-11 limiting BEGIN-END pairs to WHILE blocks.

8. Add to section 4 comments about the entry point BASIC-ENTRY and description of HP32201'USERINIT.

KSAM/3000 HP32208A.02.01

DATE CODE 1831, NOON208A.HP32208.SUPPORT

A. ENHANCEMENTS

1. A new option has been added to the KSAM file system which allows random insertion of duplicate keys in the duplicate key chain. With this option, the time required to write a record with duplicate keys to a KSAM file will be the same as that without duplicate keys. But the chronological order of keys in the duplicate key chain is no longer maintained with this option. When a record is retrieved, the record pointed by the first key in the duplicate key chain will be returned as before.

The option can be specified in the KEY specification of the BUILD command:

KEY=keytype, keylocation, keysize[, [keyblocking],

[RDUPPLICATE]].....
RDUP

or

set the bit lastword(8:1) to 1 where lastword is the 4th word of the individual key definition (4 words for each key definition) and the bit thirdword(1:1) (the D bit) as before in ksamparam of FOPEN.

When VERIFY is used, under the DUPLICATE column the character "R" indicates the option has been specified.

2. In KSAMUTIL:

- a) E can be used as EXIT
- b) B can be used as BUILD
- c) V can be used as VERIFY
- d) H can be used as HELP
- e) S can be used as SAVE
- f) R can be used as RENAME
- g) carriage return is used to response none instead of 5

B. CORRECTIVE SOFTWARE CHANGES

- KSAM DS interface routine returns negative instead of positive length for FREADBYKEY.
- 2. FGETKEYINFO does not return the most recent highest & lowest primary key locations.
- 3. FCONTROL(..,2,...) updates the highest & lowest primary key locations.
- 4. FWRITE does not position the current record pointer to next key location if the write causes a key block split.
- 5. For duplicate key FPOINT returns CCG instead of CCL if the key value is found in key file but the right key is not found. The right key is the key which points to the specified record.
- 6. FREMOVE or FUPDATE returns EOF instead of Error 175 if the key value is found but the right key is not found.
- 7. FREADBYKEY returns CCG instead CCL if the key value is not found in the key file.
- 8. When relation operation is equal, FFINDBYKEY returns CCG instead of CCL if the key (full key or generic key) is not found in the key file.
- 9. FUPDATE deletes the old record if the updated record contains duplicate key value but duplication is not allowed for that key sequence.
- 10. KSAMUTIL does not display the correct FREE KEYHD which is the relative record number of the first key block of the free key block chain.
- 11. FOPEN counter is one greater then FCLOSE count in KSAMUTIL.
- 13. In a stream job if KSAMUTIL fails then the rest of the job is not flushed.

C. KNOWN problems

- Running a KSAM file will reset EOF pointer to zero.
- 2. MPE file system does not post data file's EOF properly.
- 3. BKREAD will fail if the parameters specified are less than the maximum.

4. The lockword on the data file is not put on the key file.

D. MANUAL UPDATES

- Page 4-34 ksamcontrol parameter word offset 65 " Free key chain head record number" is replaced by not used. Same table word offset 96 double word contain the free key block chain head.
- Page A-4 error code 191 returned from FREMOVE or FUPDATE which indicates that the key in key file does not match with the key field in the record, i.e., the key is invalid.

COMPILER LIBRARY/3000 HP32211D.00.07

DATE CODE 1831, NOON211D.HP32211.SUPPORT

A. CORRECTIVE SOFTWARE CHANGES

Internal changes have been made to compiler library due to changes in the MPE operating system.

FCOPY/3000 HP32212A.3.07

DATE CODE 1831, NO ON212A.HP32212.SUPPORT

A. ENHANCEMENTS

- 1. Reading from cartridges will no longer cause the screen to move up for each line read. Cartridges not written by FCOPY should be read by the :PTAPE command.
- 2. Serial disc will be treated exactly like magnetic tape.

B. CORRECTIVE SOFTWARE CHANGES

 When copying to printer, default will be postspacing with auto-eject.

- 2. Variable length KSAM files will be created correctly. Before, the new data file was treated as fixed.
- 3. SUBSET for strings will create NEW file the same length as the original file.
- 4. The relative SKIPEOF options work the way the manual states, i.e., SKIPEOF=+2 will skip 2 EOFs instead of just one.
- 5. When copying from \$STDIN in a session to a file with CCTL, a carriage return will no longer cause error 109, bad carriage control.
- The error display for cartridges will now return the correct status.

IMAGE/3000 HP32215B.01.00

DATE CODE 1831, NOON215B.HP32215.SUPPORT

A. ENHANCEMENTS

- 1. IMAGE has been modified internally to use a new buffering technique that gives improved performance when used in a multi-terminal environment. This change causes a single, larger Data Base Control Block to be created for each open data base rather than for each user.
- 2. The DBLOCK intrinsic has been extended to permit locking at the data set and data entry level. The intrinsic will correctly honor all existing calls to lock the whole data base.
- 3. DBUTIL has been extended with new commands to permit the DB creator to examine the state of a running data base. Also provided is a means of altering the specifications that control the number of buffers IMAGE uses.
- 4. DBLOAD, DBUNLOAD, DBSTORE and DBRESTOR now operate with the new MPE Serial Disc capability.
- 5. DBLOAD now uses a new buffer management strategy that enables it to run two or more times faster than the previous version of IMAGE. However, if a system crash interrupts DBLOAD, the data base will be unusable, and the load must be restarted.

B. DOCUMENTATION CHANGES

All the above features are described in Update No 1 to the IMAGE/3000 manual 32215-90003. The update package is dated SEPT 78.

C. MISCELLANEOUS

This version of IMAGE replaces release 32215B.00.00. It will operate under MPE III only. Systems running versions of MPE older than MPE III should continue to use the latest release of IMAGE version A.



QUERY/3000 HP32216A.03.05

DATE CODE 1831, NO 0N216A.HP32216.SUPPORT

A. MISCELLANEOUS

The purpose for this change is to comply with the new distribution formats. There have been no changes since the 1709 version.

N00N230A

RELEASE ISSUES OF HP 32230A SERIES II DIAGNOSTICS.

** DATE CODE 1831 **

Magnetic tapes associated with HP32230A:

Source 32230-1X001 CPU Coldload 30000-1X016 NON-CPU C/L 30000-1X017

Manuals associated with HP 32230A:

32230-60001 32230-60002

```
*** CDA ***
                        30000-1x016 1831
    SECTION
                           PD420A
                                      01.00
              1
    SECTION
              2
                           PD420A1
                                      01.00
    SECTION
              3
                           PD420A2
                                      01.01
    SECTION
              4
                          PD420A3
                                      01.02 **
    SECTION
              5
                          PD420A4
                                      01.00
                                      01.00
    SECTION
              6
                          PD420A5
    SECTION
                          PD420A6
                                      01.00
                          PD420A7
                                      01.00
    SECTION
              8
    SECTION
              9
                          PD420A8
                                      01.00
    SECTION 10
                           PD420A9
                                     01.00
    SECTION 11
                           PD420A10
                                      01.00
    SECTION 12
                          PD420A11
                                      01.00
    SECTION 13
                          PD420A12
                                      01.01
    SECTION 14
                           PD420A13
                                      01.00
  *** STAND-ALONE *** 30000-1X017 1831
                                                 % FILE NO.
SLEUTH
                          PD411A
                                      01.04 **
                                                 (01)
SDUPII
                          PD417A
                                      01.03
CART DISC-7905A
                          PD419A
                                      01.04
                                                 (02)
MEMORY PATTERN
                          PD421A
                                      01.00
                                                 (03)
MULTIPLEXOR CHAN
                          PD422A
                                      01.02 **
                                                 (04)
DISC FILE-2888A
                          PD423A
                                      01.00
                                                 (05)
CART DISC-7900A
                          PD424A
                                      01.00
                                                 (06)
SYSTEM CLOCK
                          PD425A
                                      01.00
                                                 (07)
TERMINAL DATA
                          PD427A
                                      01.00
                                                 (10)
FIXED HEAD DISC
                          PD428A
                                      01.00
                                                 (11)
SELECTOR CHAN
                          PD429A
                                      01.01
                                                 (12)
FAULT CORRECTING MEM.
                          PD430A
                                      01.01
                                                 (13)
EXTENDED INSTRUC SET
                                      01.00
                          PD431A
                                                 (14)
HSI DIAG.
                          PD432A
                                      01.00
                                                 (15)
MAGNETIC TAPE
                          PD433A
                                      01.00
                                                 (16)
SSLC INTERFACE
                          PD434A
                                      01.02
                                                 (17)
ASLC INTERFACE
                          PD434B
                                      01.02
                                                 (20)
UI DIAG
                                      01.01
                                                 (21)
                          PD435A
TERMINAL CONTROL
                          PD438A
                                      01.00
                                                 (22)
CALCOMP PLOTTER
                          PD439A
                                      01.01
                                                 (23)
  *** ONLINE ***
CARD READER
                          PD465A
                                      01.00
LINE PRINTER
                          PD466A
                                      01.00
2617J LINE PRINTER
                          pd466j
                                     01.00
2640 TERMINAL
                          PD469A
                                     01.00
TERM-2635A
                          PD474A
                                      00.00
TERM-2762A/B
                          PD475A
                                      01.00
TERM-2645K
                          pd476a
                                     00.00
DISPLAY TERMINAL 2644
                          PD477A
                                     01.00
TERM-2615A
                          PD478A
                                     01.00
CARD-READ/PUNCH
                          PD479A
                                     01.00
OPTICAL MARK READER
                          PD480A
                                     00.00
```

UTILITY FILES

SLEUTH BATCH FILES

```
THESE FILES MAY ONLY BE USED IN CONJUNCTION
  WITH THE SLEUTH PROGRAM. REFER TO THE SLEUTH *
  MANUAL FOR INFORMATION ON HOW THEY MAY BE
  LOADED.
FILE NAME
             FUNCTION
SLEUTHO1
SLEUTH02
SLEUTH03
SLEUTH04
SLEUTH 05
SLEUTH06
SLEUTH07 **
             DISC VERIFIER-7905,7906,7920,&7925
SLEUTH08
```

STAND-ALONE DIAGNOSTIC TAPE CREATORS

```
* THESE FILES ARE STREAMABLE JOB FILES WHICH
* WILL CREATE CONFIGURED CPU DIAGNOSTIC TAPES
 AND NON-CPU DIAGNOSTIC TAPE.
FILE NAME
                FUNCTION
CPU064
                CPU TAPE CONFIGURED FOR 64K OF MEMORY
CPU096
                CPU TAPE CONFIGURED FOR 96K OF MEMORY
CPU128S2
                CPU TAPE CONFIGURED FOR 128K OF MEMORY
                CPU TAPE CONFIGURED FOR 128K OF MEMORY
CPU128S3
                CPU TAPE CONFIGURED FOR 160K OF MEMORY
CPU160
CPU192
                CPU TAPE CONFIGURED FOR 192K OF MEMORY
                CPU TAPE CONFIGURED FOR 224K OF MEMORY
CPU224
CPU256S2~
                CPU TAPE CONFIGURED FOR 256K OF MEMORY
CPU256S3
                CPU TAPE CONFIGURED FOR 256K OF MEMORY
                CPU TAPE CONFIGURED FOR 384K OF MEMORY
CPU384S3
                CPU TAPE CONFIGURED FOR 512K OF MEMORY
CPU512S3
CPU640S3
                CPU TAPE CONFIGURED FOR 640K OF MEMORY
                CPU TAPE CONFIGURED FOR 768K OF MEMORY
CPU768S3
CPU8 96S 3
                CPU TAPE CONFIGURED FOR 896K OF MEMORY
CPUlks3
                CPU TAPE CONFIGURED FOR 1024K OF MEMORY
                NONCPU TAPE (%23 FILES SEE ABOVE FOR
DIAGIOTP -
                           NEW FILE REFERENCE TABLE)
```

^{**} IMPLIES FIXED THIS TIME

SPECIAL NOTE:

EIGHT(8) FILES HAVE BEEN ADDED TO THE UTILITY FILES FOR CREATING THE STAND-ALONE CPU DIAGNOSTIC TAPES TO SUPPORT THE SERIES III COMPUTER SYSTEMS.

THESE FILES ARE STREAMABLE JOB FILES WHICH WILL CREATE CONFIGURED DIAGNOSTIC TAPES OF THE DATE CODES SPECIFIED ABOVE.

FIX LEVEL .04 SLEUTH

D411A.01.04

TWO BUGS WERE FIXED IN THE SLEUTH PROGRAM.

- 1) THE "GOTO" STATEMENT NOW WORKS PROPERLY AFTER AN EDIT OPERATION.
- 2) A CHECK FOR THE MAXIMUM DB SIZE IS MADE AND SIZES GREATER THAN 32767 ARE NOT ALLOWED.
- 3) THE "MAKT" AND "BA [N]" COMMANDS NOW STORE AND RESTORE SLEUTH PROGRAMS PROPERLY.

FIX ---- SLEUTH07

THIS SLEUTH PROGRAM HAS BEEN FIXED TO PROPERLY HANDLE THE FOR-MAT OPERATION FOR THE DISCS.

FIX LEVEL .02 CPU DIAG---SECTION 4

D420A3.01.02

THIS FIX CORRECTS A PROBLEM IN THE "BANKSIO" PROCEDURE WHICH WOULD CAUSE ERRORS IN THE DIAGNOSTIC OPERATION WHEN EXECUTING THE DIAGNOSTIC WITH MORE THAN 2 MEMORY BANKS AND USING THE SEL. CHANNEL MAINTENANCE CARD TO TEST THE SIO OPERATION.

A SWITCH REGISTER BIT WAS DEFINED TO SPECIFY THAT SOME OPTIONAL FIRMWARE (SUCH AS APL) HAS BEEN INSTALLED IN THE SYSTEM AND THOSE TESTS FOR UNIMPLEMENTED INSTRUCTIONS SHOULD BE BY-PASSED. SWITCH REGISTER BIT 2 = OPTIONAL FIRMWARE INSTALLED

FIX LEVEL .02 MULTIPLEXOR CHANNEL

D422A.01.02

THIS FIX LEVEL CORRECTED THE PLACEMENT OF THE VARIABLE "HB ANK" IN THE DB AREA SO AS NOT TO CAUSE ERRORS IN PRECONFIGURING THIS DIAGNOSTIC.

DOCUMENTATION

The tables at the end of this section list currently available customer manuals for HP 3000 Computer Systems products. This list supersedes the lists in previous issues of the COMMUNICATOR 3000.

Manuals and updates can be ordered through your local HP Sales and Service office. The address and telephone number of the office nearest you is listed in the back of all customer manuals. Prices are subject to change without notice.

Customers in the U.S. may also order manuals directly by mail. Simply list the name and part number of the manual(s) you need on the Parts and Supplies Order Form found in the back of this publication.

Update packages are free of charge. If you require an update package, complete the Update Order Form in the back of this issue.

TERMS

A few words about documentation terms and procedures:

NEW

A new manual refers to the first printing of the first edition of the manual. When first printed, a manual is assigned a part number that is retained for the life of the manual.

UPDATE

An update is a supplement to an existing manual which contains new or changed information. Updates generally are issued at the same time IT's are. However, THERE IS NO DIRECT CORRELATION BETWEEN SOFTWARE FIXES AND MANUAL UPDATES. Software enhancements that require documentation changes will be accompanied by manual updates, but software fixes and manual corrections may be made independently.

Updates are retroactively inclusive, that is, whenever successive updates are issued, the later update contains the previous one. This means that one need obtain only the latest update to have all the information added or changed since the last printing of the manual.

Update packages have no part numbers, they are numbered sequentially from the time the last edition was issued.

Updates are supplied upon request at no charge. When a manual is ordered, both the current edition of the manual and the current update, if one exists, are delivered.

NEW EDITION When major changes must be made to a manual, issuing an update package may be inappropriate or impractical. When this is the case, a new edition is printed. A new edition obsoletes all previous versions of the manual and its updates. A list of the dates of all previous editions and updates is kept on the Printing History page of every manual. date on the title page and back cover is the printing date of the new edition. The manual part number remains the same.

When further updates are required, they are made to the new edition.

> omputer Museum

REPRINTING

When our stocks of a manual fall below a certain level, we reprint it. The printing date of the edition remains the same on the title page and back cover, and the date of the reprinting is added to the back cover and Printing History page.

REPRINTING

INCORPORATED Often there are updates outstanding to the manual when we reprint it. Any existing updates to the manual are incorporated into the reprinting at this THERE IS NO CHANGE TO THE CONTENT OF THE CURtime. RENT VERSION OF THE MANUAL. An incorporated manual has precisely the same content as the current edition plus the latest update.

> The printing date of the edition remains the same on the title page and back cover, and the date of the incorporated reprinting is added to the back cover and Printing History page.

The existing update that was incorporated for reprinting is kept in stock for six months to supply those users of the current edition who have not yet requested the update.

Updates made following the printing of an incorporated manual continue to be numbered sequentially from the point of the latest edition. Such updates only contain corrections to the current version of the manual, that is, to the incorporated manual (the manual consisting of current edition plus the updates outstanding at the time of incorporation). Note that ALL CURRENT DOCUMENTS ARE BEING UPDATED, WHETHER IT IS AN UPDATED EDITION, OR AN INCORPORATED MANUAL.

COMMUNICATOR BACK ISSUES

If you want to order past issues of the COMMUNICATOR, please note that supplies are now limited and only the following issues are available:

Issues # 13, 14, 15 and 16.

Order information can be found on the COMMUNICATOR order form in the rear matter.

NEW MANUALS

MTS/3000 REFERENCE MANUAL Part number 32193-90002

This manual is written for users of the new HP data communications subsystem called MTS/3000. MTS/3000 provides access to HP multipoint terminals through MPE. With MTS/3000, users issue MPE commands and file system intrinsic calls to communicate with numerous terminals which are physically connected into a data communications network in a multipoint environment.

Sections in the manual explain:

- Multipoint terminal software operation
- Multipoint terminal hardware operation
- How to use MTS/3000 during an MPE session
- Programming for a multipoint environment
- Opening and closing a multipoint communications line
- Modem requirements
- MPE configuration for multipoint terminals and for MTS/3000
- Subsystem verification.

MTS/3000 SITE PREPARATION AND INSTALLATION MANUAL Part number 32193-90001

This manual defines a customer's responsibilities when selecting, planning, and preparing a site for MTS/3000 installation. It also defines responsibilities of the HP customer engineer and the customer for multipoint hardware installation.

The manual provides the following:

- Pre-installation information
- Instructions for receiving, unpacking, and handling the MTS equipment
- Cable fabrication guidelines
- Instructions for strapping and installing data communications boards in the HP 3000 and in the multipoint terminals
- Multipoint terminal self-test procedures
- Data communications self-test procedures.

HP 30037A ASYNCHRONOUS REPEATER INSTALLATION AND SERVICE MANUAL Part number 30037-90003

This manual contains installation and servicing information for the HP 30037A Asynchronous Repeater. The Asynchronous Repeater is a stand-alone device which converts standard EIA RS232C communication signals to levels which are compatible with the HP family of terminals that operate in asynchronous multipoint communications mode. The Repeater can also be used to connect multiple terminals in a daisy chain, to extend the distance between terminals, and to extend the distance between the computer and the terminals.

In addition to a complete product description, the manual also provides all of the information required to install and service the device.

NEW EDITIONS

MPE-C SOFTWARE POCKET GUIDE Part number 03000-90126

A second edition of the MPE-C Software Pocket Guide is now available. It documents the following enhancements and corrects errors in the prior edition:

- Initial now supports termtype 15, the HP 2635A printing terminal.
- During a :STORE or :RESTORE, you now have the capability of specifying the maximum number of files.
- The disc file label checks for valid record types.
- The Editor now has tab control; that is, you are able to set tabs.

SYSTEM UTILITIES MANUAL Part number 32000-90008

This new edition of the System Utilities manual documents corrections to the previous edition as well as changes to the following utility programs:

- SAVIOUR
- SAEDIT
- RECOVER
- SDUP

With SAVIOUR, SAEDIT and RECOVER, you now are able to communicate with the HP 2607, 2610, 2613, 2614, 2617, and 2618 line printers; while SDUP now provides methods for creating stand-alone diagnostics.

UPDATES

IMAGE REFERENCE MANUAL Part number 32215-90003

Update number 1 to the IMAGE Reference Manual documents a new version of the IMAGE Data Base Management System (version 32215B.01.00). This version operates only on MPE III. It provides the following features and enhancements:

- Locking at the data set and data entry level The new levels of locking are in addition to the locking of the entire data base available in previous versions. The new locking capability means that when access to the data base is shared, the data base can be locked at any of three levels: the whole data base, entire data sets, or data entries. Mixed levels of locking allow one user to lock a data set while another is locking an entry in another data set. Locking is used to protect the logical integrity of shared data during transactions that affect the data base. Locking does not prevent reading of the locked entry, data set, or data base.
- New DBUTIL commands Two new commands allow the data base administrator to alter dynamically the number of IMAGE buffers, and to examine a running data base. The SET command is used to specify buffer counts for various numbers of concurrent users. The SHOW command lists such information as the number of processes currently using the data base, the status of data base locking, and the current buffer specifications.

- Serial disc capability Utilities that in previous versions operate only with magnetic tape have been extended to operate with the new MPE III serial disc capability. This means that a data base can be stored or unloaded to a serial disc volume or set of volumes and subsequently restored or loaded from the serial disc(s) using the same utilities used for magnetic tape.
- Performance enhancements A new control block scheme, incorporating a global pool of buffers for the entire data base, rather than private buffers for each user, gives improved performance in a multi-terminal environment. A new buffer management strategy allows DBLOAD in many cases to operate at least twice as fast as in previous versions.

INDEX/3000 REFERENCE MANUAL Part number 30000-90005

This manual has been updated to document the XUTIL "PURGE" command. The PURGE command can be used to remove an index file, both data and key files, from the system by referencing the key file.

EDIT/3000 Reference Manual Part number 03000-90012

This update documents removal of restrictions on the short form of the KEEP command, corrects minor errors, and explains the new ":" command. This command allows the user to enter some MPE commands from within EDIT/3000. An entry point to EDIT/3000, which will automatically text in a file when the first command is typed and will keep it when EXIT is entered, is also documented. In addition, to satisfy a number of needs for customizing EDIT/3000 in specific applications, three "stubs" for user written procedures are available:

- A string may be specified as the first command to be executed when an Editor process is begun,
- Editor command records may be scanned (to screen the syntax of the commands, for example),
- Lines input using the ADD command may be accepted or rejected.

BASIC/3000 INTERPRETER REFERENCE MANUAL Part number 30000-90026

This update contains information about the PRINT #USING and MAT PRINT # USING statements, which allow output to be directed to a specified ASCII file. The MARGIN statement, which sets the length of the print line, is also explained, as well as the added restriction codes RD and RL for the ASSIGN statement, the new ITM function, and the increase in the line number limit to 15999. Minor errors are corrected.

DS/3000 Reference Manual Part number 32190-90001

This update reflects the new MPE III operating system and the DS/3000 enhancements included in Software Version 32190A.02.01.

The MPE III changes to the manual include new Welcome and Signoff messages as they appear in the examples of initiating and closing a session. Appendix B, Error Codes and Messages, has been entirely replaced (all but the title) by a new Appendix B that shows all of the MPE III error messages that pertain to DS/3000. The messages have been grouped into two general categories. The first group contains all messages pertaining to DSLINE syntax problems. The second group contains the messages that report a functional problem. The messages are listed in numerical sequence within each category for easy reference. The configuration dialogue in Appendix A has also been updated and, at the same time, it has been streamlined through the removal of material extraneous to DS/3000.

The software enhancement changes to the manual include information on the activation and deactivation of the Data Compression feature (sometimes referred to as Record Packing). There are also writeups on the use of two new interface routines that provide COBOL and BASIC users access to the program-to-program communications capability. These writeups, provided as Appendix H, DS/3000 BASIC Interface, are complete with examples.

CATALOG OF CUSTOMER PUBLICATIONS FOR HP 3000 COMPUTER SYSTEMS

SEPTEMBER 1978

XX	xx	XX	XXXXX	XXX	XX	xx	XXX	ΚX	х	XXX
XX	ХX		XX	X X	XXX	~ ~	XX	XX	ХX	XX
XX		XX XX	(X)	xx x	ХX	XX	XX	XX	ХX	
XX		XX X	X X	x x	ХX	XX	XX	ХX	ХX	
XX		XXXXXXX	(X X)	xxx x	XXXXX	XX	XX	XX	XX	XXXXX
XX	ХX	XX XXXXXX	XX XX	XX X	XX	XX	ХX	XX	ХX	ХX
	XX	XX	XX XX	x x	ХX	xxxxxx	XXX	ζX	Х	XXX
		00000000								
		00000 00								
		0000								
		000 00								000000
		0000								
		00								
00 00	000	0 000000	000	000 00	∞∞ o	00000	00 000	00 00	00 C	000 0
		0 000000								
000000	00000	00000000	0000000	0000000	0000000	0000000	0000000	000000	00000	000000
							4			
/XXX	X√	XXX	XXXX	(XXX	XXX	√XX/	/XX	₹XX√	. /	XXXX√
/XX	√XX	XX XX	_ / X	K √ X	X XX	XX	/XX	XX√	/XX	√XX
XX		/X/ √X ₁	(X)	(/X	/ √ X√	XX	ХX	XX	XX	
XX		XX XX	(X)	XX XX	XX	XX	XX	XX	XX	· · · · · · · · · · · · · · · · · · ·
XX		/XXXXXXX	(√ X)	(/XX	XXXXX√	XX	XX	XX	XX	√XXXX
ΛXΧ	/XX	XX	XX XX	XX	XX	XX /	x 4xx	XX/	√xx	/ XX
√XXX	X/	XXX /X/ √X ₁ XX XX /XXXXXXX XX X /XX X	(X√ /X)	(4 \xx	XX√	/XXXXXX	X √XX	(XX/	4	XXXX/
		00000000								
0000		00000 00								
		0000								000
		000 00								
0 000	00000	0000	0000	0000 0	000 00	0 00000	0000	000	0 00	000000
D 000	00000	00 000000	0000	0000	00	0 00000	0.000	000	0 00	0
00 00	000	0 000000	000	000 00	0000 0	00000	00 00	00 00	00 C	000 0
0000		0 000000								
000000	xxx	000000000	0000000	0000000	0000000	00000000	000000	000000	00000	000000
XX		хx	XXX	xx x	xx	xx xx	XXX	ΚX	Х	xxx
	ХX					XX	ХX			ХX
ХX		XX X	(X	XX XX	XX	XX			ХX	
X X X X		XX X	XX XX	XX XXX	ХX	ХX	XX	XX	ХX	
							XX	XX		XXXXX
	XX				XX		ХX		ХX	ХX
Y Y	XXX	XX	XX X	(XX	XX	XXXXXXX	X X	ΧX	X	VVV

SYSTEM MANUALS

4		+				+
į	Manual Title	Part Number	Price	 Printed	Up- dated	 Incorp
<	General Information Manual	30000-90008 	5.25	6/78 	 	
	MPE Commands Reference Manual	 30000-90009 	13.50	4/78 	 	
4	MPE Intrinsics Refer- ence Manual	30000-90010	20.00	4/78 	 -	
4	MPE Segmenter Reference Manual	30000-90011	3.50	 2/77 	 -	
<	MPE Debug/Stack Dump Reference Manual	 30000-90012 	4.50	9/76 	 6/77 	
	Console Operator's Guide	30000-90013	13.50	4/78		
	System Manager/System Supervisor Manual	30000-90014 	12.75	4/78	 	
	Error Messages and Re-	30000-90015	14.00	6/76	 5/78 	8/77 8/77
4	System Reference Manual	30000-90020	8.25	6/76	 12/77	8/77 8/77
4	Machine Instruction Set	30000-90022	5.50	6/76	! 	
.	MPE System Utilities E Reference Manual	30000-90044	5.00	3/77	 5/78 	
; 	Index to MPE Reference Documents	30000-90045	5.50	12/77	 	
	Software Pocket Guide	30000-90049	5.25	4/78	 	
	Instruction Decoding Pocket Guide	30000-90057	1.00	9/77	 	
	Using Files	30000-90102	4.50	4/78		
	Using the HP 3000: An Introduction to Inter- active Programming	03000-90121	6.50	6/78		

LANGUAGE MANUALS

Up- d dated - 8/78	
ĺ	
	<u> </u>
6/76	9/77
2/77	 12/77
1/77	9/77
4/78	5/77
 8/78 	 12/77
]
5/78	11/77
	2/77

When a date is entered in the "Incorp" column, it means that all updates prior to the date have been incorporated into subsequent printings of the manual. An "incorporated" manual has precisely the same content as the "unincorporated" manual plus the prior update.

Dates in the "Printed" column change only when the manual is revised so extensively that it is re-issued as a new edition. Unless a new edition is issued, it is not necessary to obtain a new manual to have the latest information on the software. Updates are comprehensive in bringing each edition up-to-date.

ADDITIONAL MANUALS

+	<u></u>	+	+	+	+
 Manual Title	 Part Number 	 Price	 Printed +	Up- dated 	 Incorp
EDIT Reference Manual	03000-90012	6.00	8/75	4/78	10/77
Trace Reference Manual	03000-90015	4.50	6/76	 	
	 03000-90064	 4.50	 2/78	 6/78	
Cross Assembler for 2100 Computers Reference Manual	 03000-90047	11.50	 5/76 	 	
HP 3000 Cross Loader for HP 2100 Computers	 03000-90107 	 7.25 	10/74	 	 1/77
Guidebook to Data Com E munications	 5955-1715 	3.00 	 1/77 	 	! ! ! !
Scientific Library Ref- erence Manual	 30000-90027 	 4.25 	 6/76 	 2/77 	 9/77
Compiler Library Ref- erence Manual	 30000-90028 	 8.50 	11/76	 	! !
QUERY Reference Manual	30000-90042	7.50	6/76	4/78	
2780/3780 Emulator Ref- erence Manual	 30000-90047 	7.50	 6/77 	 	
Data Entry Library Mnl	30000-90050	7.00	5/78		
HP 3000 CX to HP 3000 Series II Program Conversion Guide	 30000-90046 	3.50	 6/76 	 	
Programmable Controller Reference Manual	 30000-90066 	 5.75 	 6/76 	 10/76 	
Real-Time Programmable Controller Reference	 30000-90067 	 7.50 	 6/76 	 	 !
KSAM Reference Manual	30000-90079	1 10.00	1/77	4/78	6/77
	 30000-90082	 6.00	2/77	1 10/77	
	 30000-90086	 6.00	9/77		
Communications Pocket	 30000-90105 	 14.00 	 12/77 	 	

ADDITIONAL MANUALS (Cont'd)

+	<u> </u>		-	+	
 Manual Title	Part Number	Price	Printed	Up- dated	Incorp
HP 30032B Asynchronous Terminal Controller Ins. & Service Manual	30032-90004	20.00	1/74 		8/76
HP 30032B Terminal Data Interface Stand-alone Diagnostic Mnl (D427A)		3.00	2/76	 	
HP 30037A Asynchronous Repeater, Installation & Service Manual	30037-90003 	4.75	 5/78 	 	
HP 30055A Synchronous Single-line Controller Ins and Service Manual		6.25	 5/76 	 7/78 	
HP 30055A Synchronous Single-line Controller Stand-alone Diagnostic Manual (D434)		1.55	 7/78 	 	
HP 2894A Card Reader Punch Operating Manual	30119-90009	11.50	10/76	! 	
 Line Printer Operating and Programming Manual	 30209-90008 	6.75	 6/76 	 	
 Hardwired Serial Inter- face, Installation and Service Manual		6.00	 3/77 	 	
Hardwired Serial Inter- face Stand-alone Diag- nostic Mnl (D432)		2.50	3/77 	 4/77 	
IBM System/3 to HP 3000 Conversion Guide	32104-90004	5.75	 12/75 	 	
DS/3000 Reference Manual	32190-90001	11.00	3/77	 5/78 !	
DS/3000 Modem Link Site Preparation and Ins- tallation Manual	32190-90003	3.50	 10/77 	 	
DS/3000 Hardwired Link Site Preparation and Installation Manual	 32190-90004 	3.00	 10/77 	 	

HP 3000 COMPUTER SYSTEMS USING MPE III
ADDITIONAL MANUALS (Cont'd)

	+				+
 Manual Title	 Part Number	Price	Printed	Up- dated	In cor p
DS/3000 to DS/1000 Reference Manual	32190-90005 	7.25	1/78 	 	
 MRJE/3000 Reference Manual	 32192-90001 	8.75	 1/78 	 	;
 MTS/3000 Site Prepara- tion and Installation Manual	32193-90001 	7.00	 5/78 	 	
MTS/3000 Reference Mnl	32193-90002	6.50	 5/78	 	! !
 SORT Reference Manual	32214-90001	3.50	8/76	 	
 IMAGE Data Base Manage- ment Reference Manual	 32215-90003 	9.50	 4/78 	 	
 Student Information System Reference Manual	 32900-90001 	13.00	 9/74 	 8/76 	! -
 Student Information System Technical Mnl	 32900-90005 	32.00	 3/75 	 	
 Student Assignment Sys- tem Reference Manual	 32901-90001 	15.50	 7/75 	 8/76 	
 Student Assignment Sys- tem Technical Manual	 32901-90005 	9.75	 7/75 	 	
 College Information System Reference Manual	 32902-90003 	13.00	 1/78 	 	
 College Information System Technical Mnl 	 32902-90005 	 10.50 	 2/78 	 	
	+	+	+	+	+

SYSTEM MANUALS

			1		
Manual Title	 Part Number	Price	Printed	Up- dated	Incorp
MPE Intrinsics Refer- ence Manual	30000-90087 	20.00	4/77	4/78	
 MPE Commands Reference	 30000-90088	20.00	4/77	 4/78	
 System Manager/System Supervisor Manual	30 000 – 9 0 08 9 	12.50	4/77	 4/78 	
 Console Operator's Guide	30000-90090	11.00	 4/77	 4/78	!
 General Information Mnl	30000-90091	9.25	1 4/77		
MPE/3000 Operating Sys- tem, System Utilities	 32000-90008 	2.05	 10/75 	 	
 Systems Reference Manual HP 3000 Computer	 03000-90019 	24.00	 9/73 	 3/77 	 -
 Software Pocket Guide	03000-90126	2.70	 7/78	! 	
 Using Files 	30000-90102	4.50	 7/77 	! 	
Using the HP 3000: An Introduction to Inter- active Programming	 03000-90121 	8.25	 6/78 	 	
	+	+	+	+	+

When a date is entered in the "Incorp" column, it means that all updates prior to the date have been incorporated into subsequent printings of the manual. An "incorporated" manual has precisely the same content as the "unincorporated" manual plus the prior update.

Dates in the "Printed" column change only when the manual is revised so extensively that it is re-issued as a new edition. Unless a new edition is issued, it is not necessary to obtain a new manual to have the latest information on the software. Updates are comprehensive in bringing each edition up-to-date.

LANGUAGE MANUALS

+	+	+- 	+	+ +	
 Manual Title	 Part Number	 Price	 Printed	Up- dated	Incorp
BASIC Interpreter Refer-	03000-90008	9.75	7/75 	 	
 BASIC/3000 Pocket Guide	03000-90050	1.25	 9/74	 	!
 BASIC Compiler Reference	 32103-90001	3.00	 11/74	 6/76 	 9/77
BASIC for Beginners	03000-90025	6.00	1 11/72	 	
COBOL Reference Manual	 32213-90001	12.00	I 7/75 	I 5/78	 11/77
Using COBOL: A Guide for the COBOL Programmer	32213-90003 	6.50	3/78 	 	
FORTRAN Reference Manual	32102-90001	10.00	3/76	 	
 FORTRAN Pocket Guide	32102-90002	1.50	 9/77	 	! !
RPG Compiler Reference and Application Manual	32104-90001 	22.00	 2/77 	 	 12/77
 RPG Listing Analyzer	32104-90003	.50	 2/77	 	
 System Programming Lan-	 30000-90024 	10.00	 9/76 	 2/77 	 12/77
 System Programming Lan- guage Textbook	 30000-90025 	7.50	 6/76 	 1/77 	 9/77
 SPL Pocket Guide 	 32100-90001 	2.00	 11/76 	 	

When a date is entered in the "Incorp" column, it means that all updates prior to the date have been incorporated into subsequent printings of the manual. An "incorporated" manual has precisely the same content as the "unincorporated" manual plus the prior update.

Dates in the "Printed" column change only when the manual is revised so extensively that it is re-issued as a new edition. Unless a new edition is issued, it is not necessary to obtain a new manual to have the latest information on the software. Updates are comprehensive in bringing each edition up-to-date.

ADDITIONAL MANUALS

+	+	+	+	+	+
 Manual Title	 Part Number	 Price	 Printed	Up- dated 	 Incorp
Compiler Library Refer- ence Manual	03000-90009	11.50	2/76	 	
	 03000-90010 	5.75	 7/75 	 	
	 03000-90047	11.50	 5/76 		
 EDIT Reference Manual	03000-90012	6.00	 8/75	 4/78 	 10/77
 Trace Reference Manual	 03000-90015	4.50	 6/76	 	
FCOPY Reference Manual	 03000-90064	4.50	 2/78	 6/78	
HP 3000 Cross Loader for HP 2100 Computers	 03000-90107 	7.25	 10/74 	 6/76 	 1/77
IBM System/3 to HP 3000 Conversion Guide	 32104-90004 	5.75	 12/75 	1 	
IMAGE Data Base Manage- ment Reference Manual	 30000-90041 	7.00	 12/76 	 5/78 	
QUERY Reference Manual	 30000-90042	7.50	 6/76	 4/78 	
Index/3000 Reference Mnl	30000-90095	10.50	6/77	 4/78 	
	 30000-90096	5.25	 4/77	 	
Site Planning Workbook	 30000-90100	6.00	 4/77	\ 	
Programmable Controller Reference Manual	 30300-90002 	12.50	 4/76 	 1/77 	
 2780/3780 Emulator Sub- system Reference Mnl	 30130-90001 	9.00	 12/74 	 2/76 	
 Data Entry Library Mnl	 30000-90050	7.00	 4/78	 !	
 Real-Time Programmable Controller Reference	 30301-90002 	7.75	 2/75 	 7/76 	
HP 2894A Card Reader Punch Operating Manual	 30119-90009 	 11.50 	 10/76 	 	
	 32214-90001	3.50	 8/76 		

ADDITIONAL MANUALS (Cont'd)

1	L	L	L	L	L
 Manual Title	Part Number	Price	 Printed	Up- dated	Incorp
Student Information System Reference Manual	32900-90001	13.00	9/74	8/76 8/76	
 Student Information System Technical Mnl	 32900-90005 	32.00	 3/75 	 	
 Student Assignment Sys- tem Reference Manual	 32901-90001 	15.50	 7/75 	 8/76 	
 Student Assignment Sys- tem Technical Manual	 32901-90005 	 9.75 	 7/75 	 	
	 32902-90003 	13.00	 1/78 	 	
 College Information System Technical Mnl	 32902-90005 	 10.50 	 2/78 	 	
 IBM 1130/1800 to HP 3000 FORTRAN Conversion Gd	 36995-90013 	 4.70 	 2/75 	 5/75 	
+	+	 	+	+	+

When a date is entered in the "Incorp" column, it means that all updates prior to the date have been incorporated into subsequent printings of the manual. An "incorporated" manual has precisely the same content as the "unincorporated" manual plus the prior update.

Dates in the "Printed" column change only when the manual is revised so extensively that it is re-issued as a new edition. Unless a new edition is issued, it is not necessary to obtain a new manual to have the latest information on the software. Updates are comprehensive in bringing each edition up-to-date.

BAUD LINE

MOVING COLUMNS OF DATA WITH THE EDITOR

Ginny Smith General Systems Division

For some applications, data is arranged in a series of columns, such as in this example:

NAME	UNITS	DATE	
Smith	100	9/12	
Lewis	5	10/4	
Croley	39	3/8	(
Totterdale	46	3/8	,
Stamps	19	7/28	



Arranging the columns into a different order can be a tedious editing job, especially if the file contains a large number of records.

The EDITOR subsystem provides a method for manipulating columns of data in long files. Assume, for example, that it became necessary to output the above file with the leftmost column of data moved to the rightmost position, and with the other two columns shifted to the left; that is:

UNITS DATE NAME

The following EDITOR commands will accomplish this:

/set right=20
/holdg all
HOLD FILE LENGTH IS 7 RECORDS
/set right=65
/changeq 7/22 to "" in all
/set left=37
/replaceq 1/7,holdq,now
/set left=1
/l all

1	UNITS	DATE	NAME
2			
3	100	9/12	Smith
4	5	10/4	Lewis
5	39	3/8	Croley
6	46	1/26	Totterdale
7	19	7/28	Stamps

Through the use of the SET, HOLD, and REPLACE commands (make certain you use the QUIET option when editing long files), one can manipulate columnar data files with ease.

PROGRAMMABLE CONTROLLER PRODUCTS

Richard Scott General Systems Division

As a result of substantial advances in technology and the development of other more functional products, General Systems Division is no longer selling the Programmable Controller products listed below and will begin their 5-year support life on August 1, 1978.

- HP 30300A and HP 30300B Programmable Controller Subsystem with BCS.
- HP 30301A and HP 30301B Programmable Controller with RTE-C.
- HP 30361A and HP 30361B Kits Programmable Controller Interface.
- HP 30403A Kit RTE-C/3000 Software.
- HP 30404A Kit BCS/3000 Software.
- HP 32223A HP 3000 Cross Assembler Software for HP 2100 Computers.
- HP 32226A HP 3000 Cross Loader Software for HP 2100 Computers.

These products are used to interface an HP 2100 processor with your HP 3000 computer system.

Recently, both the HP 2100 processor and the original HP 3000 system were superseded by faster and more capable products. The new HP 2100-type processors, the HP 1000 M Series, E Series and F Series processors, have been incorporated into new disc and memory-based systems along with new operating system software.

Advances in technology have also enabled Hewlett-Packard to develop two inter-system communication capabilities, DS/3000 and DS/1000. These new communication products permit the redistribution of data processing between the HP 3000 and HP 1000 systems for greater overall system optimization.

These new products are also easier to use than the Programmable Controller products and offer increased functionality. For instance, any terminal on the new HP 1000 system can be transparently utilized as a terminal on a directly connected HP 3000 Series II or III for program development purposes. Likewise, programs and terminals on the new HP 3000 systems can schedule and control various instruments interfaced to an attached HP 1000.

Hewlett-Packard will, of course, continue its normal customer support of the Programmable Controller products for at least five years until August 1, 1983.

If you would like more information on our new distributed processing products or if you have additional questions about the Programmable Controller products, feel free to contact your HP Sales Representative.

AN HP MNEMONICS PRIMER

Pete Sinclair General Systems Division

The first thing that I discovered upon starting my job at GSD (General Systems Division) was that I had to learn a new language . . . ECM (Engineering Computer Mnemonics). Everyone here spoke in initials. Everything from ESR to TDI was thrown around in conversations as if these were common terms to everyone (CTTE). Well, I pretended to understand all of the initials. This strategy worked until someone came up to me and asked me what some initials meant. My ECM literal ignorance could be hidden no longer.

To assist all of us who suffer from temporary or permanent ECM ignorance, I have compiled this handy guide of commonly used ECM's. The initials are alphabetically organized, each set followed by its literal definition, description, and part number if applicable. I hope this guide will prove to be an invaluable asset to cherish and keep on your desk at all times.

Since this guide is but a first effort it is far from complete. In order to assist me in compiling a second edition of this guide, I would appreciate it if you could keep track of any engineering slang terms (EST=ECM) which are not listed in this quide. I am also open to general comments and suggestions relating to this guide and others which you think should exist.

```
103's BELL MODEM, 300 BPS, FULL DUPLEX
```

113's BELL MODEM (FANCY 103), 300 BPS, FULL DUPLEX

202's BELL MODEM, 1200/1800 BPS (DEPENDS ON LINE CON-DITIONING), HALF DUPLEX

ALGORITHMIC LANGUAGE ALGOL

AMD AUTOMATIC MEASUREMENT DIVISION (NOW PART OF DATA SYSTEMS)

ΑR ASYNCHRONOUS REPEATER (EXTENDS TERMINAL DRIVING CAPA-BILITY - #30037A)

AMERICAN STANDARD CODE FOR INFORMATION EXCHANGE ASCI I

ASYNCHRONOUS TERMINAL CONTROLLER (TERMINAL MULTIPLEXER-ATC INCLUDES 1 MUX PANEL, 1 TDI, AND 1 TO 2 TCIs - #30032A)

BAY AREA ELECTRONIC DATA PROCESSING (INTERNAL HP COM-BAEDP PUTER CENTER)

BAUD BYTES PER SECOND

BCDBINARY CODED DECIMAL

BCS BINARY CONTROL SYSTEM FOR HP 2000

BOTBEGINNING OF TAPE BPS BITS PER SECOND

BTUBRITISH THERMAL UNIT

CCE CONDITION CODE EQUAL

CCG CONDITION CODE GREATER THAN CCL CONDITION CODE LESS THAN

CE CUSTOMER ENGINEER

CURRENT INSTRUCTION REGISTER CIR

COLLEGE INFORMATION SYSTEMS (SOFTWARE PACKAGE) CIS

COBOL COMMON BUSINESS ORIENTED LANGUAGE

CPC CORPORATE PARTS CENTER CPU CENTRAL PROCESSING UNIT CS COMMUNICATION SYSTEM

CSD COMPUTER SERVICE DIVISION

CTLCENTRAL DATA BUS

CTS CLEAR TO SEND (MODEM SIGNAL)

CWF COURSE WRITING FACILITY (COLLEGE SOFTWARE PACKAGE)

D/C DATA COMMUNICATIONS

DBMS DATA BASE MANAGEMENT SYSTEMS

DCD DATA CARRIER DETECT (SIGNAL FROM MODEM)

DCIF DISC CONTROLLER INTERFACE (#30229) \mathtt{DEL} DATA ENTRY LIBRARY (SOFTWARE PACKAGE)

DMD DISC MEMORY DIVISION DRT DEVICE REFERENCE TABLE

```
DISTRIBUTED SYSTEMS (LINKS BETWEEN 3000's)
DS
       DATA SYSTEMS DIVISION
DSD
       DATA SET READY (MODEM SIGNAL)
DSR
       DATA TERMINALS DIVISION
DTD
       DATA TERMINAL READY (TERMINAL SIGNAL)
DTR
       DIGITAL TEST SET (TEST FIXTURE)
DTS70
EBCDIC EXTENDED BINARY CODED DECIMAL INTERCHANGE CODE
ECM
       ERROR CORRECTION MEMORY
       ELECTRONIC DATA CONTROL (INTERNAL INVENTORY CONTROL
EDC
       COMPUTER)
       ELECTRONIC INDUSTRIES ASSOCIATION
EIA
       EXTENDED INSTRUCTION SET FOR HP 3000 (ROMS IN UPPER ROM
EIS
       BOARD - #30011A FOR PRE-SERIES II AND #30012A FOR
       SERIES II AND LATER)
       END OF BLOCK (USED IN DATA COMMUNICATIONS)
EOB
       END OF FILE (USED WITH DISCS, MAG TAPES, AND TERMI-
EOF
       NALS)
       END OF TEXT, TRANSMISSION, OR TAPE
EOT
       EXTERNAL REFERENCE SPECIFICATION
ERS
ESR
       EASTERN SALES REGION
       FAULT CORRECTING ARRAY (CORRECTS MEMORY ERRORS -
FCA
       #30009)
FCO
       FIELD CHANGE ORDER
       FIXED HEAD DISC (2660)
FHD
       FAULT LOGGING INTERFACE (INTERFACES PROCESSOR AND
FLI
       MEMORY FAULT CONTROL LOGIC)
FOR-
       FORMULA TRANSLATOR
 TRAN
FSI
       FIELD SERVICE INVENTORY
       GENERAL INFORMATION MANUAL
GIM
       GENERAL SYSTEMS DIVISION
GSD
       TRAINING COURSE NUMBERS
GSDXX
HPIB
       HP INTERFACE BUS
HSI
       HARDWIRED SERIAL INTERFACE (#30360A)
HSUI
       HIGH SPEED UNIVERSAL INTERFACE (#30059)
I/C
       INTERCONNECT
I/F
       INTERFACE
       INPUT/OUTPUT
I/O
ΙC
       INTEGRATED CIRCUIT OR INTERCONNECT PROCESS
I CF
       INTEGRATED COMPUTER FAMILY
ICON
       INTERCONTINENTAL SALES AND SERVICE
       INTERRUPT CONTROL STACK
ICS
       INSTRUCTIONAL DIALOGUE FACILITY (HP 2000 SOFTWARE PACK)
IDF
IMF
       INSTRUCTIONAL MANAGEMENT FACILITY (HP 2000 SOFTWARE PACK)
       INPUT/OUTPUT PROCESSOR
IOP
ISS
       INFORMATION STORAGE SYSTEMS (MANUFACTURED 2883 THROUGH
       2888 DISC DRIVES - DIVISION OF SPERRY UNIVAC)
IΤ
       INSTALLATION TAPE
       KEYED SEQUENTIAL ACCESS METHOD (DATA BASE MANIPULATION
KSAM
       ROUTINE)
_{\rm LP}
       LINE PRINTER OR LAB PROTOTYPE
       LINE POWER UP (POWER SUPPLY OUTPUT INDICATOR)
LPU
MB
       MEGABYTE
       MEMORY CONTROL AND LOGGING BOARD (#30007)
MCL
```

MODULE CONTROL UNIT BOARD (#30003-60007)


MCU

```
MC ^2
       HP 3000II MEMORY DIAGNOSTIC
MC<sup>3</sup>
      MULTI-CHANNEL COMMUNICATIONS CONTROLLER
       MANUFACTURING APPLICATIONS SOFTWARE PACKAGE
MFG
MHD
       MOVING HEAD DISC
MMT
      MASTER MAINTENANCE TAPE (FOR HP 3000 SOFTWARE)
MODEM MODULATOR/DEMODULATOR
MOP
       MEMORY OP CODE
MPE
       MULTIPROGRAMMING EXECUTIVE (HP 3000 OPERATING SYSTEM)
       MULTIPROGRAMMING EXECUTIVE (PRE-SERIES II)
MPEC
MPEII MULTIPROGRAMMING EXECUTIVE (1976 RELEASE)
MPEIII MULTIPROGRAMMING EXECUTIVE (1978 RELEASE)
       MAINTENANCE PANEL INTERFACE BOARD (#30354)
MPI
MRJE
       MULTI-LEAVING REMOTE JOB ENTRY (ALLOWS MULTIPLE
       I/O RJE)
MSR
      MIDWEST SALES REGION
       MIDWEST SALES REGION EAST
MS RE
MS RW
      MIDWEST SALES REGION WEST
MT
      MAGNETIC TAPE
MTBF
      MEAN TIME BETWEEN FAILURES
      MULTIPOINT TERMINAL SOFTWARE
MTS
      MEAN TIME TO REPAIR
MTTR
      MULTIPLEXER (MUX CHANNEL INTERFACES ALL PERIPHERALS
MUX
       BUT TERMINALS AND HIGH SPEED DISCS WHILE MUX PANEL
       INTERFACES TERMINALS)
       NEW PRODUCT TOUR (IN-FIELD TRAINING)
NPT
OBS
       OBSOLETE
OIMS
       OBSOLESCENCE IN MANUFACTURING SPECS
OIP
       OBSOLESCENCE IN PROGRESS
OSS
       OPERATING SYSTEM SPECIALIST
PC
       PRINTED CIRCUIT OR PROGRAMMABLE CONTROLLER
PCA
       PRINTED CIRCUIT ASSEMBLY
PCE
      PARTS CENTER EUROPE
PCM
      POWER CONTROL MODULE (HP 3000 POWER DISTRIBUTION UNIT)
PCU
      POWER CONTROL UNIT (ISS DISK POWER DISTRIBUTION UNIT)
PICS
      PHONE-IN CONSULTATION SERVICE (FOR CUSTOMER QUESTIONS)
PON
      POWER-ON SIGNAL
PP
      PRODUCTION PROTOTYPE
PROF
       PRODUCTION FAILURE REPORTING SYSTEM
PROM
      PROGRAMMABLE READ-ONLY MEMORY
      PRODUCT SUPPORT PACKAGE (CE HARDWARE PACK)
PSP
PSU
      POWER SUPPLY UP SIGNAL
       LOGICAL TOP OF STACK
RA
      RANDOM ACCESS MEMORY
RAM
RB
      TOS - 1
RC
       TOS - 2
RD
       TOS - 3
       RADIO FREQUENCY INTERFERENCE
RF I
RΙ
      RING INDICATOR (MODEM SIGNAL)
RJ E
       REMOTE JOB ENTRY
ROM
      READ ONLY MEMORY
       REPORT PROGRAM GENERATOR (SOFTWARE)
RPG
RS232C MODEM LINE LOGIC LEVEL STANDARDS
      REAL TIME EXECUTIVE (HP 2000 OPERATING SYSTEM)
RTE
RTEC
      REAL TIME EXECUTIVE (HP 2000 CORE-BASED SYSTEM)
```

REQUEST TO SEND (MODEM SIGNAL)

RTS

S/W	SOFTWARE
SAS	STUDENT ASSIGNMENT SYSTEM (EDUCATION SOFTWARE PACKAGE)
SCC	
SCCP	
SCD	SANTA CLARA DIVISION
SCR	SELECTOR CHANNEL REGISTER BOARD (#30030)
SDE	SOURCE DATA ENTRY
	SYSTEMS ENGINEER
SF	
SF#XXX	SYSTEM FAILURE NUMBER (HP 3000 MPE)
SIO	
SIS	
	PACKAGE)
SMA	SEMICONDUCTOR MEMORY ARRAY
SPL	SYSTEM PROGRAMMING LANGUAGE (FOR HP 3000 SYSTEM)
SSB	SOFTWARE STATUS BULLETIN
SSF	SKIP SPECIAL FIELD BOARD (#30003)
SSLC	SYNCHRONOUS SINGLE LINE CONTROLLER BOARD (#30055A)
SSR	SOUTHERN SALES REGION
SSS	SOFTWARE SUBSCRIPTION SERVICE
STX	START OF TEXT (BISYNCHRONOUS COMMUNICATIONS)
TBO	TO BE OBSOLETED
TCI	TERMINAL CONTROLLER INTERFACE BOARD (#30062)
TDI	TERMINAL DATA INTERFACE BOARD (#30032)
TOS	TOP OF STACK
TSB .	TIME-SHARED BASIC
TSP	TELECOMMUNICATIONS SUPPORT PACKAGE
	USER-DEFINED COMMANDS
\mathtt{UL}	UNDERWRITERS LAB
VDE	EUROPEAN UNDERWRITERS LAB EQUIVALENT



Please photocopy this order form if you do not want to cut the page off. You will automatically receive a new order form with your order.



CONTRIBUTED SOFTWARE Direct Mail Order Form

NOTE: No direct mail order can be shipped outside the United States.

Name				Title					
Street									
City				State		Zip	Code _		
Country _			_			_			
Item No.	Part No.	Qt	у.	Description		List P			nded
*Tax is verif	fied by cor	mouter accor	ding to you	or ZIP CODE. If no sales tax is	Sub	-total		_	
added, you	ır state exe		ber must b	e provided: #		ır State & es Taxes*	Local		
Domestic Cu	ustomers:	form with	your check	or money order (payable to Hewlett- U.S. Company Purchase Order to:	Han	dling Cha	rge	1	50

HEWLETT-PACKARD COMPANY


Contributed Software P.O. Box 61809 Sunnyvale, CA 94088

International Customers: Order through your local Hewlett-Packard Sales office. No direct mail order can be shipped

outside the United States.

All prices domestic U.S.A. only. Prices are subject to change without notice.

TOTAL



HEWLETT-PACKARD COMPUTER SYSTEMS COMMUNICATOR ORDER FORM

riease riiiit.						
Name		Date				
Company						
Street						
City	Sta	ite			Zip Code	
Country						
☐ HP Employee	Account Number	Loc	ation Co	de		
DIRECT SUBS	CRIPTION			List	Extended	Total
Part No.	Description		Qty	Price	Dollars	Dollars
5951-6111	COMMUNICATOR 1000 (if quantity is greater than 1 discount is 40%)			\$48.00		
	TOTAL DOLLARS for 5951-6111					
5951-6112	COMMUNICATOR 2000 (if quantity is greater than 1 discount is 40%)			25.00		
	TOTAL DOLLARS for 5951-6112					
5951-6113	COMMUNICATOR 3000 (if quantity is greater than 1 discount is 40%)			48.00		
	TOTAL DOLLARS for 5951-6113					
BACK ISSUE C	RDER FORM (cash only in U.S. dollars) ability)	Issue		List	Extended	Total
Part No.	Description	No.	Qty	Price	Dollars	Dollars
5951-6111	COMMUNICATOR 1000			\$10.00		
				10.00		
				_ 10.00		
	TOTAL DOLLARS					
5951-6112	COMMUNICATOR 2000			\$ 5.00		
	TOTAL BOLLABO			5.00		
5054 0440	TOTAL DOLLARS			***		-
5951-6113	COMMUNICATOR 3000					
				10.00 10.00		
	TOTAL DOLLARS			10.00		
TOTAL ORDER	R DOLLAR AMOUNT					
TOTAL ONDE	T DOLLAR AMOUNT					
SERVICE CON	TRACT CUSTOMERS	FOR HP (JSE ONL	.Υ		
2000, or 3000 a	one copy of either COMMUNICATOR 1000, s part of your contract. Indicate additional d have your local office forward. Billing will	CONTRA	CT KEY			
•	ormal contract invoices.				ional copies	
Number of addi	tional copies				ional copies ional copies	
		Ancres				

HEWLETT-PACKARD COMMUNICATOR SUBSCRIPTION AND ORDER INFORMATION

The Computer Systems COMMUNICATORS are systems support publications available from Hewlett-Packard on an annual subscription.

The following instructions are for customers who do not have Software Service Contracts.

- 1. Complete name and address portion of order form.
- 2. For new direct subscriptions (see sample below):
 - a. Indicate which COMMUNICATOR publication(s) you wish to receive.
 - b. Enter number of copies per issue under Qty column.
 - c. Extend dollars (quantity x list price) in Extended Dollars column.
 - d. Enter discount dollars on line under Extended Dollars. (If quantity is greater than 1 you are entitled to a 40% discount.*)
 - e. Enter Total Dollars (subtract discount dollars from Extended List Price dollars).

Evtanded

Total

SAMPLE

☒ DIRECT SUBSCRIPTION

			List	Extended	TOTAL
Part No.	Description	Qty	Price	Dollars	Dollars
5951-6111	COMMUNICATOR 1000	3	\$48.00	\$144.00	
	(if quantity is greater than 1 discount is 40%)			57.60	
	TOTAL DOLLARS for 5951-6111				\$ 86.40

- 3. To order back issues (see sample below):
 - a. Indicate which publication you are ordering.
 - b. Indicate which issue number you want (check availability in latest COMMUNICATOR).
 - c. Enter number of copies per issue.
 - d. Extend dollars for each issue.
 - e. Enter total dollars for back issues ordered.

All orders for back issues of the COMMUNICATORS are cash only orders (U.S. dollars only) and are subject to availability.

SAMPLE

■ BACK ISSUE ORDER FORM (cash only in U.S. dollars)

(subject to ava	ailability)	Issue		List	Extended	Total
Part No.	Description	No.	Qty	Price	Dollars	Dollars
5951-6111	COMMUNICATOR 1000	<u> </u>	/	\$10.00	\$10.00	
			2	10.00	20.00	
				10.00		
	TOTAL DOLLARS					#30.00

4. Domestic Customers: Mail the order form with your U.S. Company Purchase Order or check (payable to Hewlett-Packard Co.) to:

> HEWLETT-PACKARD COMPANY Computer Systems COMMUNICATOR P.O. Box 61809 Sunnyvale, CA 94088

U.S.A.

5. International Customers: Order by part number through your local Hewlett-Packard Sales Office.

^{*}To qualify for discount all copies of publications must be mailed to same name and address and ordered at the same time.

Do not order updates separately. Existing updates are automatically included in shipments. Only the current edition of a manual may be ordered.

CHIP TO



CORPORATE PARTS CENTER


Direct Mail Parts and Supplies Order Form


NAME					 CUSTOME							
COMP	ANY				REFEREN	EFERENCE #						
STRE	ET				TAXABLE	·?						
CITY_				STATE	_ZIP CODE							
Item No.	Check Digit	Part No.	Qty.	Description		List Price Each	Extended Total					
Specia	Instruction	ns										
					Sub-t	otal						
added	, your state	exemption nun	nber must be provid	ODE. If no sales tax is led: #		State & Local Taxes*						
Check or Money Order, made payable to Hewlett-Packard Company, must accompany order.			Hand	Handling Charge 1								
			this form with p	numant to:	тоти	TOTAL						


HEWLETT-PACKARD COMPANY

Mail Order Department P.O. Drawer #20 Mountain View, CA 94043 Phone: (415) 968-9200

Most orders are shipped within 24 hours of receipt. Shipments to California, Oregon and Washington will be made via UPS. Other shipments will be sent Air Parcel Post, with the exception that shipments over 25 pounds will be made via truck. No Direct Mail Order can be shipped outside the U.S.







Although every effort is made to insure the accuracy of the data presented in the **Communicator**, Hewlett-Packard cannot assume liability for the information contained herein.

Prices quoted apply only in U.S.A. If outside the U.S., contact your local sales and service office for prices in your country.